

# Report Title

Subtitle

Anders Andersen, Alfred Alfredsen, Anne Annesen

Department, Group, October 12, 2018

Project type



UNIVERSITY COLLEGE  
OF NORTHERN DENMARK

Copyright © University College of Northern Denmark UCN 2018

Here you can write something about which tools and software you have used for typesetting the document, running simulations and creating figures. If you do not know what to write, either leave this page blank or have a look at the colophon in some of your books.



**Department**  
University College of Northern Denmark UCN  
www.ucn.dk

**Title:**  
Project Title

**Abstract:**

Abstract.

**Theme:**  
Semester Theme

**Project Period:**  
Fall Semester 2018

**Project Group:**  
XXX

**Participant(s):**  
Author 1  
Author 2  
Author 3

**Supervisor(s):**  
Supervisor 1  
Supervisor 2

**Copies:** 1

**Page Numbers:** 15

**Date of Completion:**  
October 12, 2018

*The content of this report is freely available, but publication (with reference) may only be pursued due to agreement with the author.*



# Contents

<b>Forord</b>	<b>vii</b>
<b>1 Examples</b>	<b>1</b>
1.1 How Does Sections, Subsections, and Subsections Look? . . . . .	1
1.1.1 This is a Subsection . . . . .	1
1.2 An Example of an Example . . . . .	1
1.3 Bullets . . . . .	2
1.4 Tabular . . . . .	2
1.5 Pictures . . . . .	3
1.6 Listings . . . . .	3
<b>2 Chapter 2 name</b>	<b>5</b>
<b>3 Conclusion</b>	<b>7</b>
<b>Bibliography</b>	<b>9</b>
<b>A The first item of the Appendix</b>	<b>11</b>



# Forord

Her er forordet. Du skal underskrive i slutningen af forordet.

University College of Northern Denmark UCN, October 12, 2018

---

Forfatter 1  
<username1@ucn.dk>

---

Forfatter 2  
<username2@ucn.dk>

---

Forfatter 3  
<username3@ucn.dk>





# Chapter 1

## Examples

Here is the introduction. The next chapter is chapter 2.  
a new paragraph

### 1.1 How Does Sections, Subsections, and Subsections Look?

Well, like this

#### 1.1.1 This is a Subsection

and this

##### This is a Subsubsection

and this.

**A Paragraph** You can also use paragraph titles which look like this.

**A Subparagraph** Moreover, you can also use subparagraph titles which look like this. They have a small indentation as opposed to the paragraph titles.

I think that a summary of this exciting chapter should be added.

Is it possible to add a subsubparagraph?

### 1.2 An Example of an Example

You can also have examples in your document such as in example 1.1.

#### Example 1.1 (An Example of an Example)

Here is an example with some math

$$0 = \exp(i\pi) + 1 . \quad (1.1)$$

You can adjust the colour and the line width in the `macros.tex` file.

### 1.3 Bullets

$\LaTeX$  offers a wide range of bullets from points to numbers.

- This is Bullet points in  $\LaTeX$
  - This is Bullet points in  $\LaTeX$
  - This is Bullet points in  $\LaTeX$
1. This is numbering in  $\LaTeX$
  2. This is numbering in  $\LaTeX$
  3. This is numbering in  $\LaTeX$

### 1.4 Tabular

Pros	Cons
Portability	Slow
Data Nesting	Tuning
Single language	Complex Queries
Adding is like modifying	Studying

Table 1.1: Pros and cons Tabular

Binding Name as of class	Transport	Encoding	Interoperable
BasicHttpBinding	HTTP/HTTPS	Text, MTOM	Yes
NetTcpBinding	TCP	Binary	No
NetPeerBinding	P2P	Binary	no
NetNamedPipeBinding	IPC	Binary	No
WSHttpBinding	HTTP/HTTPS	Text, MTOM	Yes
WSFederationHttpBinding	HTTP/HTTPS	Text, MTOM	Yes
WSDualHttpBinding	HTTP	Text, MTOM	Yes
NetMsmqBinding	MSMQ	Binary	Yes
MsmqIntergrationBinding	MSMQ	Binary	Yes

Table 1.2: Example of WCF Bindings

## 1.5 Pictures



Figure 1.1: How to insert a single picture



Figure 1.2: How to insert two pictures side by side

Figure 1.3: How to insert two pictures side by side

## 1.6 Listings

The next code will be directly imported from a file:

```
4 def tokenize(text):  
5     'Accept a string, return list of words without punctuation or stopwords'  
6  
7     # lowercase everything  
8     text = text.lower()  
9  
10    # remove punctuation (\W matches any non-alphanumeric character)  
11    text = re.sub("\W", " ", text)  
12  
13    # return list of words, without stopwords  
14    droplist = stopwords.words('english')  
15  
16    return [word for word in text.split() if word not in droplist]
```

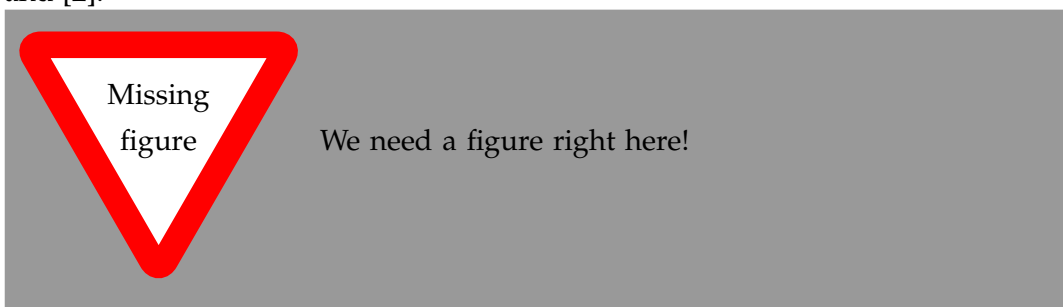
**Listing 1:** Example from external file

## Chapter 2

## Chapter 2 name

Here is chapter 2. If you want to leearn more about  $\text{\LaTeX}2_{\epsilon}$ , have a look at [1], [3] and [2].

I think this word is misspelled





## Chapter 3

# Conclusion

In case you have questions, comments, suggestions or have found a bug, please do not hesitate to contact me. You can find my contact details below.

Anton Drastrup-Fjordbak  
Anton.DrastrupFjordbak@gmail.com  
[github.com/Adrast/UCN-Latex-Templates](https://github.com/Adrast/UCN-Latex-Templates)  
Denmark





# Bibliography

- [1] Lars Madsen. *Introduktion til LaTeX*. <http://www.imf.au.dk/system/latex/bog/>. 2010.
- [2] Frank Mittelbach. *The LATEX companion*. 2. ed. Addison-Wesley, 2005.
- [3] Tobias Oetiker. *The Not So Short A Introduction to LaTeX2e*. <http://tobi.oetiker.ch/lshort/lshort.pdf>. 2010.



## **Appendix A**

### **The first item of the Appendix**

Here is the first appendix






# List of source codes

1	Example from external file . . . . .	4
---	--------------------------------------	---



# Todo list

 Is it possible to add a subsubparagraph? . . . . .	1
 I think that a summary of this exciting chapter should be added. . . . .	1
 I think this word is misspelled . . . . .	5
Figure: We need a figure right here! . . . . .	5