

BANK LOAN REPORT | SUMMARY

Total Loan Application

38.6K

MTD

4314

MOM

6.9%

Total Funded Amount

\$435.76M

MTD

\$54.0M

MOM

13.0%

Total Amount Received

\$473.07M

MTD

\$58.1M

MOM

15.8%

Average Interest Rate

12.05%

MTD

12.4%

MOM

3.5%

Average DTI

13.33%

MTD

13.7%

MOM

2.7%

SUMMARY

OVER VIEW

DETAILS

GOOD LOAN ISSUED

86.2%

Good Loan Application

33.2K

Good Loan Funded Amount

\$370.2M

Good Loan Received Amount

\$435.8M

BAD LOAN ISSUED

13.8%

Bad Loan Application

5.3K

Bad Loan Funded Amount

\$65.5M

Bad Loan Received Amount

\$37.3M

Loan Status	Total Loan Application	Total Funded Amount	Total Amount Recieved	MTD Funded Amount	MTD Total Amount Recieved	Average Interset Rate	Average DTI
Fully Paid	32145	\$35,13,58,350	\$41,15,86,256	\$4,13,02,025	\$4,78,15,851	11.64%	13.17%
Charged Off	5333	\$6,55,32,225	\$3,72,84,763	\$87,32,775	\$53,24,211	13.88%	14.00%
Current	1098	\$1,88,66,500	\$2,41,99,914	\$39,46,625	\$49,34,318	15.10%	14.72%
Grand Total	38576	\$43,57,57,075	\$47,30,70,933	\$5,39,81,425	\$5,80,74,380	12.05%	13.33%

State

All

Grade

All

Purpose

All

BANK LOAN REPORT | OVER VIEW

Total Loan Application
38.6K

MTD

4314

MOM

6.9%

Total Funded Amount
\$435.76M

MTD

\$54.0M

MOM

13.0%

Total Amount Received
\$473.07M

MTD

\$58.1M

MOM

15.8%

Average Interest Rate
12.05%

MTD

12.4%

MOM

3.5%

Average DTI
13.33%

MTD

13.7%

MOM

2.7%

SUMMARY

OVER VIEW

DETAILS

Select Measure

Total Amou...

State

All

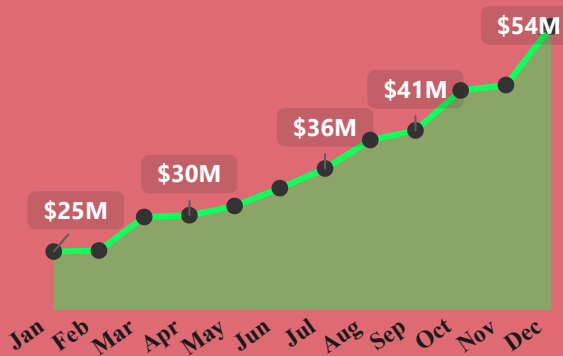
Grade

All

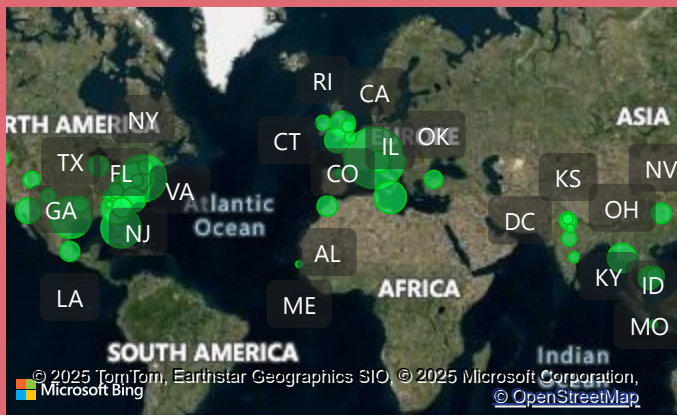
Good Vs Bad ...

All

Total Amount Recieved by Month



Total Amount Recieved by Address State



Total Amount Recieved by Term


36 months 60 months

\$178.4M (37.7%)

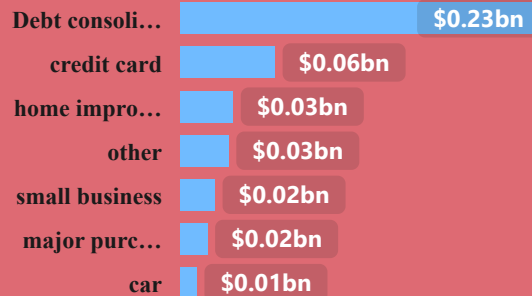


\$294.7M (62.3%)

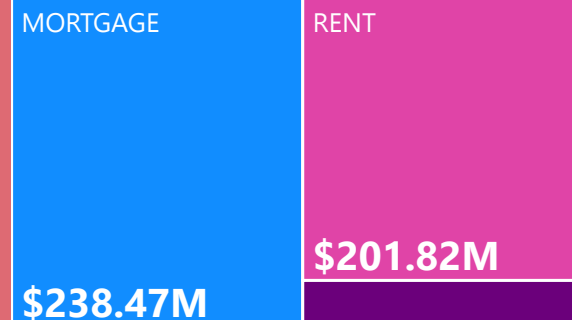
Total Amount Recieved by Employee length



Total Amount Recieved by Purpose



Total Amount Recieved by Home Ownership



BANK LOAN REPORT | DETAILS

Total Loan Application		Total Funded Amount		Total Amount Received		Average Interest Rate		Average DTI	
38.6K		\$435.76M		\$473.07M		12.05%		13.33%	
MTD	MOM	MTD	MOM	MTD	MOM	MTD	MOM	MTD	MOM
4314	6.9%	\$54.0M	13.0%	\$58.1M	15.8%	12.4%	3.5%	13.7%	2.7%

SUMMARY

OVER VIEW

DETAILS

Select Measure

Total Amou...

State

All

Grade

All

Good Vs Bad ...

All

ID	Purpose	Home Ownership	Grade	Sub Grade	Issue Date	Total Funded Amount	Int Rate	installment	Total Amount Recieved
127213	Debt consolidation	MORTGAGE	A	A1	07 September 2021	\$2,000	7.12%	61.87	\$2,219
130986	Debt consolidation	RENT	A	A1	07 October 2021	\$2,100	7.12%	64.96	\$2,338
153022	home improvement	MORTGAGE	A	A1	07 November 2021	\$3,000	7.12%	92.80	\$3,339
186499	other	MORTGAGE	A	A1	07 December 2021	\$1,000	7.12%	30.94	\$1,111
196559	other	MORTGAGE	A	A1	08 January 2021	\$3,000	7.12%	92.80	\$3,335
206181	car	RENT	A	A1	08 January 2021	\$3,500	7.12%	108.27	\$3,863
220023	other	RENT	A	A1	08 January 2021	\$1,850	7.12%	57.23	\$2,053
244029	Debt consolidation	MORTGAGE	A	A1	08 January 2021	\$800	7.37%	24.84	\$813
251682	Debt consolidation	RENT	A	A1	08 February 2021	\$3,000	7.37%	93.14	\$3,353
273445	vacation	OWN	A	A1	08 March 2021	\$2,000	7.37%	62.10	\$2,012
281836	other	MORTGAGE	A	A1	08 March 2021	\$3,000	7.37%	93.14	\$3,275
311591	credit card	RENT	A	A1	08 March 2021	\$725	7.37%	22.51	\$777
332132	other	OWN	A	A1	08 April 2021	\$2,000	7.37%	62.10	\$2,235
341833	wedding	OWN	A	A1	08 April 2021	\$1,000	7.37%	31.05	\$1,118
347485	Debt consolidation	RENT	A	A1	08 May 2021	\$1,500	7.37%	36.48	\$1,189
348006	medical	RENT	A	A1	08 May 2021	\$3,200	7.37%	99.35	\$3,550
348208	medical	OWN	A	A1	08 May 2021	\$3,000	7.37%	93.14	\$3,353