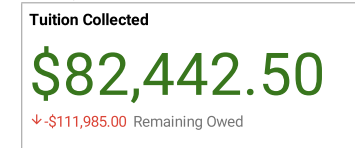
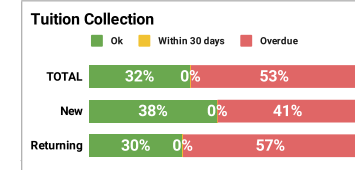
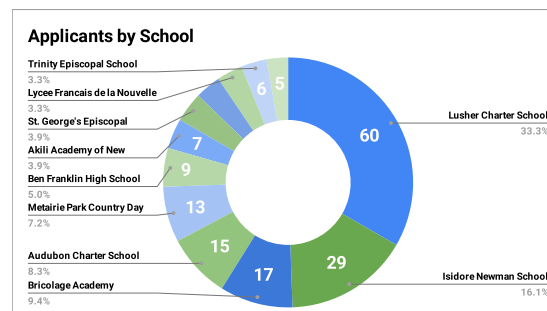
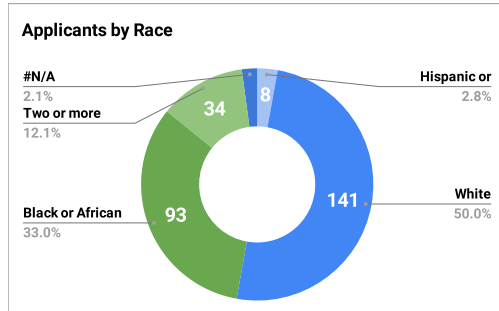
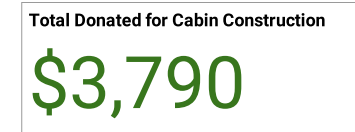
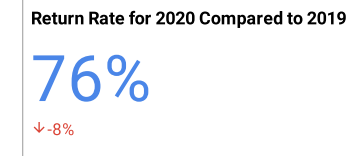
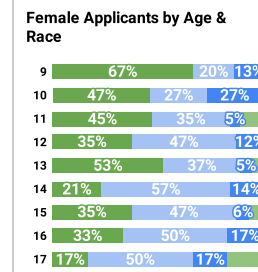
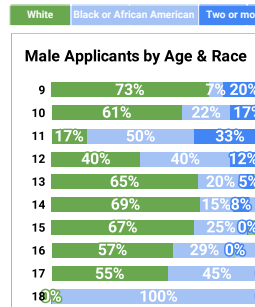
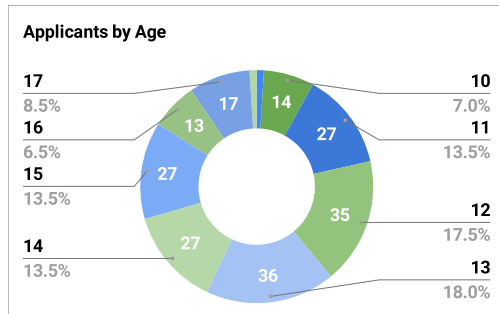
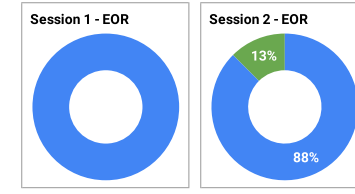
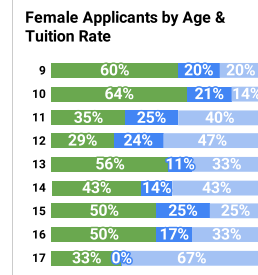
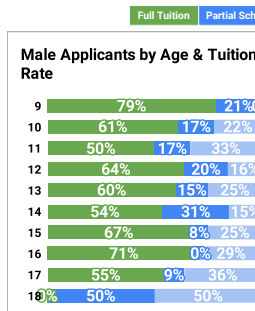
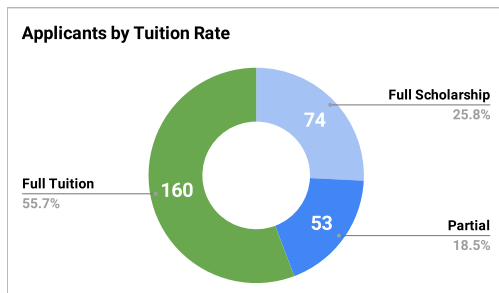
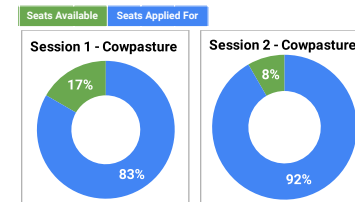


Applicants by Session

| Session | M | F | Total | Availability |
|-----------------|----|----|-------|--------------|
| Session 1 | 40 | 49 | 89 | |
| Session 2 | 44 | 42 | 86 | |
| Session 1 - 101 | 6 | 11 | 17 | |
| Session 2 - 101 | 8 | 9 | 17 | |
| Session 1 - 201 | 15 | 8 | 23 | |
| Session 2 - 201 | 11 | 10 | 21 | |



CABIN DEMOGRAPHICS

| Session 1 | # | Open Spots | Availability | # of Schools | Full Tuition | Partial Scholarship | Full Scholarship | White | Black or African American | Two or more races | Hispanic or Latinx | Asian |
|-----------------|----|------------|--------------|--------------|--------------|---------------------|------------------|-------|---------------------------|-------------------|--------------------|-------|
| END OF THE ROAD | 54 | -6 | | 1 | 32% | 18% | 46% | 34% | 48% | 13% | 2% | 0% |
| Deerwood | 13 | -5 | | 4 | 31% | 0% | 69% | 31% | 54% | 15% | 0% | 0% |
| Redwood | 9 | -1 | | 5 | 44% | 33% | 11% | 56% | 22% | 22% | 0% | 0% |
| Dogwood | 8 | 0 | | 8 | 13% | 25% | 50% | 25% | 38% | 13% | 13% | 0% |
| Crooked Creek | 8 | 0 | | 8 | 33% | 33% | 33% | 44% | 44% | 0% | 0% | 0% |
| CrookedCAT | 8 | 0 | | 5 | 38% | 13% | 50% | 38% | 50% | 13% | 0% | 0% |
| Catnip | 8 | 0 | | 7 | 38% | 13% | 50% | 13% | 75% | 13% | 0% | 0% |

| Session 1 | # | Open Spots | Availability | # of Schools | Full Tuition | Partial Scholarship | Full Scholarship | White | Black or African American | Two or more races | Hispanic or Latinx | Asian |
|--------------|----|------------|--------------|--------------|--------------|---------------------|------------------|-------|---------------------------|-------------------|--------------------|-------|
| COWPASTURE | 41 | 7 | | 1 | 54% | 12% | 29% | 54% | 32% | 5% | 2% | 2% |
| Briarpatch | 7 | 1 | | 3 | 71% | 14% | 0% | 100% | 0% | 0% | 0% | 0% |
| BriarNEST | 5 | 3 | | 5 | 40% | 0% | 60% | 20% | 80% | 0% | 0% | 0% |
| The Nest | 7 | 1 | | 7 | 57% | 0% | 43% | 57% | 43% | 0% | 0% | 0% |
| Tumbleweed | 7 | 1 | | 4 | 71% | 14% | 14% | 57% | 14% | 14% | 0% | 0% |
| Tumbleout | 7 | 1 | | 5 | 29% | 14% | 43% | 29% | 29% | 0% | 14% | 14% |
| The Look Out | 8 | 0 | | 4 | 50% | 25% | 25% | 50% | 38% | 13% | 0% | 0% |

| Session 2 | # | Open Spots | Availability | # of Schools | Full Tuition | Partial Scholarship | Full Scholarship | White | Black or African American | Two or more races | Hispanic or Latinx | Asian |
|-----------------|----|------------|--------------|--------------|--------------|---------------------|------------------|-------|---------------------------|-------------------|--------------------|-------|
| END OF THE ROAD | 43 | 5 | | 1 | 50% | 9% | 35% | 41% | 33% | 15% | 2% | 0% |
| Deerwood | 4 | 4 | | 2 | 100% | 0% | 0% | 100% | 0% | 0% | 0% | 0% |
| Redwood | 8 | 0 | | 6 | 63% | 0% | 25% | 38% | 25% | 25% | 0% | 0% |
| Dogwood | 7 | 1 | | 7 | 25% | 25% | 38% | 25% | 13% | 38% | 13% | 0% |
| Crooked Creek | 8 | 0 | | 7 | 56% | 0% | 44% | 56% | 44% | 0% | 0% | 0% |
| CrookedCAT | 8 | 0 | | 5 | 50% | 13% | 25% | 38% | 50% | 0% | 0% | 0% |
| Catnip | 8 | 0 | | 6 | 38% | 13% | 50% | 25% | 38% | 25% | 0% | 0% |

| Session 2 | # | Open Spots | Availability | # of Schools | Full Tuition | Partial Scholarship | Full Scholarship | White | Black or African American | Two or more races | Hispanic or Latinx | Asian |
|--------------|----|------------|--------------|--------------|--------------|---------------------|------------------|-------|---------------------------|-------------------|--------------------|-------|
| COWPASTURE | 48 | 0 | | 1 | 59% | 25% | 16% | 43% | 33% | 20% | 4% | 0% |
| Briarpatch | 11 | -3 | | 6 | 55% | 27% | 18% | 100% | 0% | 0% | 0% | 0% |
| BriarNEST | 8 | 0 | | 7 | 63% | 25% | 13% | 20% | 80% | 0% | 0% | 0% |
| The Nest | 8 | 0 | | 5 | 75% | 25% | 0% | 57% | 43% | 0% | 0% | 0% |
| Tumbleweed | 7 | 1 | | 5 | 86% | 14% | 0% | 57% | 14% | 14% | 0% | 0% |
| Tumbleout | 8 | 0 | | 8 | 44% | 22% | 33% | 29% | 29% | 0% | 14% | 14% |
| The Look Out | 6 | 2 | | 5 | 50% | 17% | 33% | 50% | 38% | 13% | 0% | 0% |

