

Current Technology Usage

Future Technology Usage

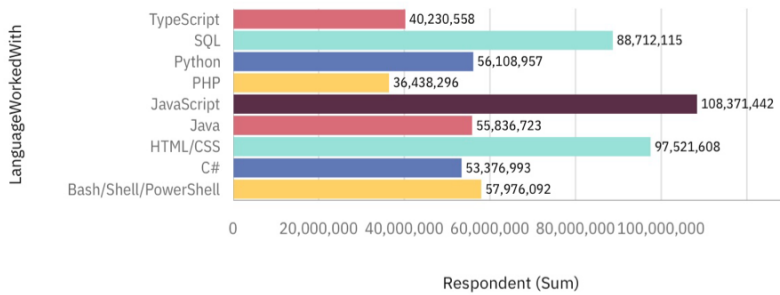
Demography

Swipe down to exit.

### Top 10 Languages Worked With



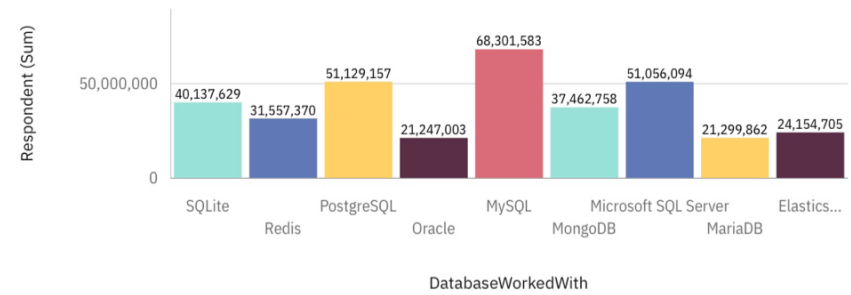
LanguageWorkedWith



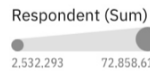
### Top 10 Databases Worked With



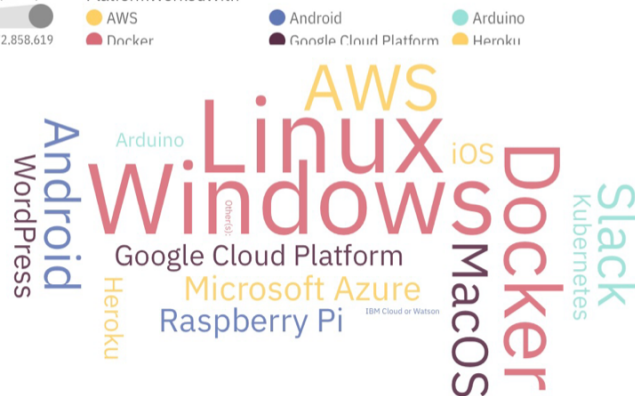
DatabaseWorkedWith



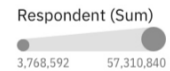
### Popular Platforms Worked with



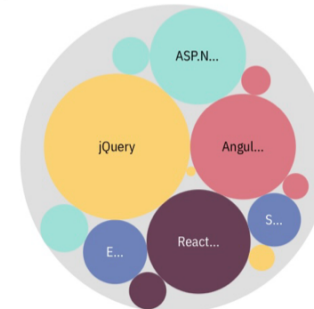
PlatformWorkedWith



### Web Frame Most Used



WebFrameWorkedWith



## Current Technology Usage

## Future Technology Usage

## Demographics

+

### Top 10 Desired Language



LanguageDesireNextYear

● Bash/Shell/PowerShell ● C#

● Java ● JavaScript

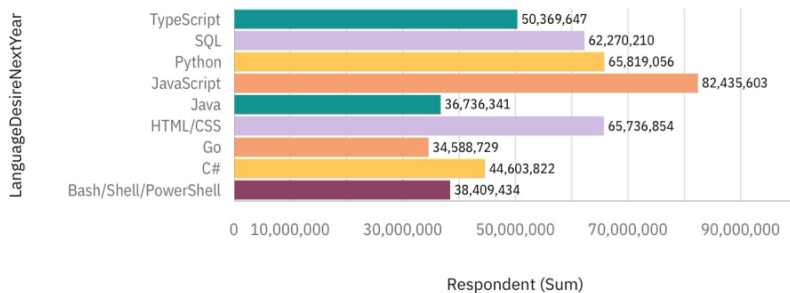
● TypeScript

● Go

● Python

● HTML/CSS

● SQL



### Top 10 Desired Databases



DatabaseDesireNextYear

● Elasticsearch

● MongoDB

● SQLite

● Firebase

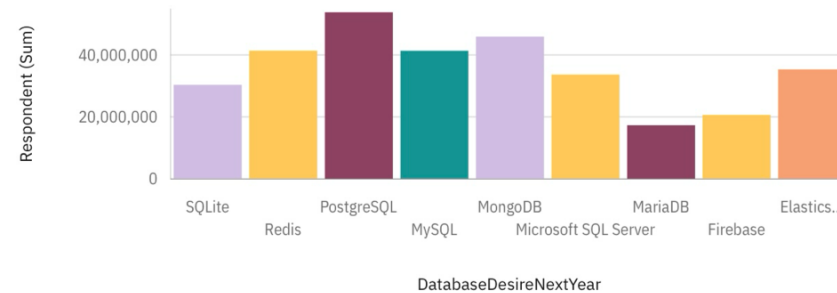
● MySQL

● MariaDB

● PostgreSQL

● Microsoft SQL Server

● Redis



### Most Popular Desired Platforms




Respondent (Sum)

● 3,752,980 ● 73,486,491

Respondent (Sum)

● 3,752,980 ● 73,486,491



### Most Popular Desired Web Frames



Respondent (Sum)

● 1,970,796 ● 58,321,909

WebFrameDesireNextYear

● ASP.NET

● Express

● React.js

● jQuery

● Angular/Angular.js

● Flask

● Ruby on Rails

● Django


● Laravel

● Spring

● Drupal

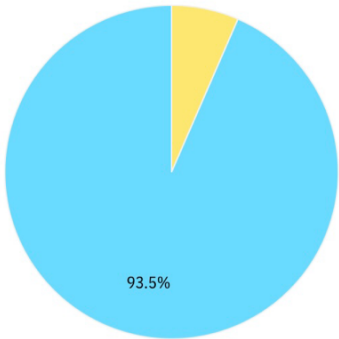
● Other(s):

● Vue.js



Gender of Respondents

Gender  
Woman Man

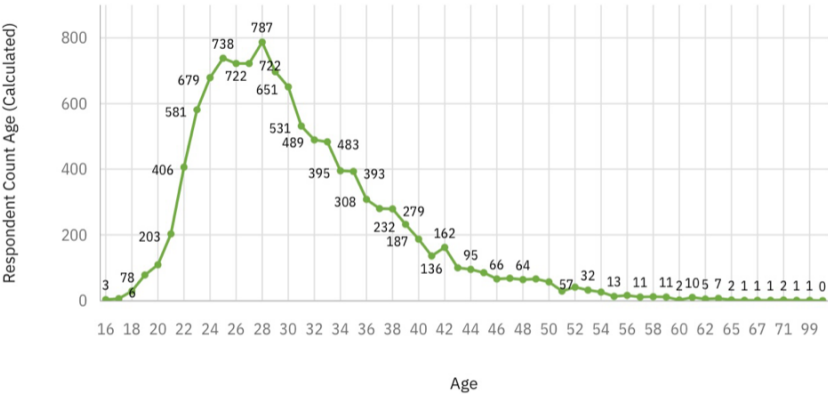


Location of Respondents

Respondent Coun...  
1 3,127



Age of Respondents



Gender of Respondent by Formal Education Level

Gender  
Man Woman

