



PT Sejahtera Bersama

Select date range

Category

Product Name

City

Month

Year

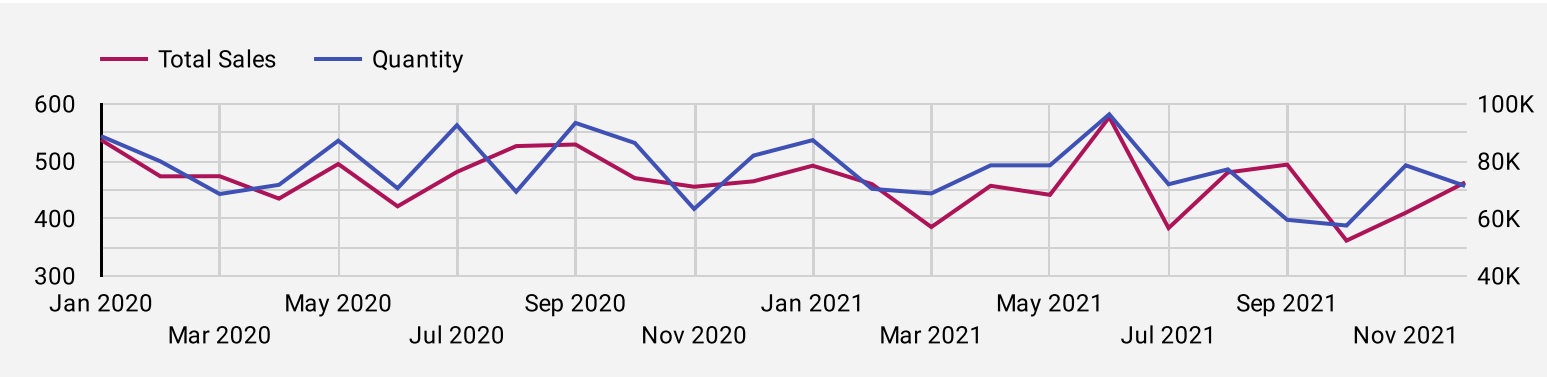
Total Sales  
1.8M

Total Units Sold  
11.7K

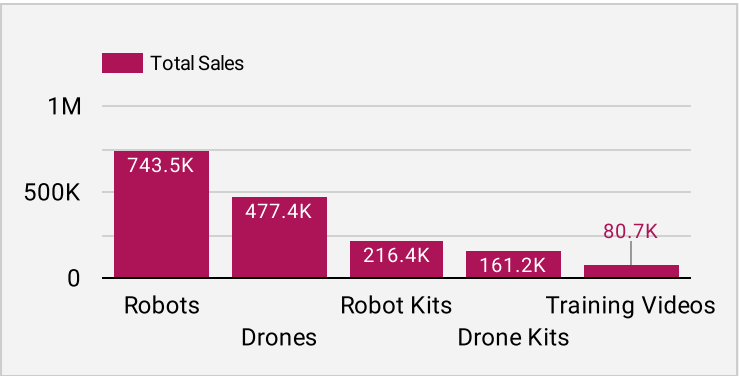
Total Orders  
3.3K

Total Customers  
1.7K

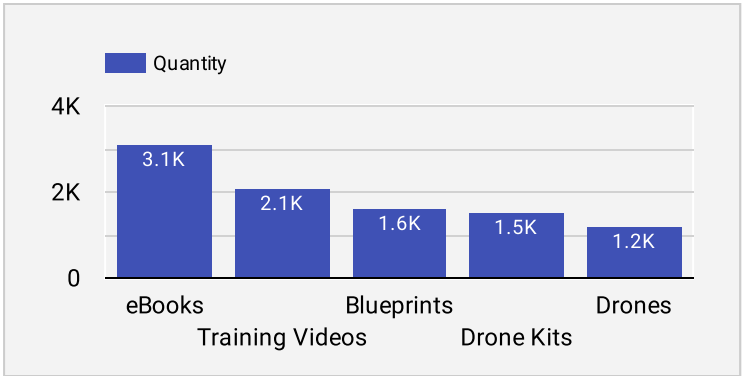
Trend of Total Sales and Order Quantity



Top 5 Product Categories by Total Sales



Top 5 Product Categories by Quantity



Sales and Quantity by Product Category

| Product Category | Total Sales | Quantity |
|------------------|-------------|----------|
| Robots           | 743,505     | 1,053    |
| Drones           | 477,447     | 1,227    |
| Robot Kits       | 216,437     | 1,037    |
| Drone Kits       | 161,243     | 1,515    |
| Training Videos  | 80,716      | 2,081    |
| eBooks           | 58,968      | 3,123    |
| Blueprints       | 11,105      | 1,122    |

Sales and Quantity by Product Category

| City        | Total Sales | Quantity |
|-------------|-------------|----------|
| Washington  | 55382       | 308      |
| Houston     | 33761       | 249      |
| Sacramento  | 33380       | 153      |
| San Diego   | 29229       | 203      |
| Albany      | 25406       | 109      |
| Springfield | 25061       | 149      |
| San Antonio | 21222       | 122      |