

Estado

▼

Cliente

▼

Produto

▼

Nome Produto

▼

Cliente

289

Quantidade

2.672

Testes

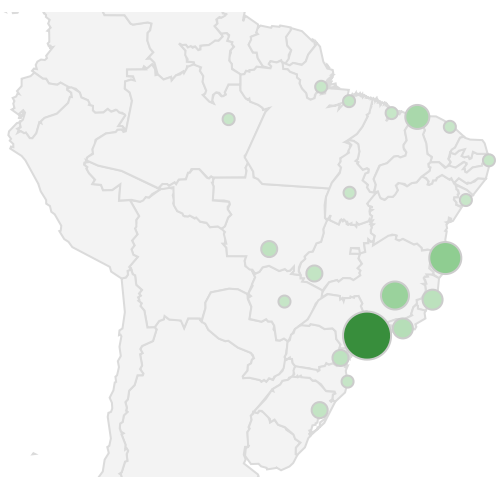
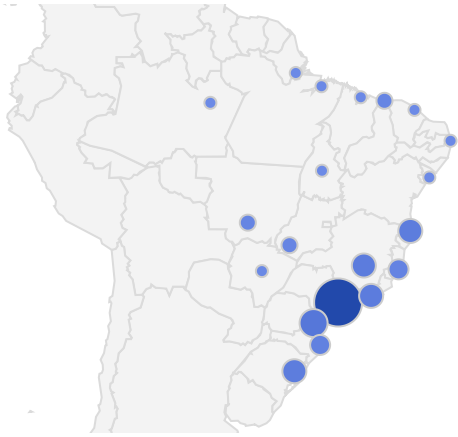
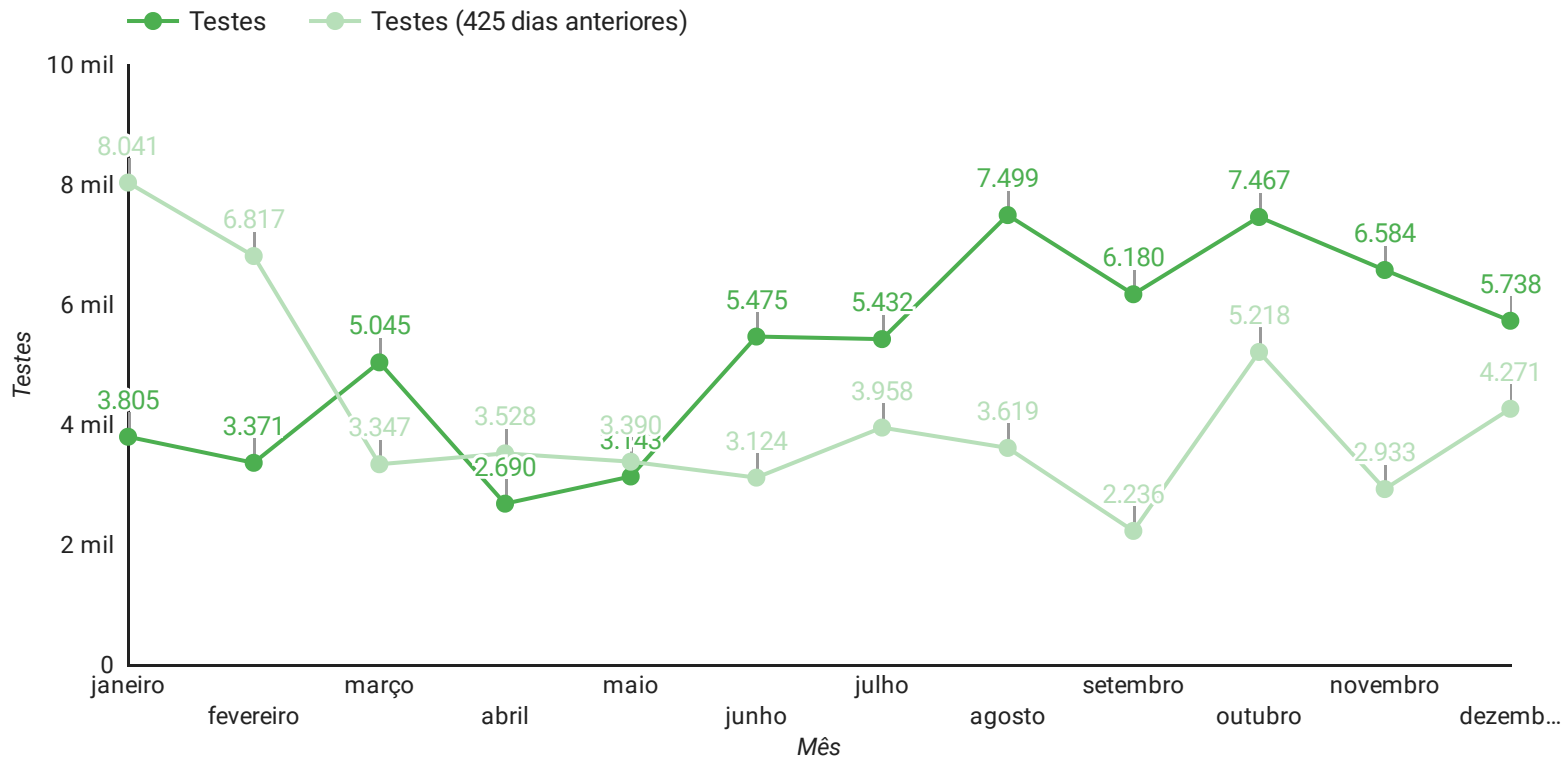
62.429

▼ -2.4%

▲ 2.5%

▲ 12.5%

Esta página do relatório contém dados de venda do ano atual. As variações são comparativos do período do ano atual até agora com o mesmo período do ano passado.



1

103

2

25.295

DADOS POR KITS

Estado	Quantidade	% Δ	Cliente	% Δ
SP	1.011	19.8% ▲	103	0.0%
BA	262	-38.4% ▼	21	10.5% ▲
MG	321	9.6% ▲	22	57.1% ▲
PI	147	-19.2% ▼	9	28.6% ▲
RJ	234	38.5% ▲	22	4.8% ▲
ES	71	-34.9% ▼	11	-21.4% ▼
PR	117	-17.0% ▼	30	-14.3% ▼
MT	113	-3.4% ▼	9	-10.0% ▼
DF	95	17.3% ▲	5	-16.7% ▼
GO	65	8.3% ▲	8	14.3% ▲
RS	80	12.7% ▲	21	-8.7% ▼
SC	38	100.0% ▲	15	15.4% ▲
PA	38	40.7% ▲	2	-50.0% ▼
Total geral	2.672	2.5% ▲	289	-2.4% ▼

1 - 22 / 22

<

>

Cliente	Estado	Quantid...	% Δ
[REDACTED]	SP	65	8.3% ▲
[REDACTED]	BA	51	-67.1% ▼
[REDACTED]	MG	43	-
[REDACTED]	BA	46	-20.7% ▼
[REDACTED]	PI	28	-42.9% ▼
[REDACTED]	MG	35	-71.3% ▼
[REDACTED]	SP	49	172.2% ▲
[REDACTED]	SP	43	43.3% ▲
[REDACTED]	BA	32	-31.9% ▼
[REDACTED]	SP	47	-26.6% ▼
[REDACTED]	PI	27	8.0% ▲
[REDACTED]	ES	14	-60.0% ▼
Total g...		2.672	2.5% ▲

1 - 100 / 291

<

>

Produto	Quantidade	% Δ
[REDACTED]	208	18.9% ▲
[REDACTED]	701	1.0% ▲
[REDACTED]	580	-2.8% ▼
[REDACTED]	46	35.3% ▲
[REDACTED]	297	-11.1% ▼
[REDACTED]	31	47.6% ▲
[REDACTED]	271	-11.7% ▼
[REDACTED]	19	26.7% ▲
[REDACTED]	36	-7.7% ▼
[REDACTED]	26	4.0% ▲
[REDACTED]	71	1.4% ▲
[REDACTED]	54	-59.4% ▼
Total geral	2.672	2.5% ▲

1 - 40 / 40

<

>

DADOS POR TESTES

Estado	Testes	% Δ	Cliente	% Δ
SP	25.295	41.2% ▲	103	0.0%
BA	10.201	-33.0% ▼	21	10.5% ▲
MG	8.274	14.2% ▲	22	57.1% ▲
PI	5.586	61.2% ▲	9	28.6% ▲
RJ	3.174	27.1% ▲	22	4.8% ▲
ES	2.198	-24.0% ▼	11	-21.4% ▼
PR	1.717	13.5% ▲	30	-14.3% ▼
MT	1.618	12.4% ▲	9	-10.0% ▼
DF	839	3.5% ▲	5	-16.7% ▼
GO	921	30.1% ▲	8	14.3% ▲
RS	841	64.3% ▲	21	-8.7% ▼
SC	310	62.3% ▲	15	15.4% ▲
PA	445	37.3% ▲	2	-50.0% ▼
MS	445	32.4% ▲	3	0.0%
PB	181	402.8% ▲	2	100.0% ▲
MA	144	20.0% ▲	2	0.0%
AP	82	13.9% ▲	1	0.0%
TO	84	68.0% ▲	1	-66.7% ▼
SE	36	12.5% ▲	1	-50.0% ▼
CE	24	-75.0% ▼	1	-75.0% ▼
RO	12	-	1	-
AM	?	-33.3% ▼	1	-50.0% ▼
Total geral	62.429	12.5% ▲	289	-2.4% ▼

1 - 22 / 22

<

>

Cliente	Estado	Testes	% Δ
[REDACTED]	SP	6.169	51.3% ▲
[REDACTED]	BA	3.938	-52.1% ▼
[REDACTED]	MG	3.676	-
[REDACTED]	BA	1.945	-2.4% ▼
[REDACTED]	PI	1.934	73.6% ▲
[REDACTED]	MG	1.708	-67.1% ▼
[REDACTED]	SP	1.565	123.9% ▲
[REDACTED]	SP	1.585	57.2% ▲
[REDACTED]	BA	1.550	-20.3% ▼
[REDACTED]	SP	1.333	-1.5% ▼
[REDACTED]	PI	1.393	31.9% ▲
[REDACTED]	ES	1.226	-32.8% ▼
[REDACTED]	PI	1.129	51.7% ▲
[REDACTED]	SP	1.093	73.8% ▲
[REDACTED]	DF	672	-4.8% ▼
[REDACTED]	BA	1.105	-11.5% ▼
[REDACTED]	SP	950	339.8% ▲
[REDACTED]	SP	877	564.4% ▲
[REDACTED]	RJ	769	259.3% ▲
[REDACTED]	SP	842	34.9% ▲
[REDACTED]	SP	660	292.9% ▲
Total g...		62.429	12.5% ▲

1 - 100 / 291

<

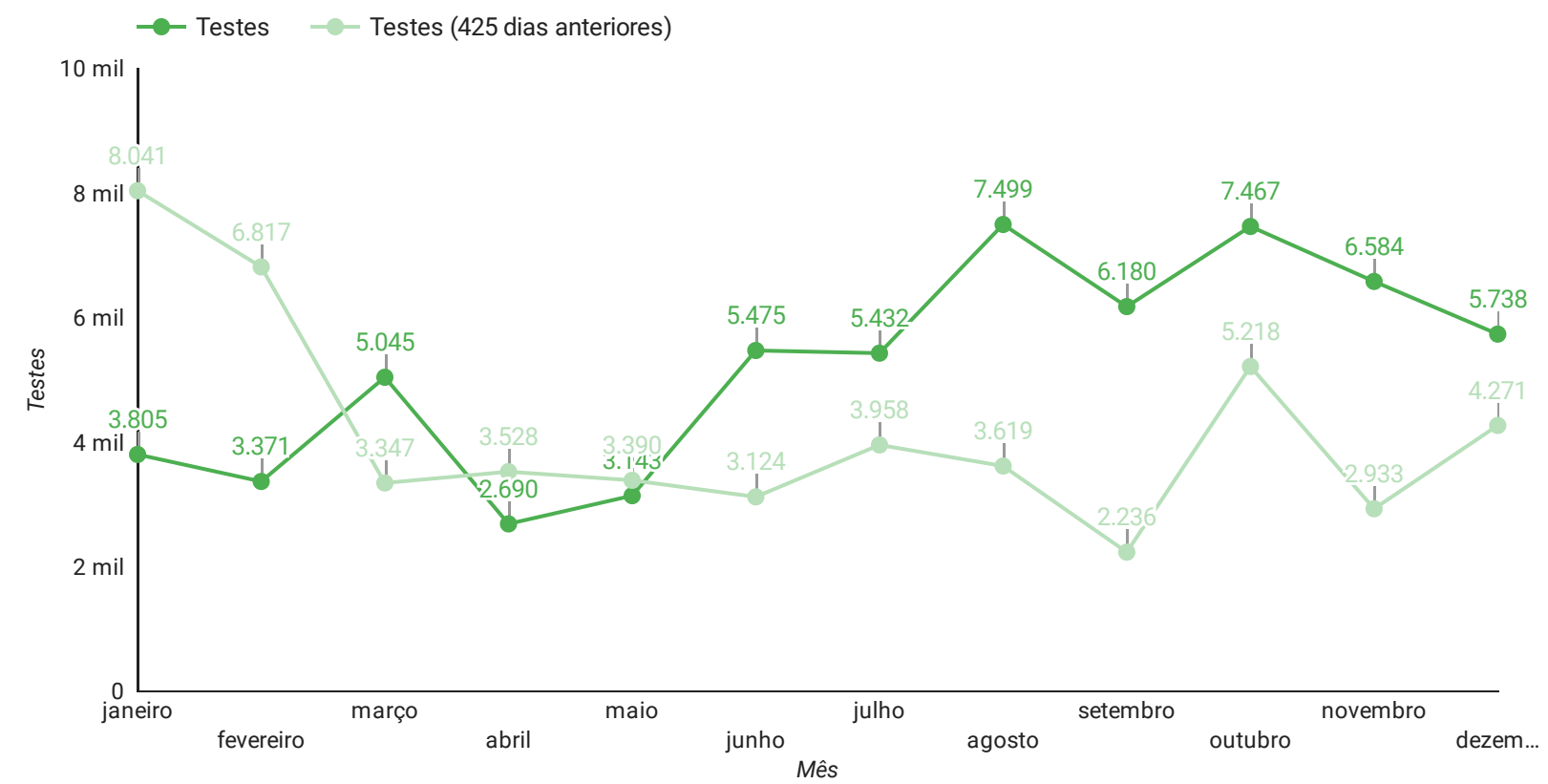
>

Nome Produto	Testes	% Δ
[REDACTED]	33.372	13.8% ▲
[REDACTED]	12.480	11.0% ▲
[REDACTED]	7.284	11.6% ▲
[REDACTED]	5.532	0.9% ▲
[REDACTED]	990	-31.5% ▼
[REDACTED]	875	2.9% ▲
[REDACTED]	226	98.2% ▲
[REDACTED]	288	-31.4% ▼
[REDACTED]	840	2,700.0% ▲
[REDACTED]	95	35.7% ▲
[REDACTED]	100	-
[REDACTED]	170	-
[REDACTED]	15	-
[REDACTED]	132	-
[REDACTED]	30	-
Total geral	62.429	12.5% ▲

1 - 15 / 15

<

>



2019

Quantidade

2.283

Testes

48.337

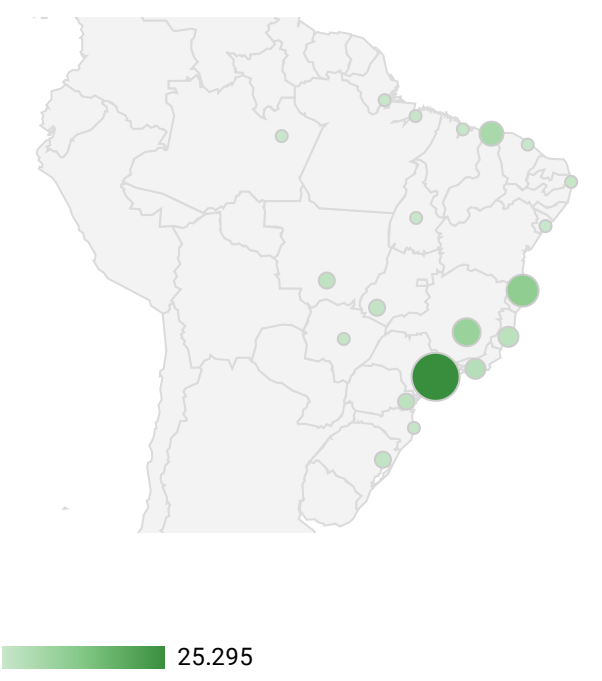
2020

Quantidade

2.672

Testes

62.429



Nome Produto	Testes	Δ	Produto	Quantidade	Δ
[REDACTED]	33.372	4.044 ↑	[REDACTED]	208	33 ↑
[REDACTED]	12.480	1.236 ↑	[REDACTED]	701	7 ↑
[REDACTED]	7.284	756 ↑	[REDACTED]	580	-17 ↓
[REDACTED]	5.532	48 ↑	[REDACTED]	46	12 ↑
[REDACTED]	990	-455 ↓	[REDACTED]	297	-37 ↓
[REDACTED]	875	25 ↑	[REDACTED]	31	10 ↑
[REDACTED]	226	112 ↑	[REDACTED]	271	-36 ↓
[REDACTED]	288	-132 ↓	[REDACTED]	19	4 ↑
[REDACTED]	840	810 ↑	[REDACTED]	36	-3 ↓
[REDACTED]	95	25 ↑	[REDACTED]	26	1 ↑
[REDACTED]	100	-	[REDACTED]	71	1 ↑
[REDACTED]	170	-	[REDACTED]	54	-79 ↓
[REDACTED]	15	-	[REDACTED]	24	-11 ↓
[REDACTED]	132	-	[REDACTED]	5	-
[REDACTED]	30	-	[REDACTED]	28	27 ↑
Total geral	62.429	6.916 ↑	Total geral	2.672	64 ↑