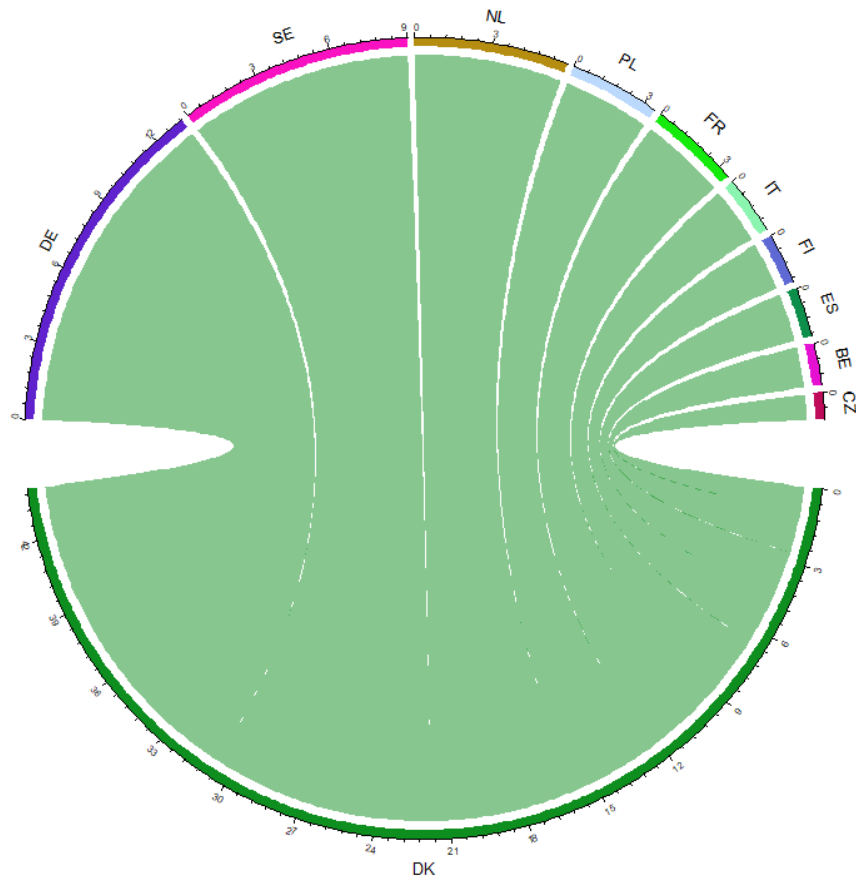


Denmark's goods trade with the EU

- Total value of exports to the EU is 49 bn. EUR



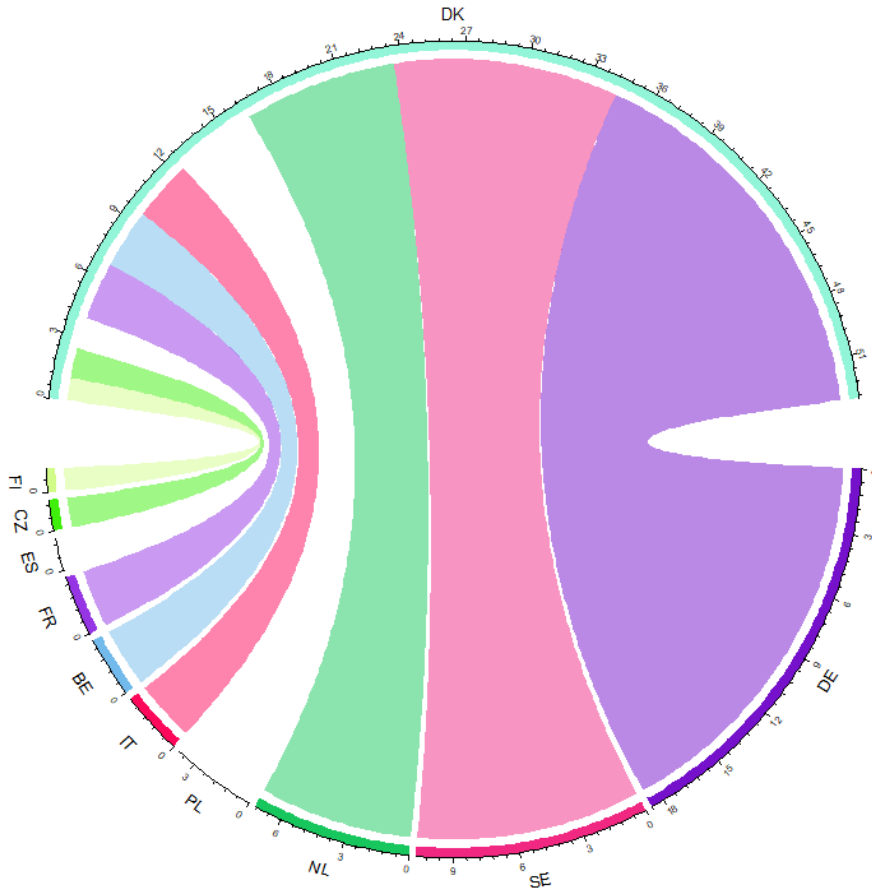
Denmark's top 10 export partners in the EU are (quantities in bn. EUR):

1. Germany: 13,27
2. Sweden: 9,00
3. Netherlands: 5,94
4. Poland: 3,50
5. France: 3,49
6. Italy: 2,25
7. Finland: 1,95
8. Spain: 1,91
9. Belgium: 1,63
10. Czech Republic: 1,03

Approximately 90% of the value of Danish exports to the EU are concentrated in these 10 destinations

Denmark's goods trade with the EU

- Total value of imports from the EU is 59 bn. EUR



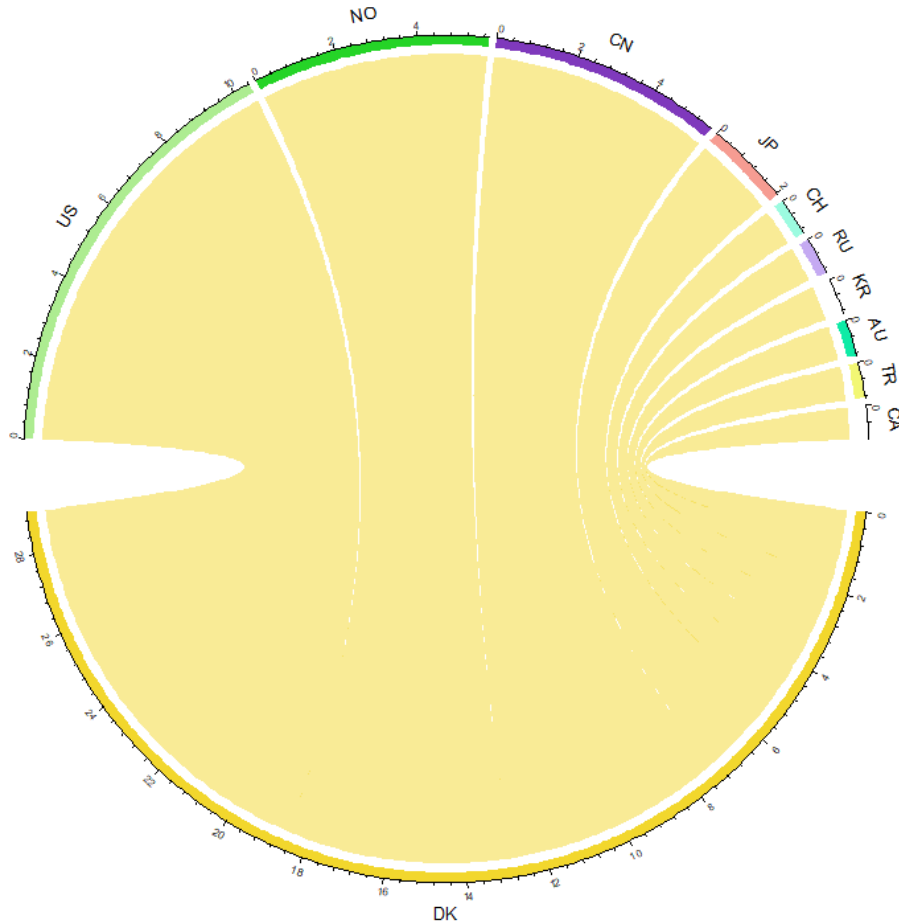
Denmark's top 10 import partners in the EU are (quantities in bn. EUR):

1. Germany: 18,63
2. Sweden: 10,67
3. Netherlands: 7,29
4. Poland: 3,91
5. Italy: 2,88
6. Belgium: 2,81
7. France: 2,75
8. Spain: 1,49
9. Czech Republic: 1,43
10. Finland: 1,06

Approximately 90% of the value of Danish imports from the EU are concentrated in these 10 sources

Denmark's goods trade outside the EU

- Total value of exports to non-EU countries is 41 bn. EUR



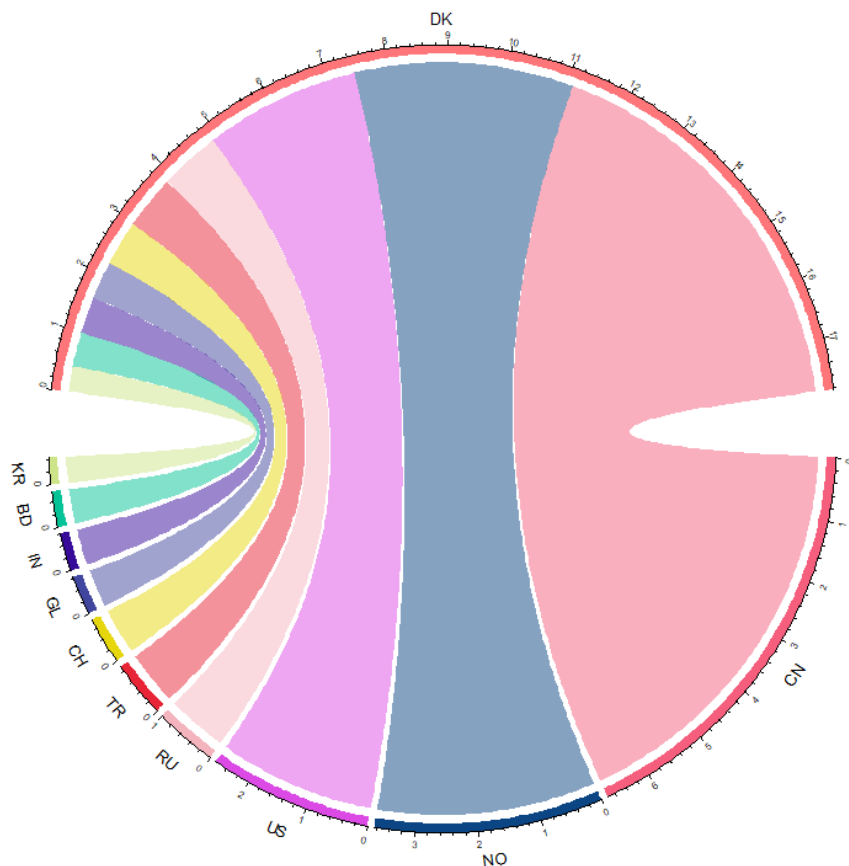
Denmark's top 10 export partners outside the EU are (quantities in bn. EUR):

1. United States: 10,42
2. Norway: 5,71
3. China: 5,58
4. Japan: 2,05
5. Switzerland: 0,91
6. Russia: 0,91
7. South Korea: 0,87
8. Australia: 0,86
9. Turkey: 0,85
10. Canada: 0,79

Approximately 70% of the value of Danish exports to outside of the EU are concentrated in these 10 destinations

Denmark's goods trade outside the EU

- Total value of imports from non-EU countries is 24 bn. EUR



Denmark's top 10 import partners outside the EU are (quantities in bn. EUR):

1. China: 6,72
2. Norway: 3,63
3. United States: 2,60
4. Russia: 1,00
5. Turkey: 0,90
6. Switzerland: 0,75
7. Greenland: 0,62
8. India: 0,60
9. Bangladesh: 0,56
10. South Korea: 0,42

Approximately 74% of the value of Danish imports from outside the EU are concentrated in these 10 sources