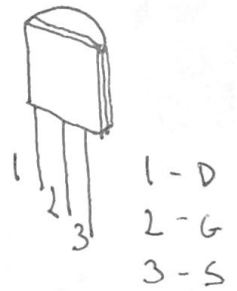


BS170



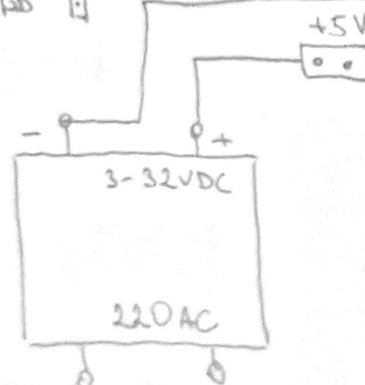
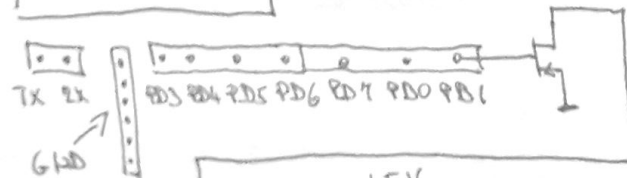
PROTO 1:

SEZIVA:
DIJELA - TX
ZELEBA - 2x

ZELEBA - SEKUNDARNA
T2

(14)
+5V
VCC (3V3)

AT P20 TUP1



PD5 → CK T2

PD6 → CK T1
→ INPUT
ZA CT2L