




**Sign in**      **Gift Delivery Options**      **Delivery & Payment**      **Summary**

The following items are eligible for gift delivery. Please add a personal message and delivery address.


| Item   | Description | Delivery Address | Delivery Date   | Price | Personal Message |
|--|-------------|------------------|---|-------|------------------|
| <div>  <p><i>Default data to appear in this area</i></p> </div>  |             |                  |   |       |                  |
| <p><b>1 Where should this gift be delivered?</b></p> <div> <div> <p>Add a new delivery address</p> <p><b>Add a new address</b></p> </div> <div>OR</div> <div> <p>Select a delivery address</p> <p>Select Delivery Address ▼</p> <p>If you have an account and are logged in, you can choose from your address list</p> </div> </div> |             |                  |   |       |                  |
| <p><b>2 Add a personal message</b></p> <p> <input checked="" type="radio"/> No message required<br/> <input type="radio"/> Add a personal message         </p>   |             |                  | <p><b>3 Delivery date</b></p> <p><input checked="" type="radio"/> In time for Christmas</p> |       |                  |
| <p><b>SUBMIT</b></p>   |             |                  |   |       |                  |



**Sign in**      **Gift Delivery Options**      **Delivery & Payment**      **Summary**

The following items are eligible for gift delivery. Please add a personal message and delivery address.

| Item | Description | Delivery Address | Delivery Date | Price | Personal Message |
|------|-------------|------------------|---------------|-------|------------------|
|------|-------------|------------------|---------------|-------|------------------|



*Default data to appear in this area*

**1 Where should this gift be delivered?**

**Add a new delivery address**

Title:

First Name:

Last Name:

Post code:  [Find Address](#)

Town / City:

Country:

Address:

Address Name:

**OR**

**Select a delivery address**

If you have an account and are logged in, you can choose from your address list

**2 Add a personal message**

Maximum 50 characters per line

**Save your message**

**3 Delivery date**

☒ In time for Christmas






**Sign in**      **Gift Delivery Options**      **Delivery & Payment**      **Summary**

The following items are eligible for gift delivery. Please add a personal message and delivery address.

| Item | Description | Delivery Address | Delivery Date | Price | Personal Message |
|------|-------------|------------------|---------------|-------|------------------|
|------|-------------|------------------|---------------|-------|------------------|



*Default data to appear in this area*

**1 Where should this gift be delivered?**

**Add a new delivery address**

Title:

First Name:

Last Name:

Post code:  [Find Address](#)

Town / City:

Country:

Address:

Address Name:

**OR**

**Select a delivery address**

If you have an account and are logged in, you can choose from your address list

**2 Add a personal message**

Maximum 50 characters per line

Message saved

**3 Delivery date**

☒ In time for Christmas

**SUBMIT**