

Car Sales Dashboard

Total Car Sold

24K

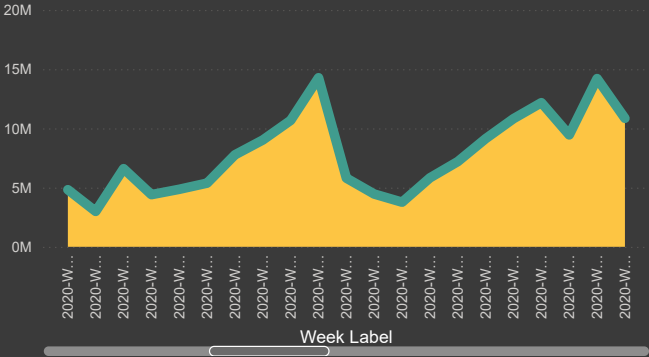
Total Sales (\$)

672M

Avg Car Price (\$)

28.09K

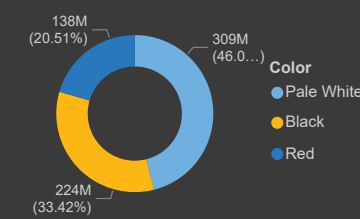
Sales Weekly Trend



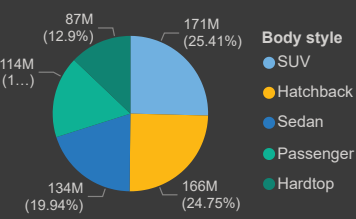
Company Sales Trend

Company	Car Sold	Avg car Price (\$)	Total Sales (\$)	Revenue %	Total %
Chevrolet	1819	26.20K	48M	7.10	7.61
Dodge	1671	26.41K	44M	6.57	6.99
Ford	1614	29.26K	47M	7.03	6.75
Volkswagen	1333	25.57K	34M	5.08	5.58
Mercedes-B	1285	26.94K	35M	5.16	5.38
Mitsubishi	1277	26.67K	34M	5.07	5.34
Chrysler	1120	26.02K	29M	4.34	4.69
Oldsmobile	1111	31.89K	35M	5.28	4.65
Toyota	1110	29.51K	33M	4.88	4.64

Total Sales by Color



Total Sales by Body style



Sales per Dealer Region (\$)

