

官网: <https://www.sqlite.org/index.html>

Windows X64 系统:

1、下载以下两个文件:

Precompiled Binaries for Windows

[sqlite-dll-win32-x86-3320300.zip](#)
(486.71 KiB)

32-bit DLL (x86) for SQLite version 3.32.3.
(sha3: 9721eab7e332065f7bd08cc6cff7ac028291f0136)

[sqlite-dll-win64-x64-3320300.zip](#)
(807.17 KiB)






64-bit DLL (x64) for SQLite version 3.32.3.
(sha3: f2adf86607a17b0314222b24c15ecf532a86e74a)

[sqlite-tools-win32-x86-3320300.zip](#)
(1.75 MiB)

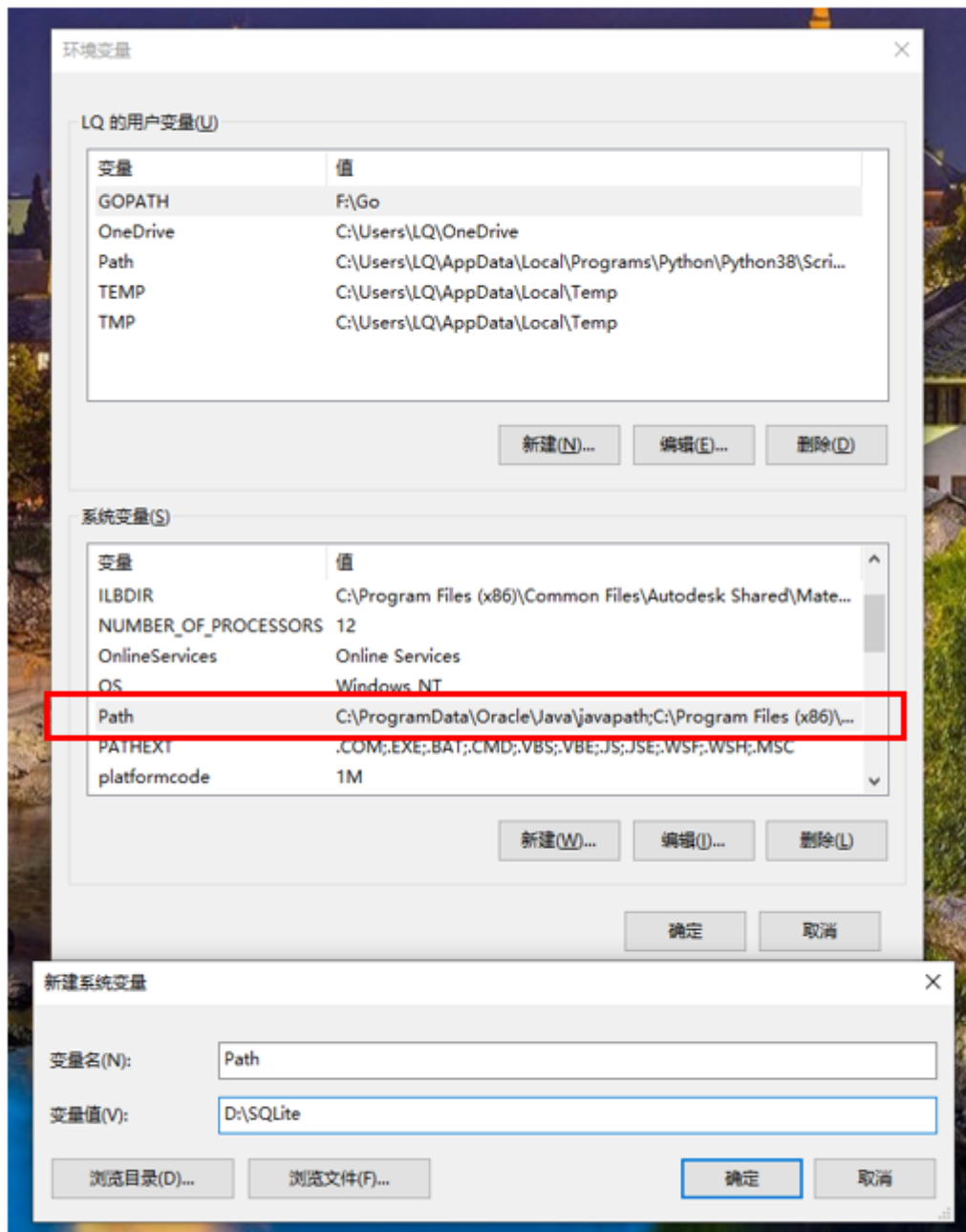
A bundle of command-line tools for managing
(sha3: 6c688befe1d71acb32bb21e4d814f11ab1a3be62)

Win x64 下载这两个文件

2、将这两个文件解压到同一个文件夹下, 并将此文件夹复制到安装位置 (比如 D:\SQLite)

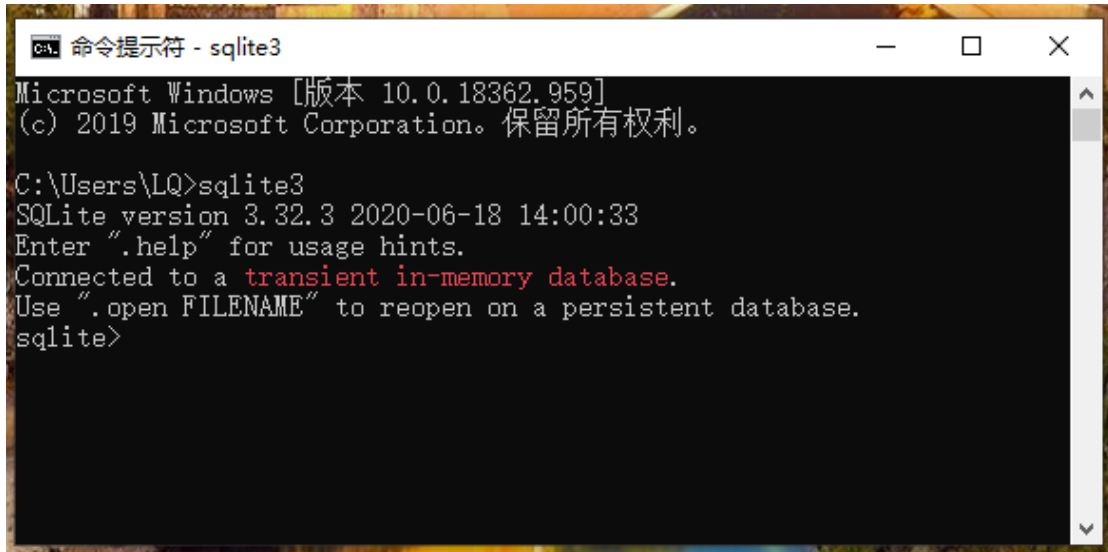
此电脑 > 新加卷 (D:) > SQLite		
名称		修改日期
 sqldiff.exe		2020/6/18 22:36
 sqlite3.def		2020/6/21 1:12
 sqlite3.dll		2020/6/21 1:12
 sqlite3.exe		2020/6/18 22:37
 sqlite3_analyzer.exe		2020/6/18 22:37

3、配置环境变量



4、验证

在命令提示符中输入 sqlite3，出现下面的提示，表示安装成功



```
命令提示符 - sqlite3
Microsoft Windows [版本 10.0.18362.959]
(c) 2019 Microsoft Corporation。保留所有权利。

C:\Users\LQ>sqlite3
SQLite version 3.32.3 2020-06-18 14:00:33
Enter ".help" for usage hints.
Connected to a transient in-memory database.
Use ".open FILENAME" to reopen on a persistent database.
sqlite>
```