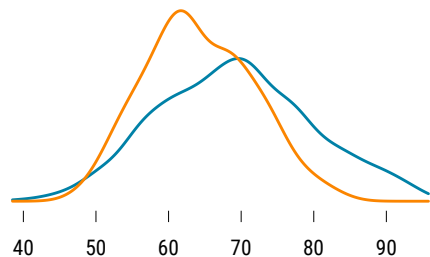
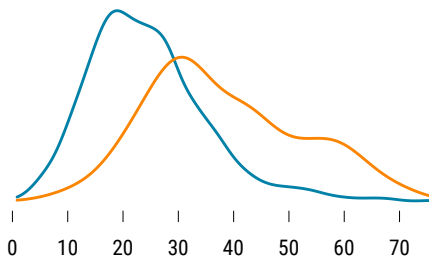


Group: ▮ Days without Heat Wave ▮ Days with Heat Wave

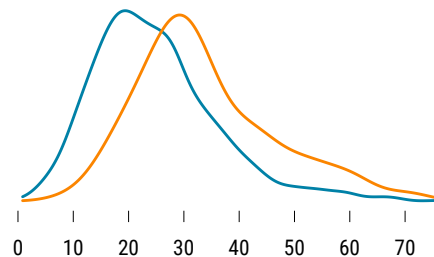
Relative Humidity (%)



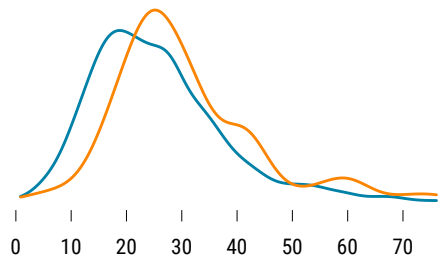
O3 in t-1 ($\mu\text{g}/\text{m}^3$)



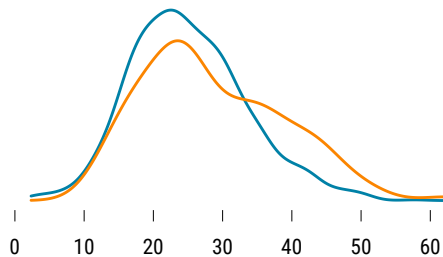
O3 in t-2 ($\mu\text{g}/\text{m}^3$)



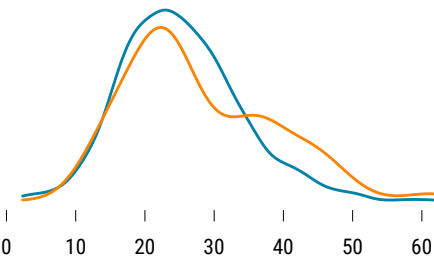
O3 in t-3 ($\mu\text{g}/\text{m}^3$)



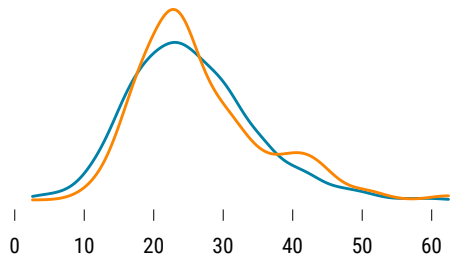
NO2 in t-1 ($\mu\text{g}/\text{m}^3$)



NO2 in t-2 ($\mu\text{g}/\text{m}^3$)



NO2 in t-3 ($\mu\text{g}/\text{m}^3$)



Covariate Value