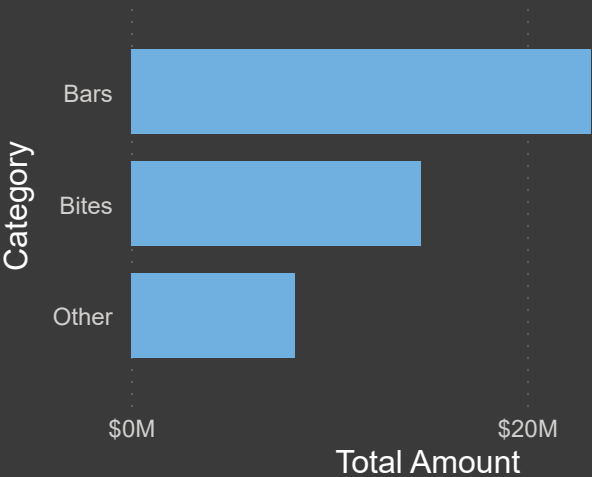


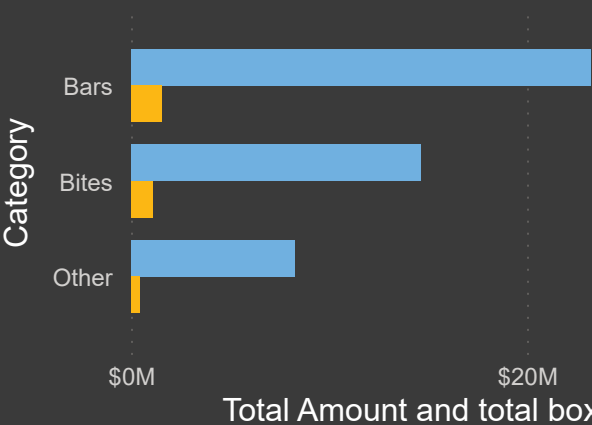
Sales Analysis Dashboard

Total Amount by Category

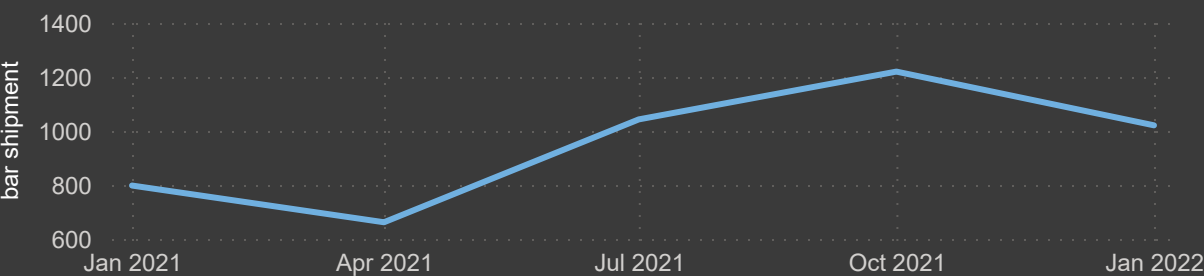


Total Amount and total boxes by Category

● Total Amount ● total boxes



bar shipment by Year and Quarter

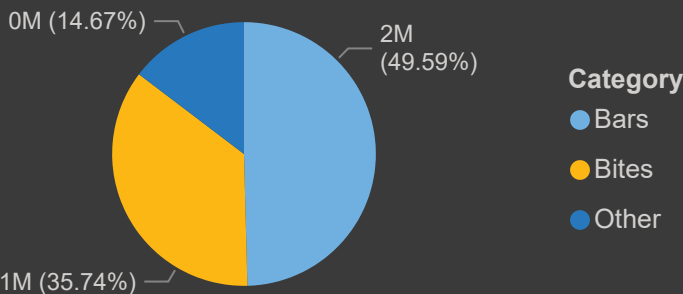


\$46M
Total Amount

Total Amount by Geo



total boxes by Category



Product	Sum of Amount	friday amount 2	NZAUS sales
50% Dark Bites	1937565	\$404,208	\$699,734
70% Dark Bites	2012682	\$389,270	\$701,316
85% Dark Bars	2128140	\$385,007	\$686,028
99% Dark & Pure	2145192	\$334,201	\$714,175
After Nines	2174172	\$480,683	\$752,304
Almond Choco	2021208	\$464,037	\$622,223
Baker's Choco Chips	1918392	\$511,525	\$635,887
Caramel Stuffed Bars	2142966	\$418,516	\$694,533
Choco Coated Almonds	2078027	\$468,020	\$767,515
Drinking Coco	2047969	\$382,970	\$737,492
Eclairs	2002931	\$376,082	\$598,157
Fruit & Nut Bars	2064153	\$360,374	\$712,047
Manuka Honey Choco	2027221	\$394,996	\$697,081
Milk Bars	2160984	\$523,845	\$789,418
Mint Chip Choco	2024071	\$426,328	\$686,763
Orange Choco	2162601	\$356,356	\$659,141
Organic Choco Syrup	2127811	\$413,063	\$685,433
Peanut Butter Cubes	2265410	\$396,753	\$750,834
Raspberry Choco	2117052	\$508,123	\$808,885
Smooth Sliky Salty	2315012	\$490,147	\$805,966
Spicy Special Slims	2168138	\$406,371	\$748,419
White Choc	2045190	\$436,681	\$757,701
Total	46086887	\$9,327,556	\$15,711,052