



DEADBEEF

User Manual

Version:	0.0
Build #:	5
Build date:	2018-01-01

Preface

--

Within this document, the following keywords and symbols are used to emphasise certain information:

!

Information on limitations of the software, background knowledge, and user interactions that may damage existing files on the computer.

i

Insightful information on how to use *DEADBEEF* to its full potential.






Known bug or issue that must be worked around.

Contents

1	Shortcuts	1
2	Command line interface	2

1 Shortcuts

Table 1: DEADBEEF shortcuts

	Name	Shortcut	Description
	About	Shift+F1	displays version information
	Documentation	F1	opens the documentation
	toggle log	Ctrl+L	opens / closes the log window

2 Command line interface

usage: DEADBEEF.py [-h] [—logfile LOGFILE]

Args that start with '—' (eg. —logfile) can also be set in a config file (DEADBEEF.ini). Config file syntax allows: key=value, flag=true, stuff=[a,b,c] (for details, see syntax at <https://goo.gl/R74nmi>). If an arg is specified in more than one place, then commandline values override config file values which override defaults.

optional arguments:

—h, —help show this help message and exit
—logfile LOGFILE logfile name.

List of Figures