

Crypto Coins Analysis & Forecasting

High
68.93K

Low
66K

Close
67.80K

Open
67.80K

BTC

Cardano

DOGE

ETH

SOLANA

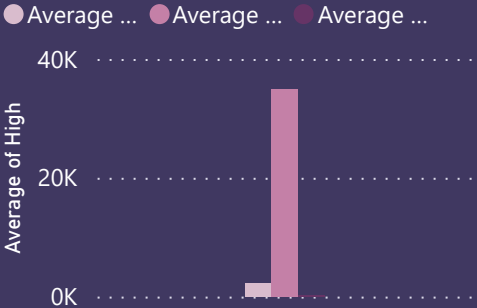
USDC

USDT

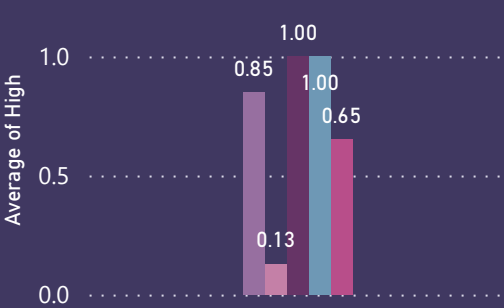
XRP

Help

Average of High BTC vs ETH



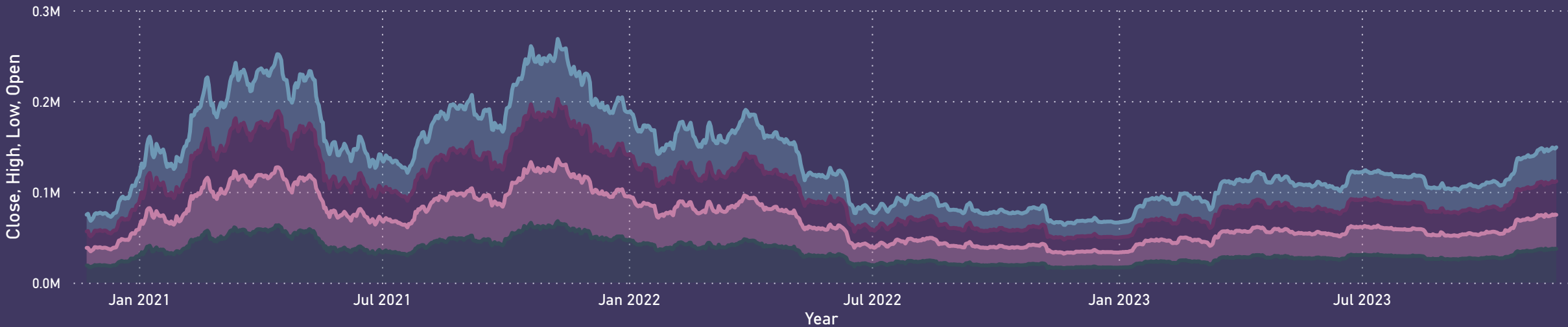
Average of all Highs per Coin



Close and High by Date

37.25K!
Goal: 37.54K (-0.78%)

Close High Low Open





ADA Cardano

AVAX Avalanche

BNB BNB

BTC Bitcoin

ETH Ethereum

OKB OKB

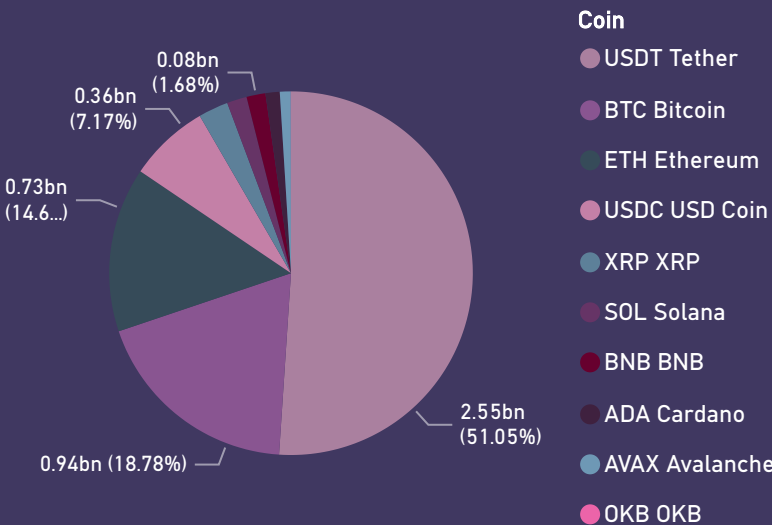
SOL Solana

USDC USD Coin

USDT Tether

XRP XRP

Sum of Liquidity 2% by Coin



2/25/2024 2:34:20 AM

RealTimeClock

Sum of 1h	Sum of All-time High	Sum of 24h	Coin	Sum of Liquidity 2%	Sum of Market Cap	Sum of Price	Rank
0.00	68,780.77	0.01	BTC Bitcoin	937,010,000.00	820,450,000,000.00	41,928.90	1
0.00	4,861.29	0.00	ETH Ethereum	730,610,000.00	264,830,000,000.00	2,233.76	2
0.01	691.56	0.06	BNB BNB	83,812,000.00	38,268,000,000.00	253.31	4
0.00	259.84	0.04	SOL Solana	88,383,000.00	30,307,000,000.00	71.10	6
0.01	64.45	0.00	OKB OKB	628,340.00	13,281,000,000.00	57.79	10
0.01	146.47	0.19	AVAX Avalanche	48,573,000.00	15,036,000,000.00	41.11	9
0.00	1.08	0.00	USDT Tether	2,547,400,000.00	90,584,000,000.00	1.00	3
0.00	1.09	0.00	USDC USD Coin	357,860,000.00	24,145,000,000.00	1.00	7
0.00	3.92	0.00	XRP XRP	132,760,000.00	33,740,000,000.00	0.63	5
0.01	3.09	0.06	ADA Cardano	63,221,000.00	21,391,000,000.00	0.59	8
0.03	74,813.56	0.37		4,990,257,340.00	1,352,032,000,000.00	44,589.18	

Sum of Market Cap

1.35T

Sum of Volume 24h

109.23...

Sum of Liquidity 2%

4.99bn

Sum of Price

44.59K

Sum of All-time High

74.81K

68780.77 - BTC Bitcoin

Max All-time High

2/25/2024 2:34:20 AM

RealTimeClock

2547400000 - USDT Tether

Max Liquidity 2%

41928.9 - BTC Bitcoin

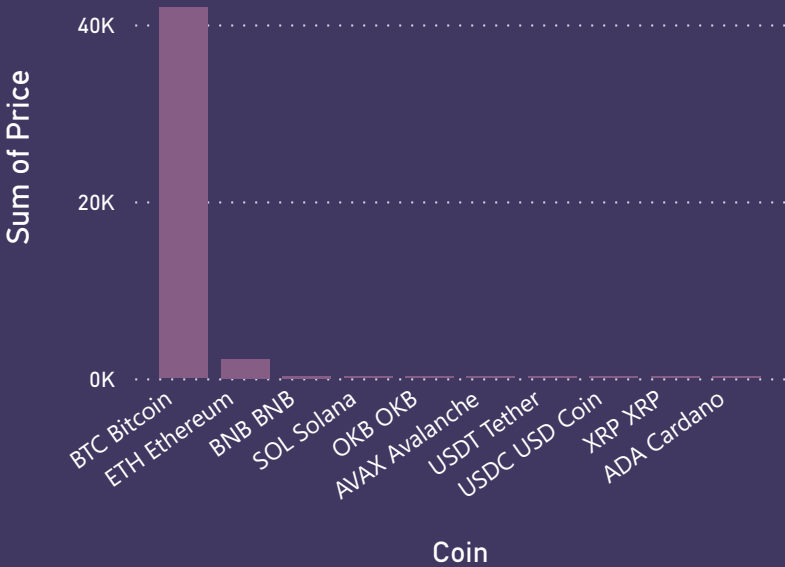
Max Price

58880000000 - USDT Tether

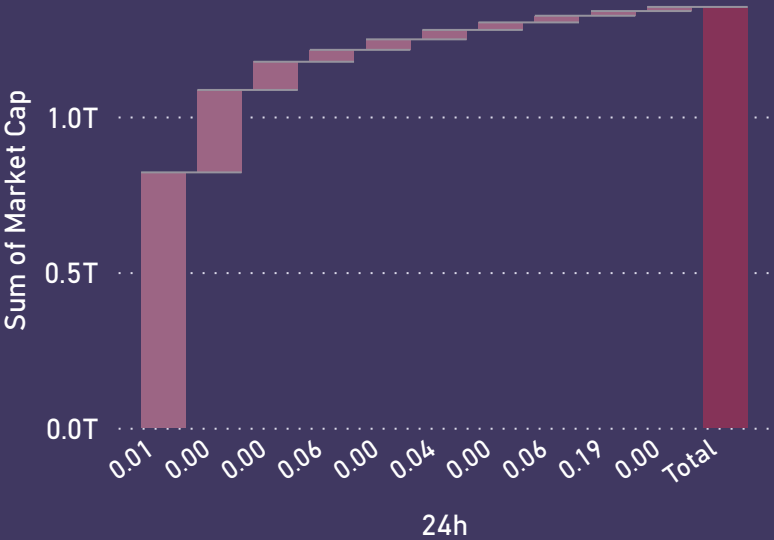
Max Volume 24h

820450000000 - BTC Bitcoin

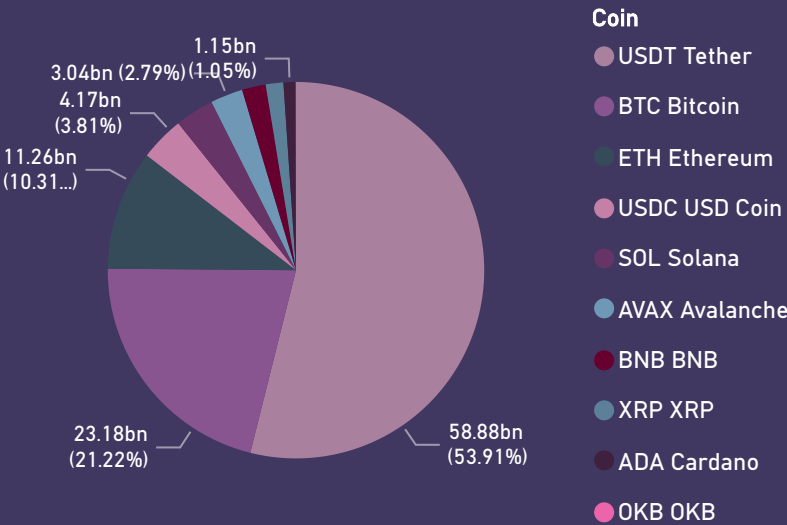
Max Market Cap



● Increase ● Decrease ● Total



Sum of Volume 24h by Coin



Sum of 1h by Coin

