



Ask a question about your data



Try one of these to get started

show customers

sort customers by city

what is the average product price

most recent sale

count customers over time

total order total over time

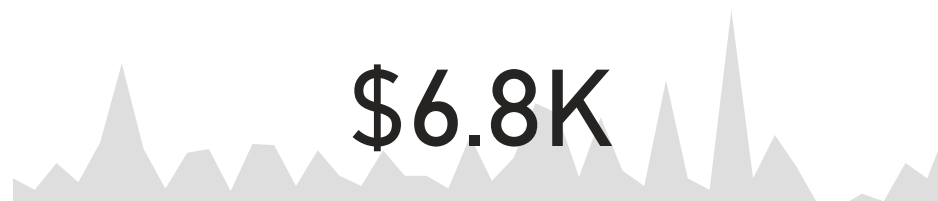
customers sorted by due date

total product price over time

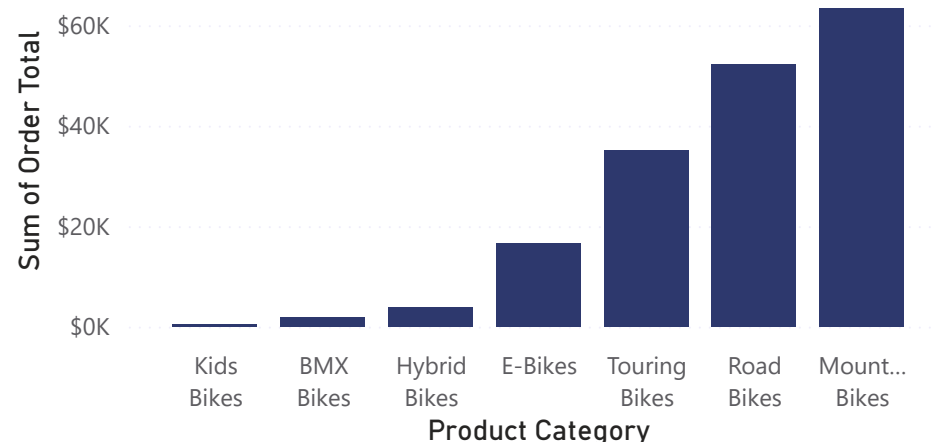
top customers by order quantity

average order total for each state code

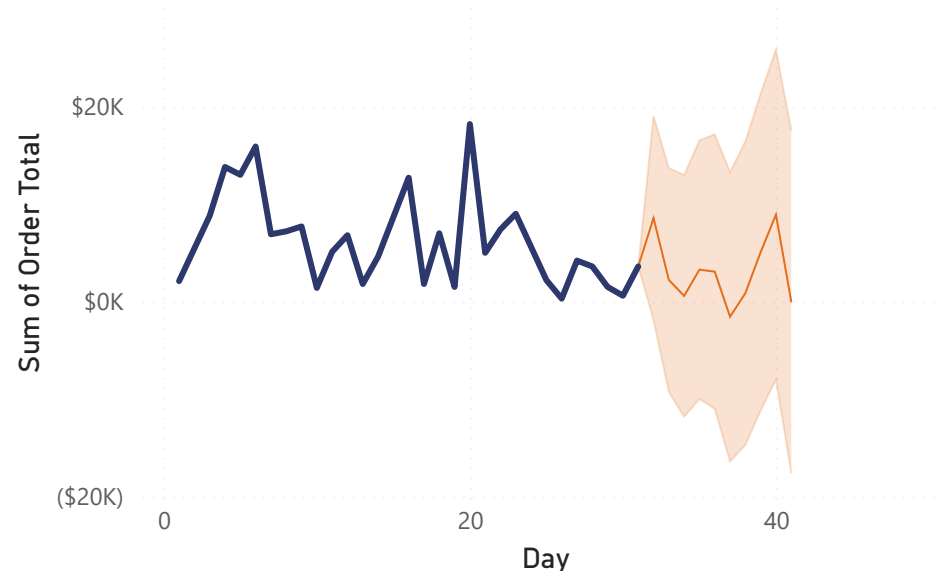
Sum of Order Total by OrderDate



Sum Of Order Totals By Product Catagories



Sum of Order Total by Day



Count of Customer ID by OrderDate

48

Count of City by OrderDate

14

Product ID	Product Name	Order ID	Order Status	Sum of Order Total
1001	TrailBlazer 1000	2001	Shipped	\$2,400
1002	TrailBlazer 2000	2002	Processing	\$3,000
1003	SpeedMaster 1000	2003	Cancelled	\$5,400
1004	SpeedMaster 2000	2004	Shipped	\$6,300
1005	Explorer 1000	2005	Processing	\$7,800
1006	Explorer 2000	2006	Shipped	\$3,200
1007	GravityMaster 1000	2007	Shipped	\$8,800
1008	GravityMaster 2000	2008	Processing	\$2,500
1021	Pathfinder 1000	2021	Shipped	\$2,200
1022	Pathfinder 2000	2022	Processing	\$1,400
1023	Voyager 1000	2023	Cancelled	\$5,100
1024	Voyager 2000	2024	Shipped	\$2,000
1025	Adventurer 1000	2025	Processing	\$3,000
1026	Adventurer 2000	2026	Shipped	\$3,600
1027	EnduroMaster 1000	2027	Shipped	\$9,200
1028	EnduroMaster 2000	2028	Processing	\$5,200
1041	FatTrail 1000	2041	Shipped	\$2,600
1042	FatTrail 2000	2042	Processing	\$1,600
1043	CrossRider 1000	2043	Cancelled	\$5,700
1044	CrossRider 2000	2044	Shipped	\$2,200
1045	DuoExplorer 1000	2045	Processing	\$4,000
Total				\$173,700