



REVENUE
\$6,813,330



COST
\$11,442,401



ORDERS
36162

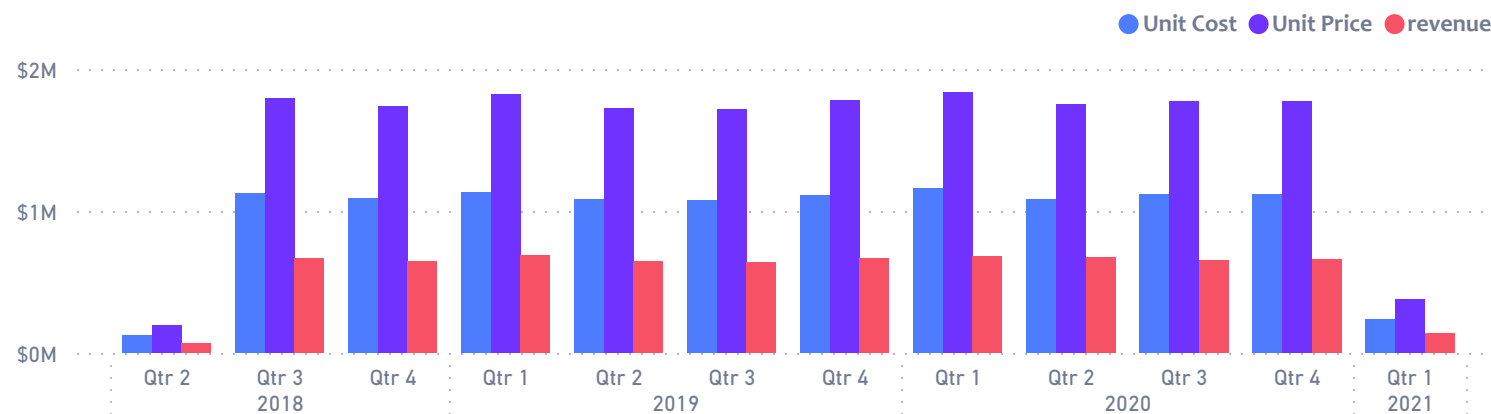


CUSTOMERS
203427

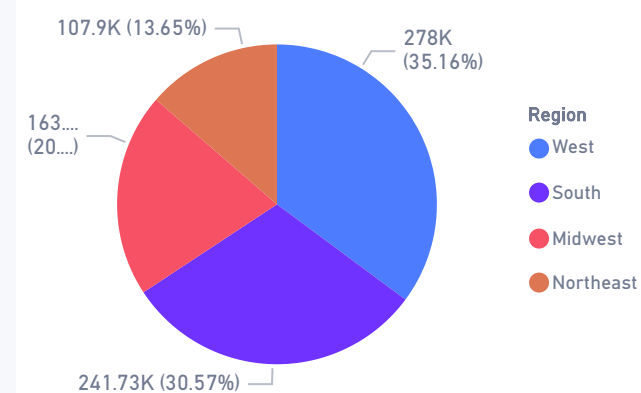


QUANTITY
37,873

sales preformans



Revenue by Region



Slicer Panel

SLICER

MONTHS

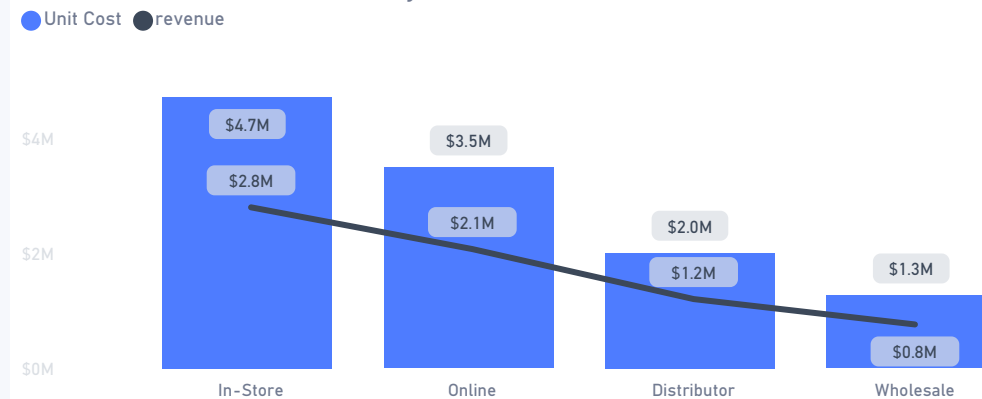
2018 2019 2020 2021 All

QORTERS

REGION

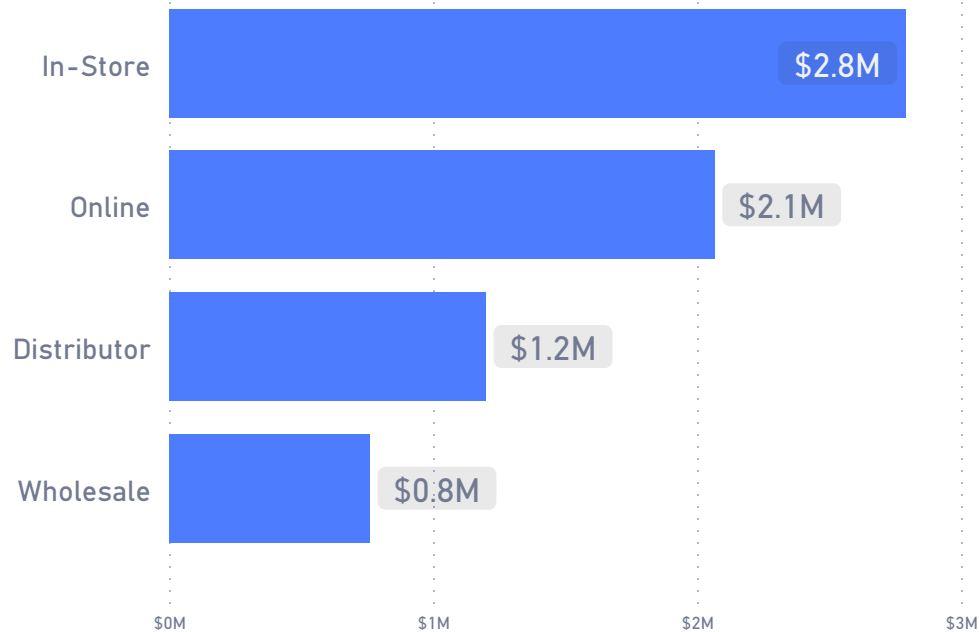
Qtr 1 Qtr 2 Qtr 3 Qtr 4 Midwest Northeast South West

Unit Cost and revenue by Sales Channel

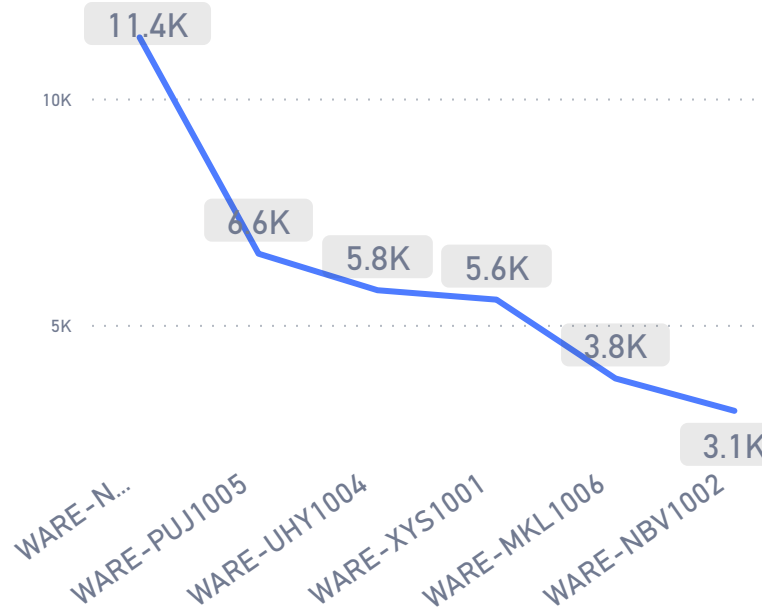




Revenue by sales Channel



Orders Quantity by Warehouse



REVENUE



\$6,813,330

COST



\$11,442,401

orders information

OrderNumber	_CustomerID	Customer Names	Sales Team	Region	State	Month	Day	Product Name	_ProductID	County	City Name
SO - 0001000	27	Wuxi Group	Jonathan Hawkins	South	Florida	October	3	Clocks	36	Hernando County	Spring Hill
SO - 0001001	46	U.S. Ltd	Paul Holmes	South	Florida	September	22	Bean Bags	42	Alachua County	Gainesville
SO - 0001002	28	Dharma Ltd	Joe Price	West	Washington	September	24	Candles	26	King County	Renton
SO - 0001003	48	Fenwal, Corp	Joe Price	Midwest	Michigan	October	2	Bean Bags	42	Washtenaw County	Ann Arbor
SO - 0001004	39	Victory Ltd	Joshua Ryan	Midwest	Kansas	September	19	Wall Coverings	30	Wyandotte County	Kansas City
SO - 0001005	21	Ohio	Frank Brown	West	California	October	11	Cookware	1	Riverside County	Moreno Valley