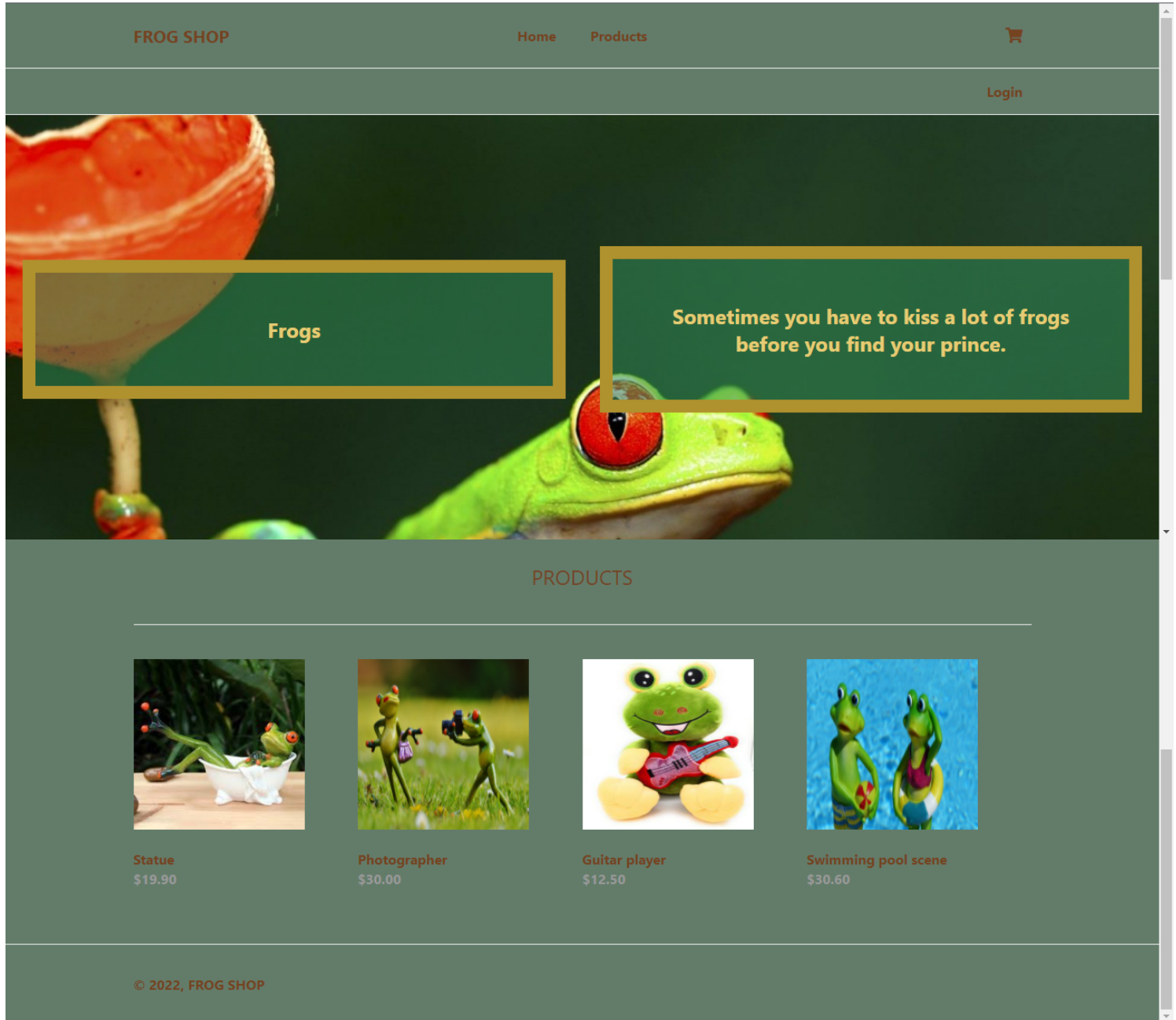


# FROG SHOP

## E-shop



home.php

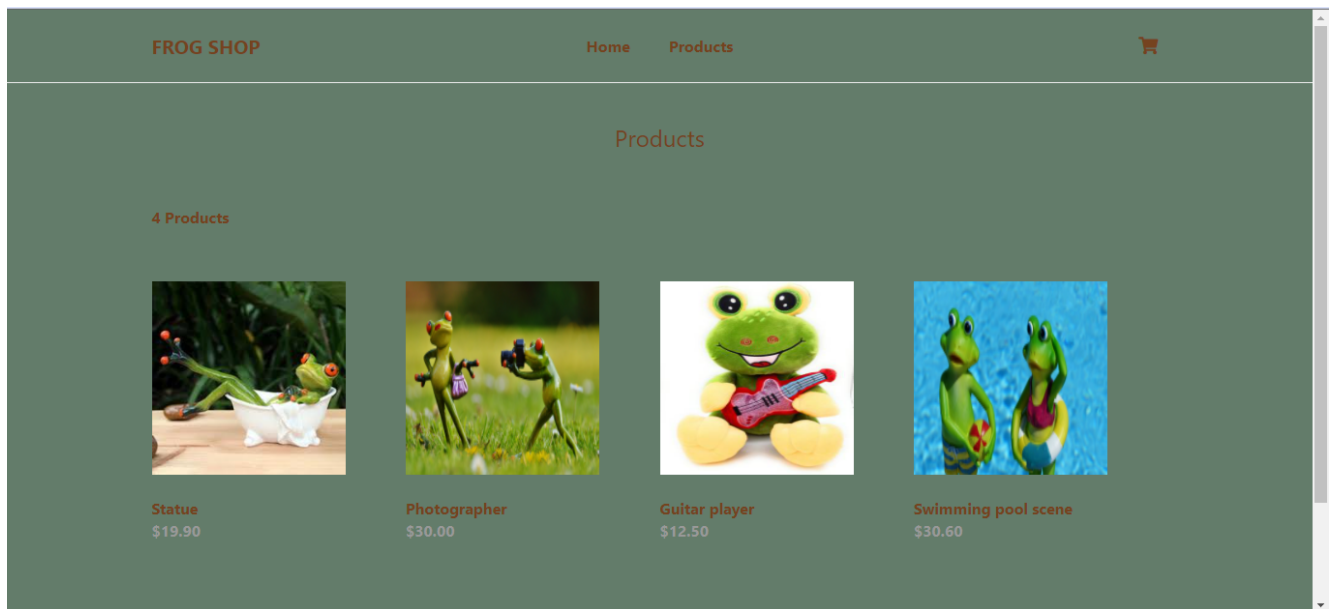
This e-shop sells decoration products related to frogs. The image above is the main page, the first view clients have when they access the web. When not usual clients access the page, they will see the “Login” button. Otherwise we would see the “Logout” option when users are logged in.

Moreover, when we click the so-called “Home” button, we see this page again.

## PRODUCTS:

*products.php*

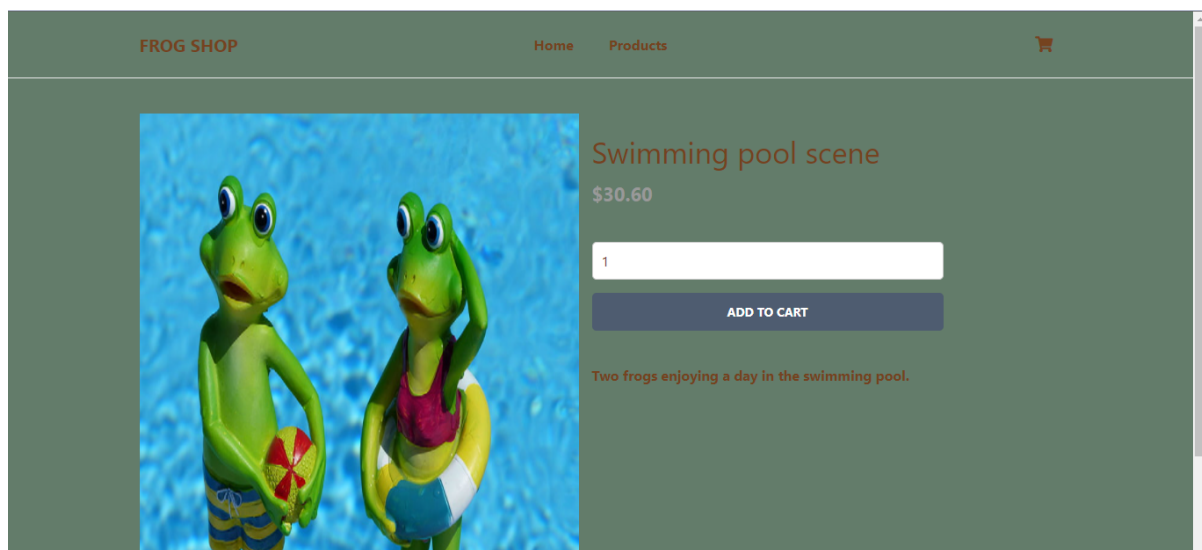
The next page displays the products available, right now there are only four. If there were more, four would be displayed in the home page, and every item would be in the products page (this one).



## PRODUCT:

*product.php*

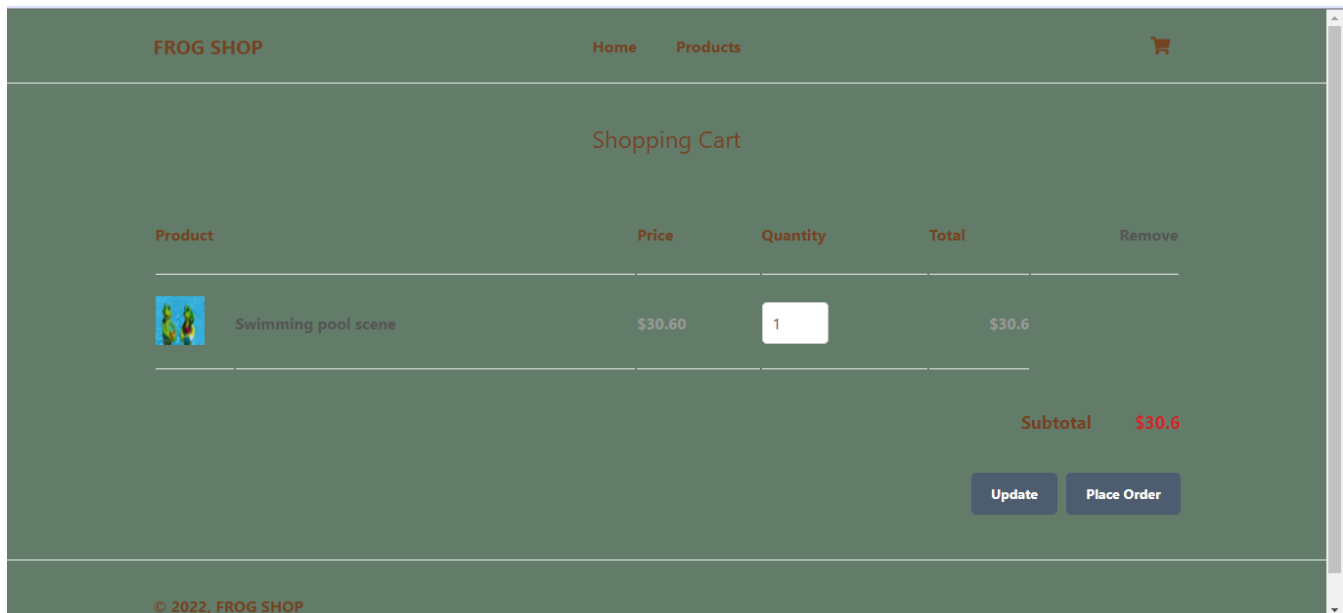
When you click on one of the products, it goes to the product page where you can see the product bigger and are able to add it to the shopping cart.




## CART:

*cart.php*

This section simply displays the products selected to buy. We can change the quantity of items we want to buy; for example two statues of a frog bathing instead of one (clicking then after the “Update” button), or click the “remove” option to delete an item from the shopping cart.



The screenshot shows the 'Shopping Cart' page of 'FROG SHOP'. The header includes the shop name, navigation links for 'Home' and 'Products', and a shopping cart icon. The main content area is titled 'Shopping Cart' and contains a table with the following items:

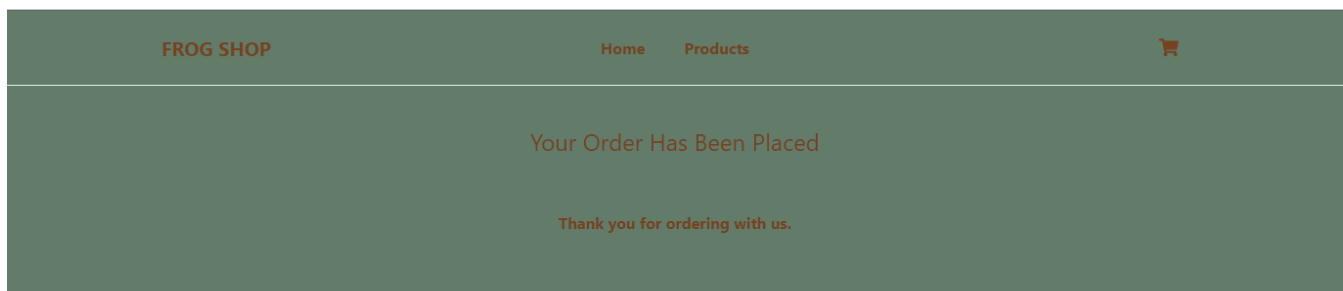
Product	Price	Quantity	Total	Remove
 Swimming pool scene	\$30.60	1	\$30.6	

Below the table, the subtotal is shown as '\$30.6' in red. At the bottom right, there are two buttons: 'Update' and 'Place Order'. The footer contains the copyright notice '© 2022, FROG SHOP'.

## FINAL ORDER:

*finalorder.php*

When a user clicks the “Place Order” option, a message will appear indicating that everything has been done correctly.



## LOG IN:

*login.php*

On the other hand, when a person that hasn't logged in clicks on the "Place Order" option, the page automatically redirects them to the Login page. Just introducing the username and the password would be enough. There's also the "Sign up now" option that redirects you to the register page.

FROG SHOP Home Products

Login

Username  
Mary\_Shadow

Password  
\*\*\*\*\*

Login  
Don't have an account? [Sign up now.](#)

## REGISTER:

*register.php*

This page let's the client register in the system by introducing just a password and a username. Checks if the username is taken, and that the password is at least six characters long.

FROG SHOP Home Products

Sign up

Username

Password

Confirm Password

Submit Reset  
Already have an account? [Login here.](#)

## OTHER:

Apart from the main image of the webpage, there are also other aspects worth mentioning in the code.

*index.php* : Connects to the database for the products table and redirects to the home page.

*config.php*: Connects to the database for the user information.

*templates.php*: Includes two templates that are displayed on every page. The header template for the main icons, and the footer template with the year and the shop name.

*logout.php*: Simply includes the logout code.

*style.css*: The cascading style sheet.