

DOA Completion Report 2021

Report Date: 20 Oct 2021

20.65K

Total TM Staff

100.00%

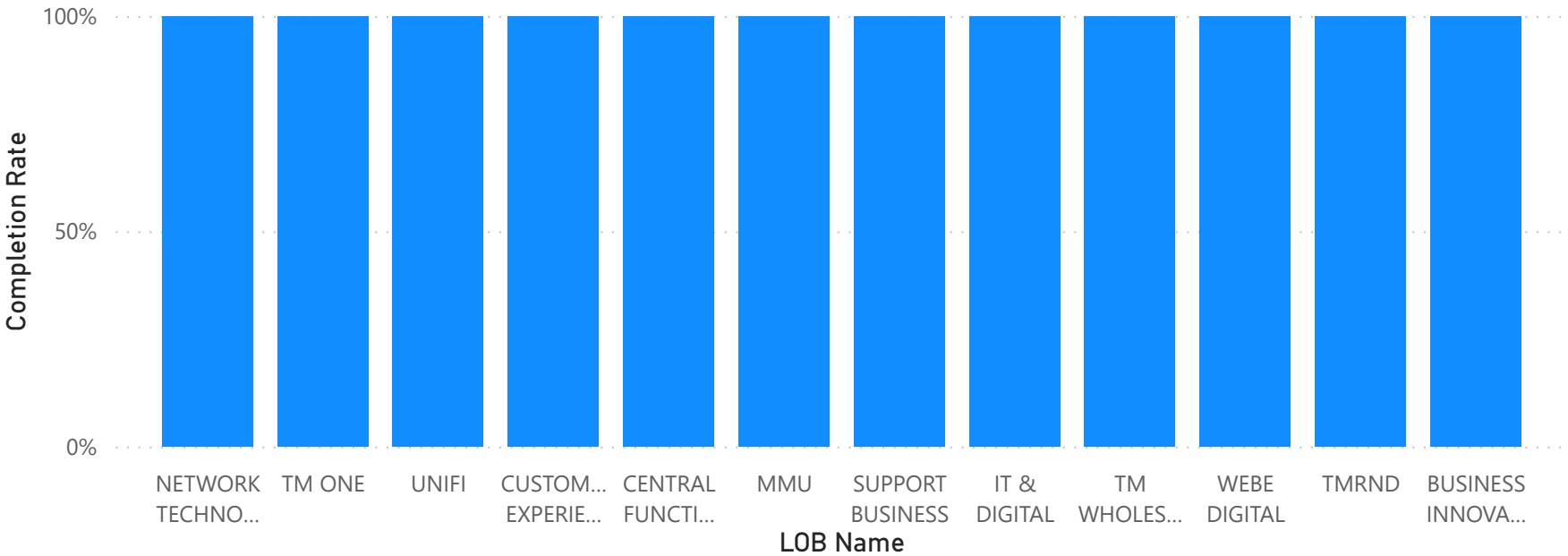
% DOA Completion




LOBs	# Complete	Total	% DOA Completion
⊕ BUSINESS INNOVATION	99	99	100.00%
⊕ CENTRAL FUNCTION	1428	1428	100.00%
⊕ CUSTOMER EXPERIENCE	1632	1632	100.00%
⊕ IT & DIGITAL	652	652	100.00%
⊕ MMU	1347	1347	100.00%
⊕ NETWORK TECHNOLOGY	7529	7529	100.00%
⊕ SUPPORT BUSINESS	1097	1097	100.00%
⊕ TM ONE	3692	3692	100.00%
⊕ TM WHOLESALE	614	614	100.00%
⊕ TMRND	306	306	100.00%
⊕ UNIFI	1801	1801	100.00%
⊕ WEBE DIGITAL	451	451	100.00%
Total	20648	20648	100.00%

DOA Completion by LOBs

DOA Completion ● Complete



Overview DOA Completion Statistic

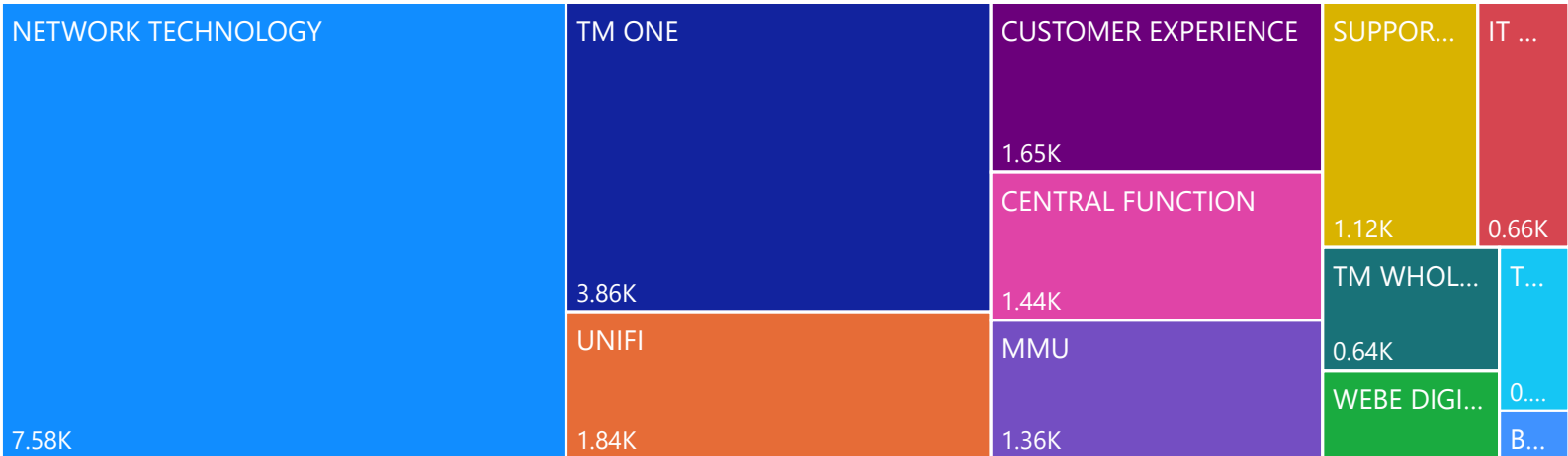


20.65K (100%)

DOA Completion

● Complete

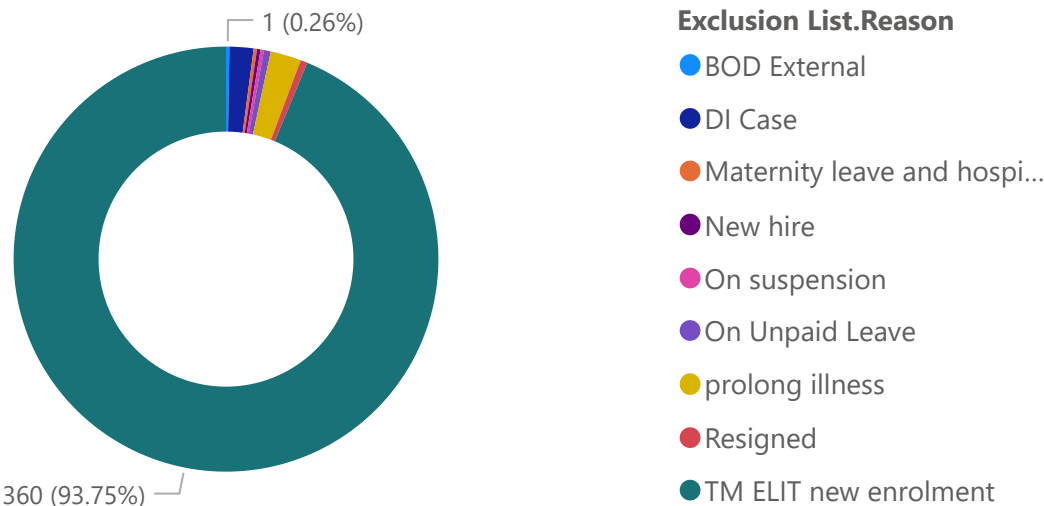
Population Size by LOBs



Exclusion Report 2021

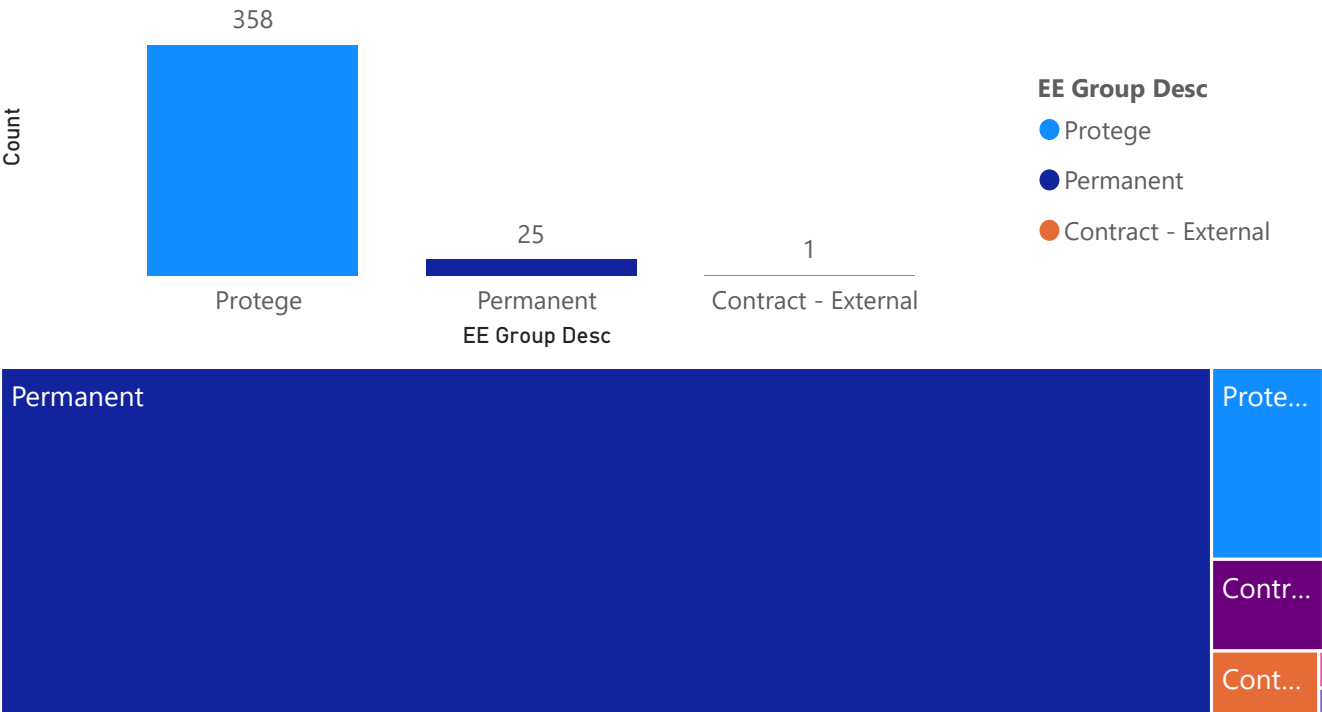
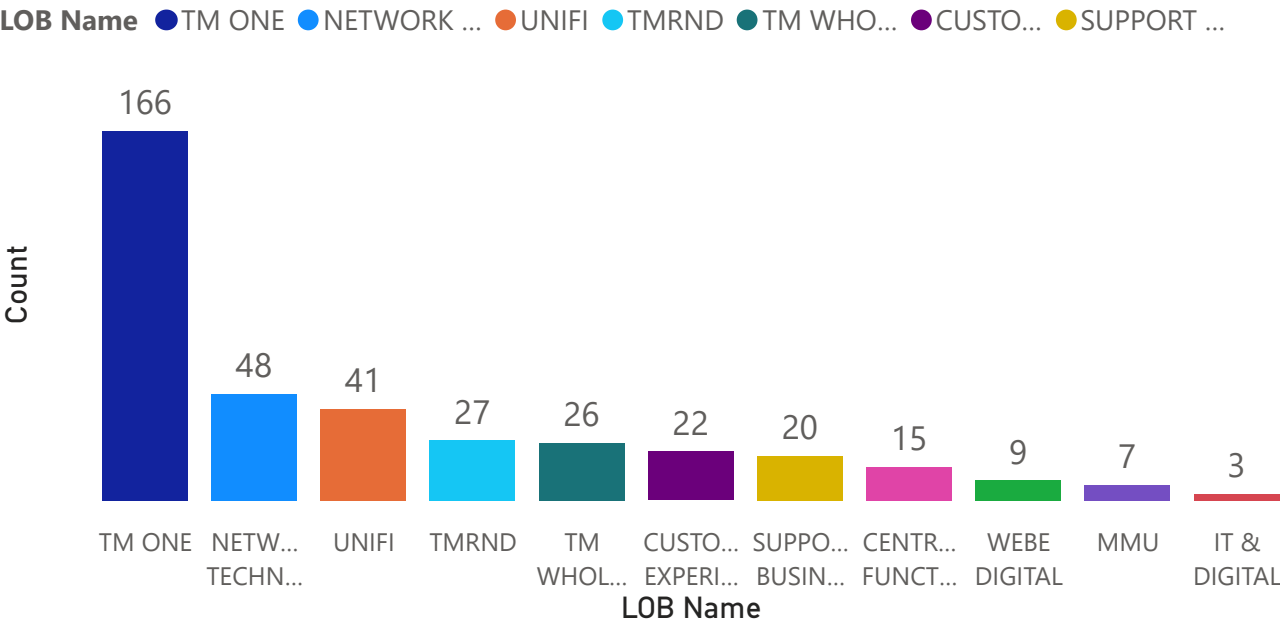


Exclusion List by Reason



Exclusion List.Reason	Count of Exclusion List.Tag
TM ELIT new enrolment	360
prolong illness	9
DI Case	7
On Unpaid Leave	2
Resigned	2
BOD External	1
Maternity leave and hospitalization due to covid	1
New hire	1
On suspension	1
Total	384

Exclusion List by LOB Name

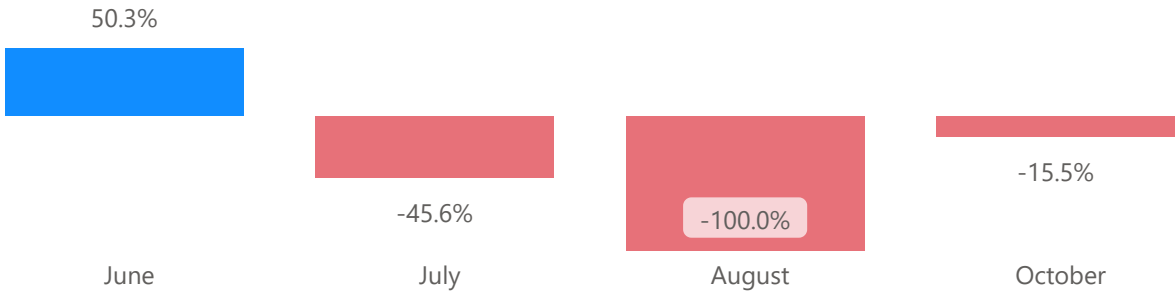


HCBD Performance - Awareness & Communication

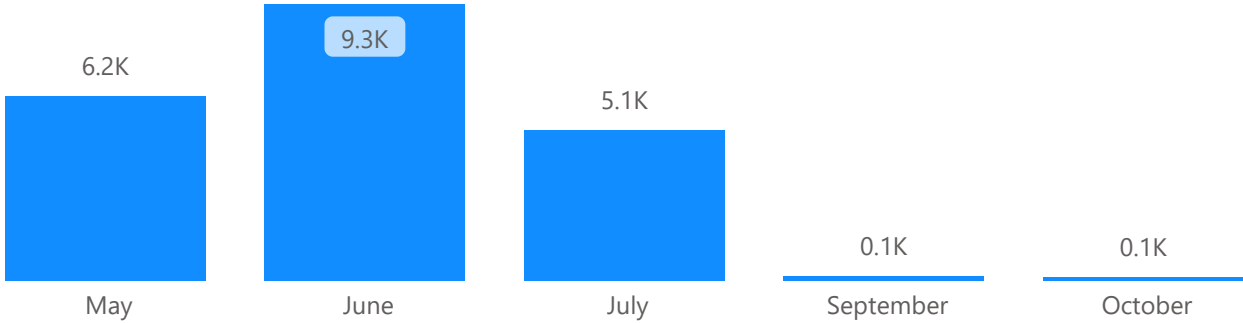


Month	Count_Employee	Previous Month_CEmployee	MOM Completion %
May	6172		
June	9277	6172	50.3%
July	5050	9277	-45.6%
August		5050	-100.0%
September	142		
October	120	142	-15.5%
Total	20761	20641	0.6%

Trend Monthly Completion %



Count of DOA Completion



LOB Name

BUSINESS INNOVATION	CUSTOMER EXPERIENCE	MMU	SUPPORT BUSINESS	TM WHOLESALE	UNIFI
CENTRAL FUNCTION	IT & DIGITAL	NETWORK TECHNOLOGY	TM ONE	TMRND	WEBE DIGITAL