

HR Analytics Dashboard

Department

Human Resources

Research & Development

Sales

EducationField

Human Resources

Life Sciences

Marketing

Medical

Other

Technical Degree

Existing Total Employees

1233

Avg Service Length

7

Employee Attrition

237

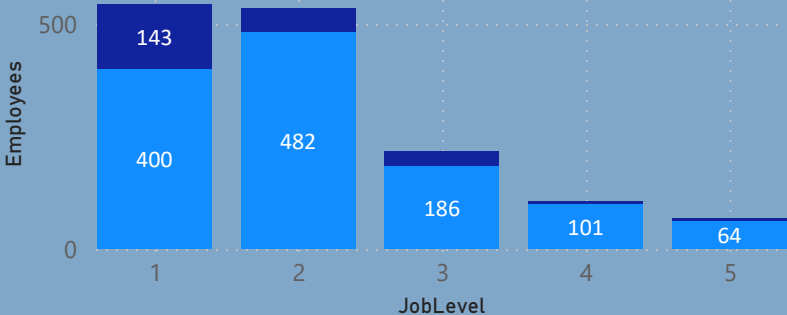
Attrition %

16.12%

Job Level-wise Attrition

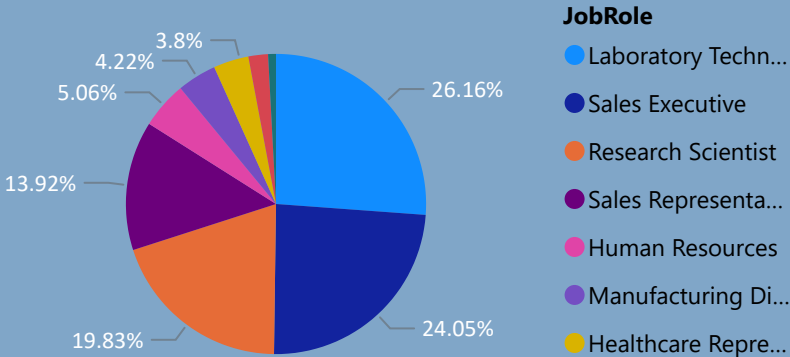
Attrition

No Yes

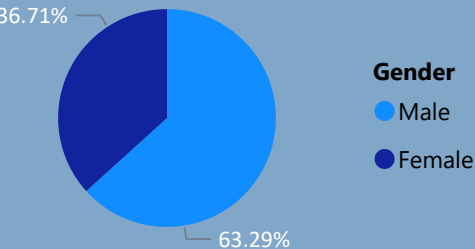


JobRole	1	2	3	4	Total
Healthcare Representative	26	19	43	43	131
Human Resources	10	16	13	13	52
Laboratory Technician	56	48	75	80	259
Manager	21	21	27	33	102
Manufacturing Director	26	32	49	38	145
Research Director	15	16	27	22	80
Research Scientist	54	53	90	95	292
Sales Executive	69	54	91	112	326
Sales Representative	12	21	27	23	83

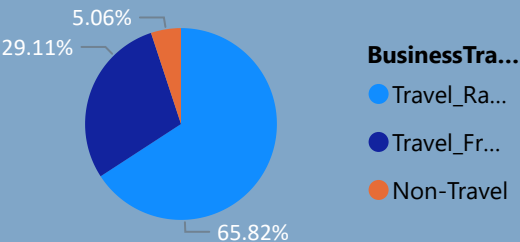
Employee Attrition by JobRole



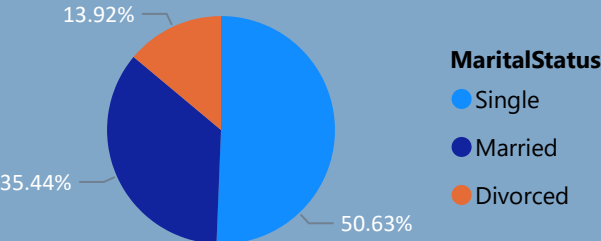
Employee Attrition by Gender



Employee Attrition by BusinessTravel



Employee Attrition by MaritalStatus



Employee Attrition by OverTime

