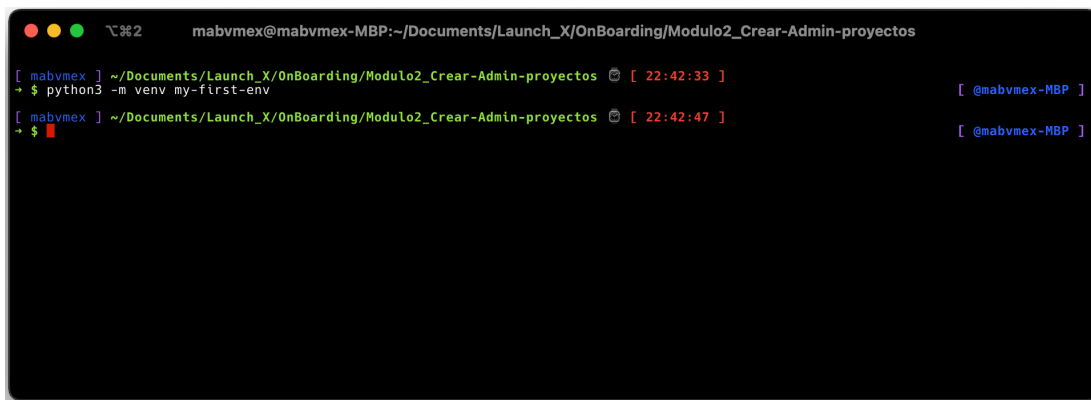


# Evidencia de kata correspondiente al módulo 02 - Onboarding - LaunchX

Miguel Ángel Barrera  
launchx04647@innovaccion.mx  
ID: 4998

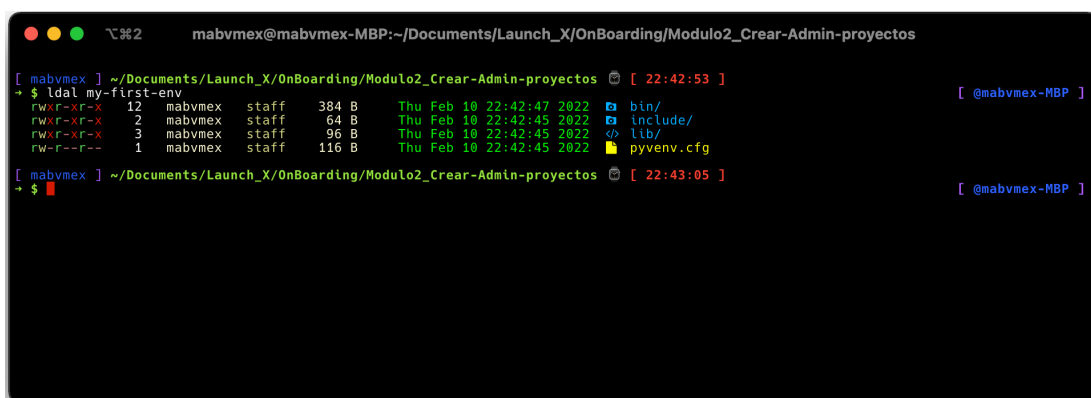
## Ejercicio - Crear un paquete.

1. You have to create a virtual environment, use the command: **venv: \$ python3 -m venv my-first-env**



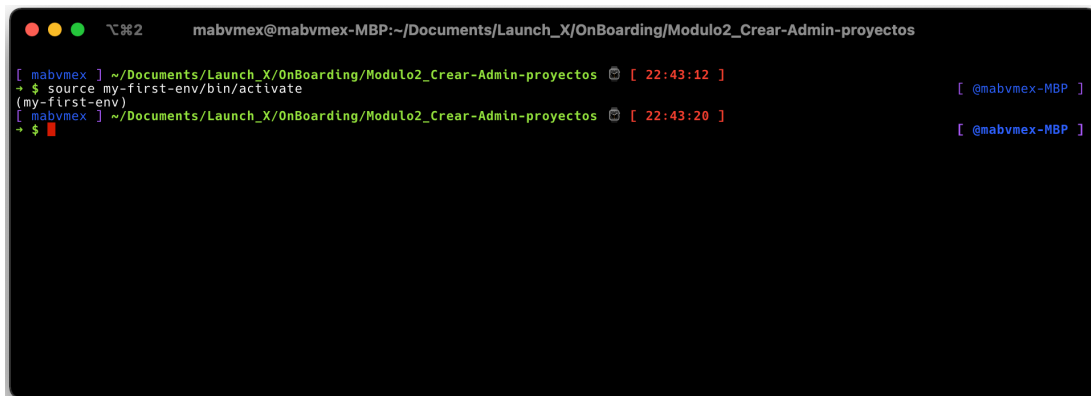
```
mabvmex@mabvmex-MBP:~/Documents/Launch_X/OnBoarding/Modulo2_Crear-Admin-proyectos
[mabvmex] ~/Documents/Launch_X/OnBoarding/Modulo2_Crear-Admin-proyectos [ 22:42:33 ]
→ $ python3 -m venv my-first-env [ @mabvmex-MBP ]
[mabvmex] ~/Documents/Launch_X/OnBoarding/Modulo2_Crear-Admin-proyectos [ 22:42:47 ]
→ $ [ @mabvmex-MBP ]
```

- 1.1. The directory **my-first-env** will be created. You can confirm the content of it. You will find the **pyenv.cfg** file and the **bin**, **include** and **lib** directories



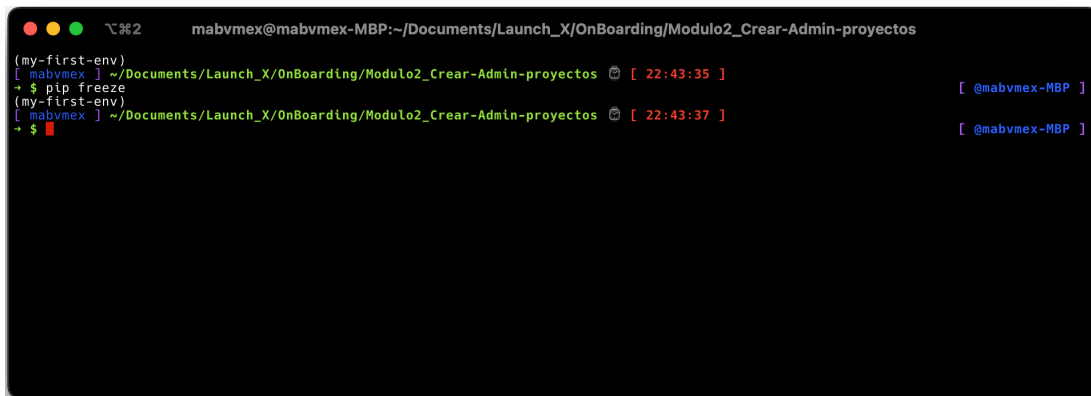
```
mabvmex@mabvmex-MBP:~/Documents/Launch_X/OnBoarding/Modulo2_Crear-Admin-proyectos
[mabvmex] ~/Documents/Launch_X/OnBoarding/Modulo2_Crear-Admin-proyectos [ 22:42:53 ]
→ $ ls -la my-first-env [ @mabvmex-MBP ]
-rwxr-xr-x 12 mabvmex staff 384 B Thu Feb 10 22:42:47 2022 bin/
-rwxr-xr-x 2 mabvmex staff 64 B Thu Feb 10 22:42:45 2022 include/
-rwxr-xr-x 3 mabvmex staff 96 B Thu Feb 10 22:42:45 2022 lib/
-rw-r--r-- 1 mabvmex staff 116 B Thu Feb 10 22:42:45 2022 pyenv.cfg
[mabvmex] ~/Documents/Launch_X/OnBoarding/Modulo2_Crear-Admin-proyectos [ 22:43:05 ]
→ $ [ @mabvmex-MBP ]
```

2. The next step is to **activate** the Python virtual environment, you use the command: **\$ source my-first-env/bin/activate** (for GNU/Linux and macOS). It will appear an indicator that confirms the env directory is activated: **(my-first-env)**



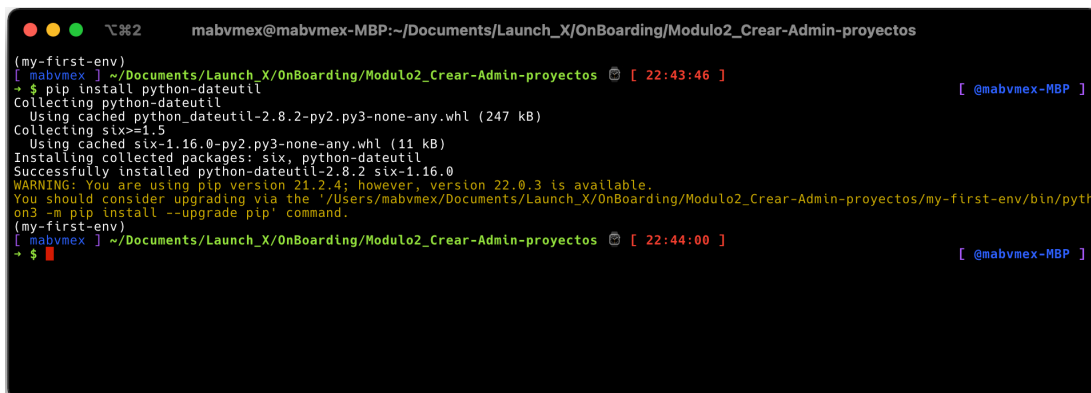
```
mabvmex@mabvmex-MBP:~/Documents/Launch_X/OnBoarding/Modulo2_Crear-Admin-proyectos
[ mabvmex ] ~/Documents/Launch_X/OnBoarding/Modulo2_Crear-Admin-proyectos [ 22:43:12 ]
+ $ source my-first-env/bin/activate [ @mabvmex-MBP ]
(my-first-env)
[ mabvmex ] ~/Documents/Launch_X/OnBoarding/Modulo2_Crear-Admin-proyectos [ 22:43:20 ]
+ $
```

3. The **pip freeze** command will show you the libraries or packages already installed in your **virtual env**. It won't show anything if there is none.



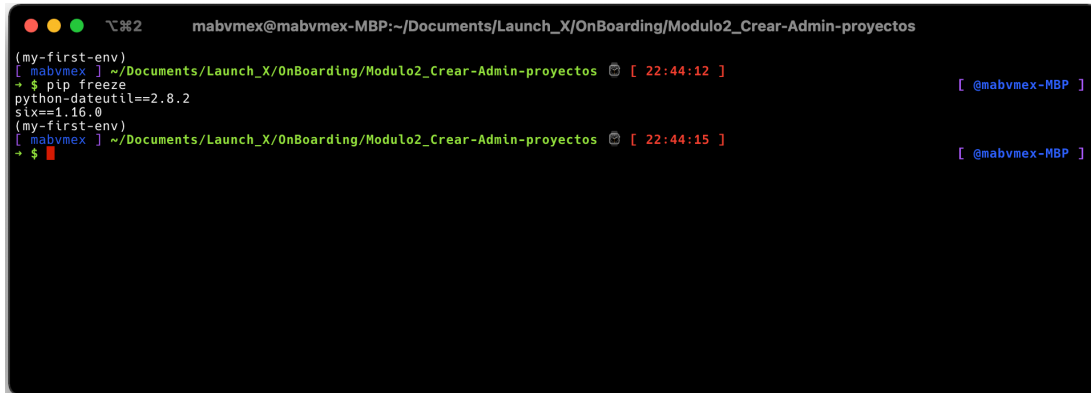
```
(my-first-env)
[ mabvmex ] ~/Documents/Launch_X/OnBoarding/Modulo2_Crear-Admin-proyectos [ 22:43:35 ]
+ $ pip freeze [ @mabvmex-MBP ]
(my-first-env)
[ mabvmex ] ~/Documents/Launch_X/OnBoarding/Modulo2_Crear-Admin-proyectos [ 22:43:37 ]
+ $
```

4. In order to install a library you will use the command **pip install your-Package: pip install python-dateutil**. When it's done you will see the message: *Successfully installed <name-of-the-package>*



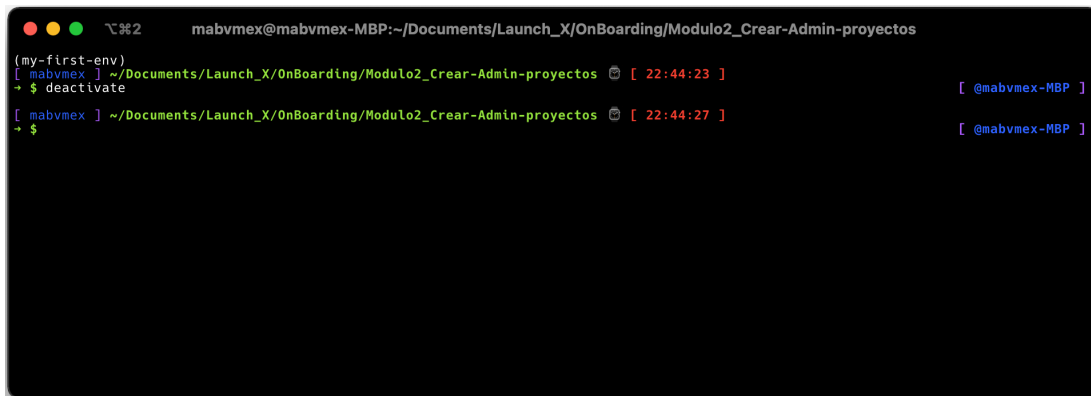
```
(my-first-env)
[ mabvmex ] ~/Documents/Launch_X/OnBoarding/Modulo2_Crear-Admin-proyectos [ 22:43:46 ]
+ $ pip install python-dateutil [ @mabvmex-MBP ]
Collecting python-dateutil
  Using cached python_dateutil-2.8.2-py2.py3-none-any.whl (247 kB)
Collecting six>=1.5
  Using cached six-1.16.0-py2.py3-none-any.whl (11 kB)
Installing collected packages: six, python-dateutil
Successfully installed python-dateutil-2.8.2 six-1.16.0
WARNING: You are using pip version 21.2.4; however, version 22.0.3 is available.
You should consider upgrading via the '/Users/mabvmex/Documents/Launch_X/OnBoarding/Modulo2_Crear-Admin-proyectos/my-first-env/bin/python3 -m pip install --upgrade pip' command.
(my-first-env)
[ mabvmex ] ~/Documents/Launch_X/OnBoarding/Modulo2_Crear-Admin-proyectos [ 22:44:00 ]
+ $ [ @mabvmex-MBP ]
```

5. Once you have installed a library or package, you will be able to see a list of them with the command ***pip freeze***



```
mabvmex@mabvmex-MBP:~/Documents/Launch_X/OnBoarding/Modulo2_Crear-Admin-proyectos
(my-first-env)
[mabvmex] ~/Documents/Launch_X/OnBoarding/Modulo2_Crear-Admin-proyectos [ 22:44:12 ]
→ $ pip freeze
python-dateutil==2.8.2
six==1.16.0
(my-first-env)
[mabvmex] ~/Documents/Launch_X/OnBoarding/Modulo2_Crear-Admin-proyectos [ 22:44:15 ]
→ $
```

6. Finally, you will have to stop the virtual environment with the command ***deactivate***. You will notice that the indicator ***(my-first-env)*** will disappear.



```
mabvmex@mabvmex-MBP:~/Documents/Launch_X/OnBoarding/Modulo2_Crear-Admin-proyectos
(my-first-env)
[mabvmex] ~/Documents/Launch_X/OnBoarding/Modulo2_Crear-Admin-proyectos [ 22:44:23 ]
→ $ deactivate
[mabvmex] ~/Documents/Launch_X/OnBoarding/Modulo2_Crear-Admin-proyectos [ 22:44:27 ]
→ $
```