

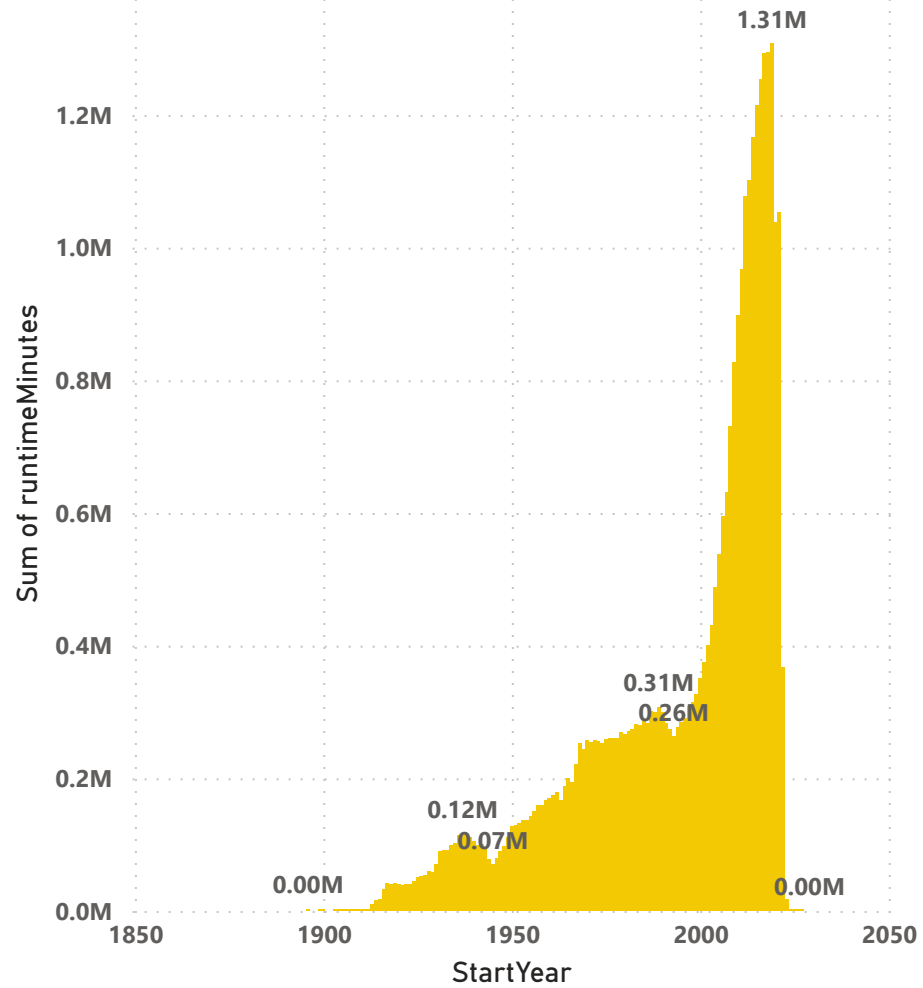
# IMDb

## TREND ANALYSIS

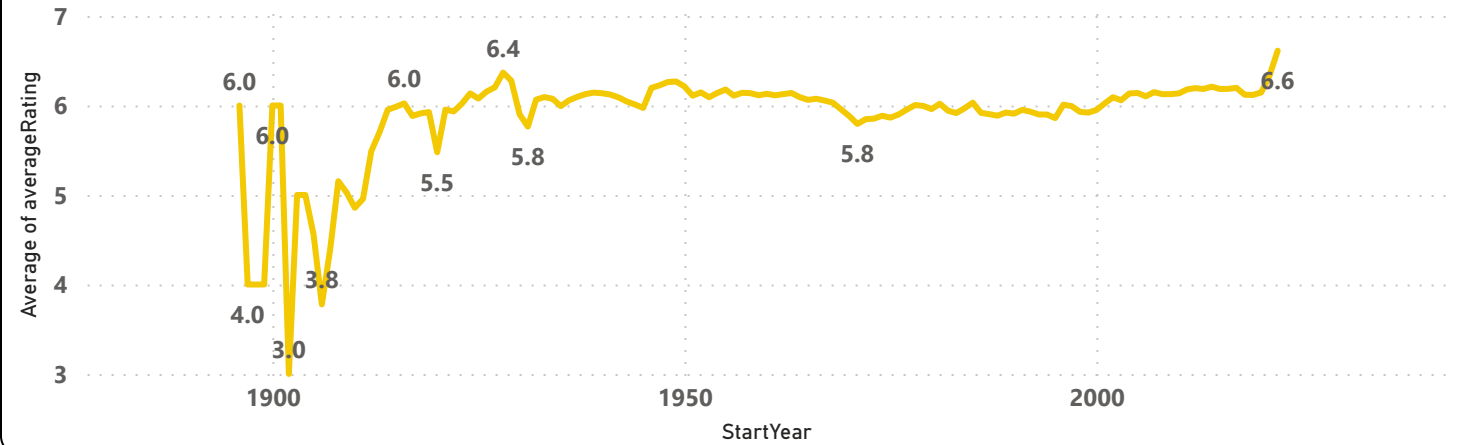
Release Year

All

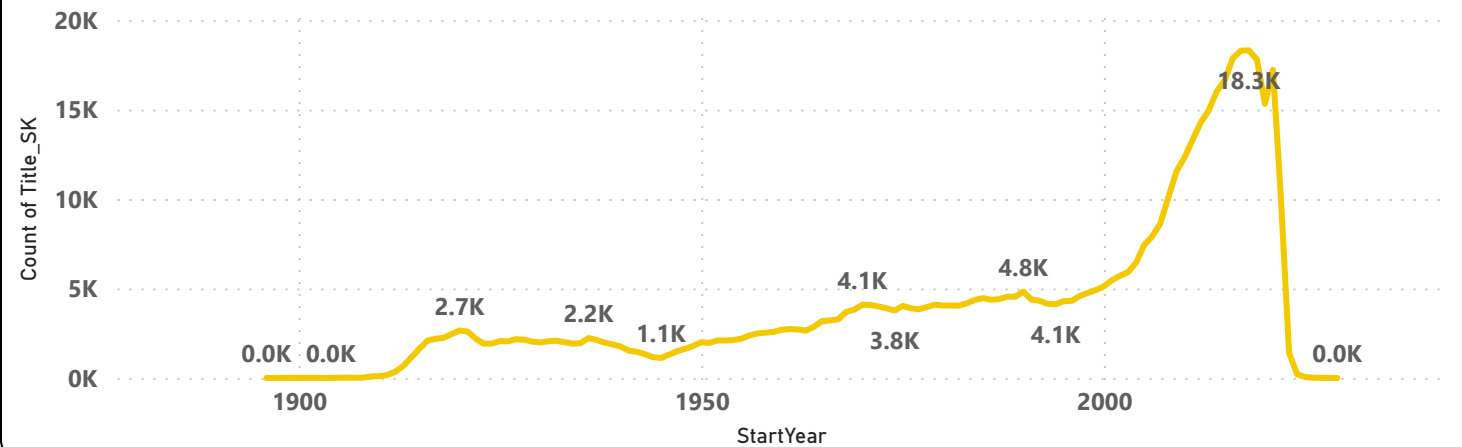
### RUNTIME TREND OVER YEARS



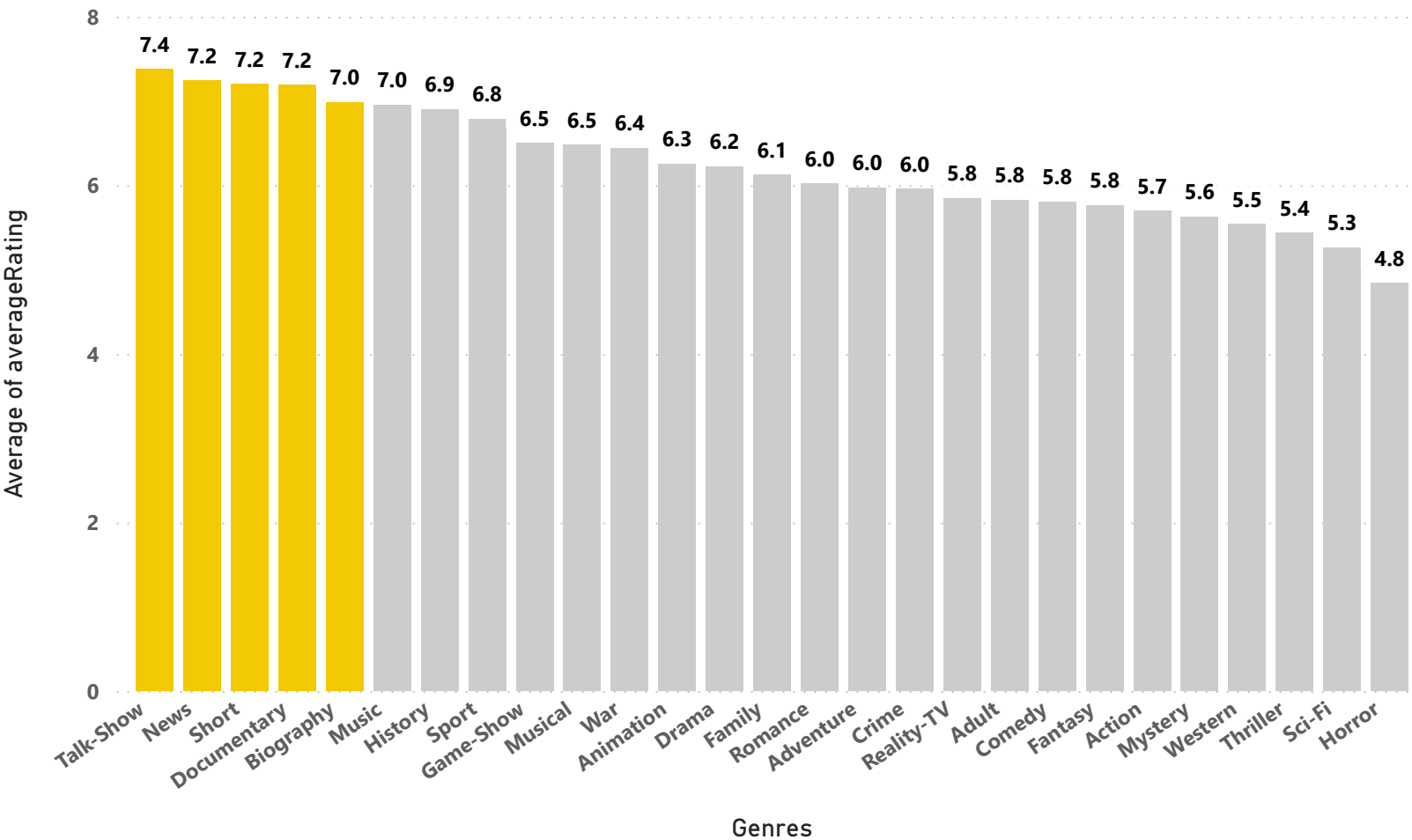
### AVERAGE RATING TREND OVER YEARS



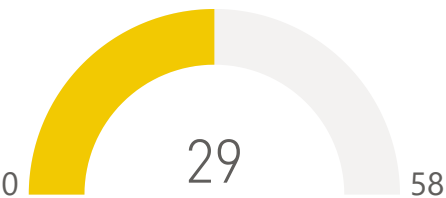
### MOVIE RELEASE TREND OVER YEARS



GENRE VS RATING OVER THE DECADE



TOTAL NUMBER OF GENRES



GENRE VS GROSS EARNINGS

Genres	Sum of Gross
Action	6090283475
Adventure	6090283475
Sci-Fi	3557064362
Fantasy	1614846113
Drama	1562451638

• At 7.38, the Talk-show had the highest Average of average rating and was 52.50% higher than Horror, which had the lowest Average of average rating at 4.84

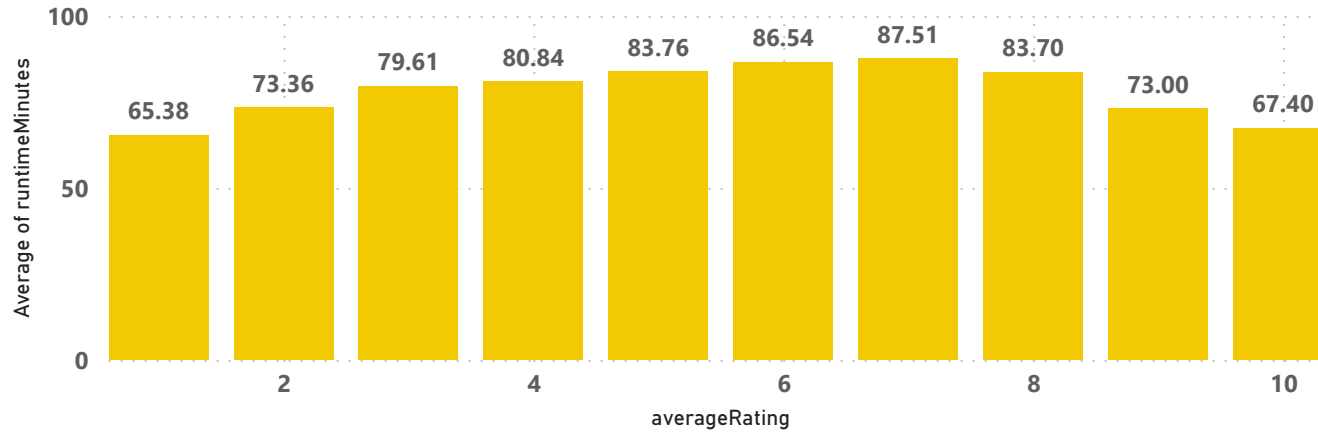
# IMDb

# PERFORMANCE METRICS

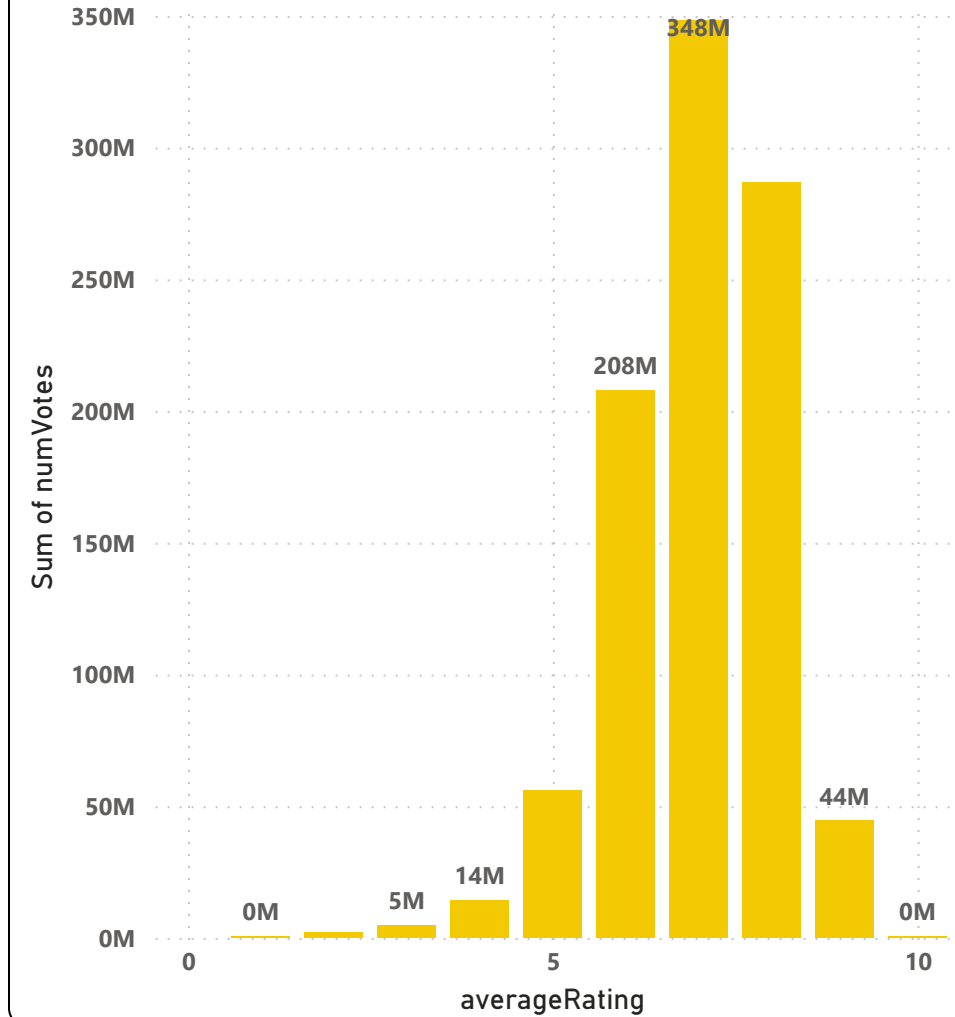
Release Year

All

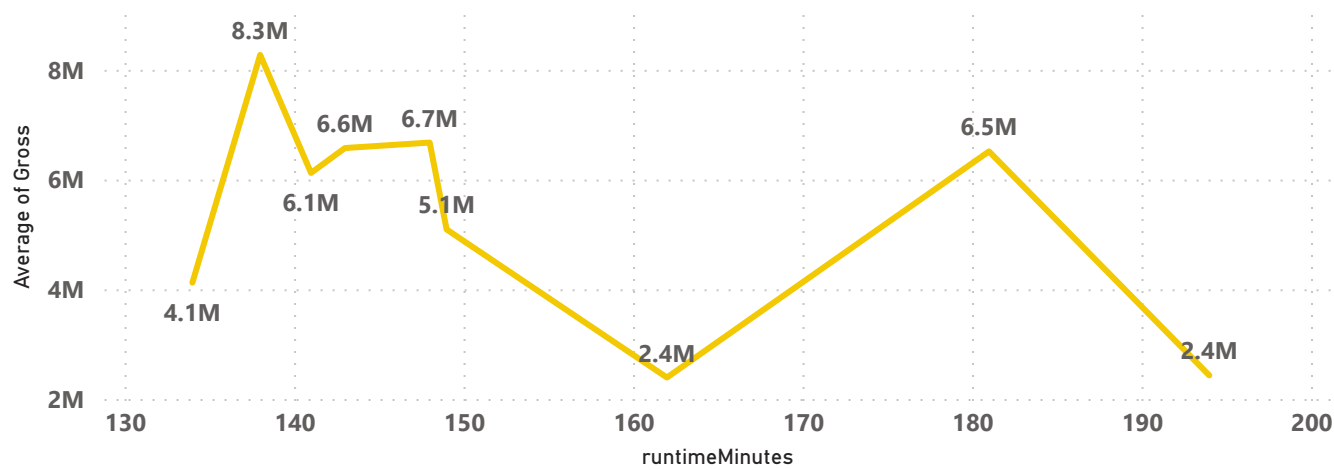
## AVERAGE RATING VS RUNTIME



## VOTES VS AVERAGE RATING



## RUNTIME VS AVERAGE GROSS

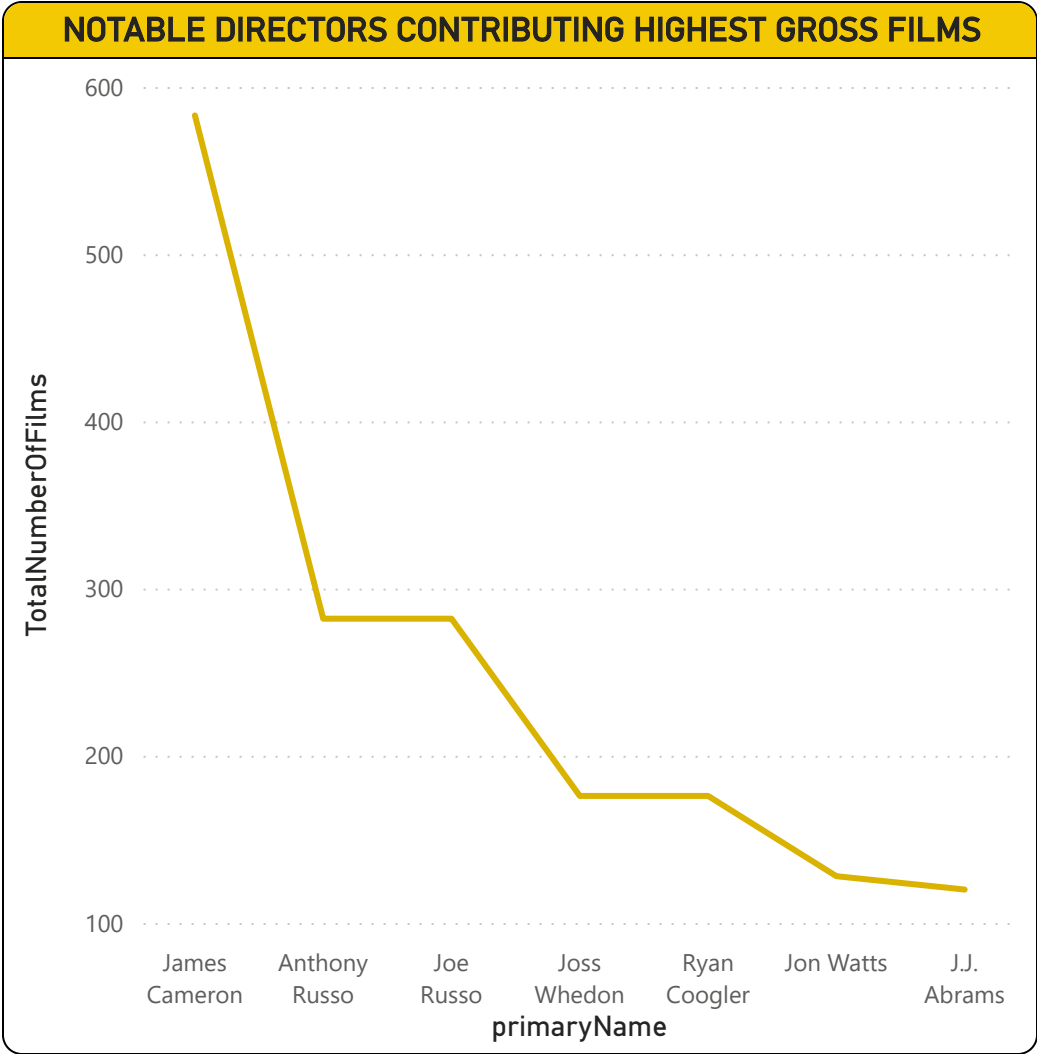
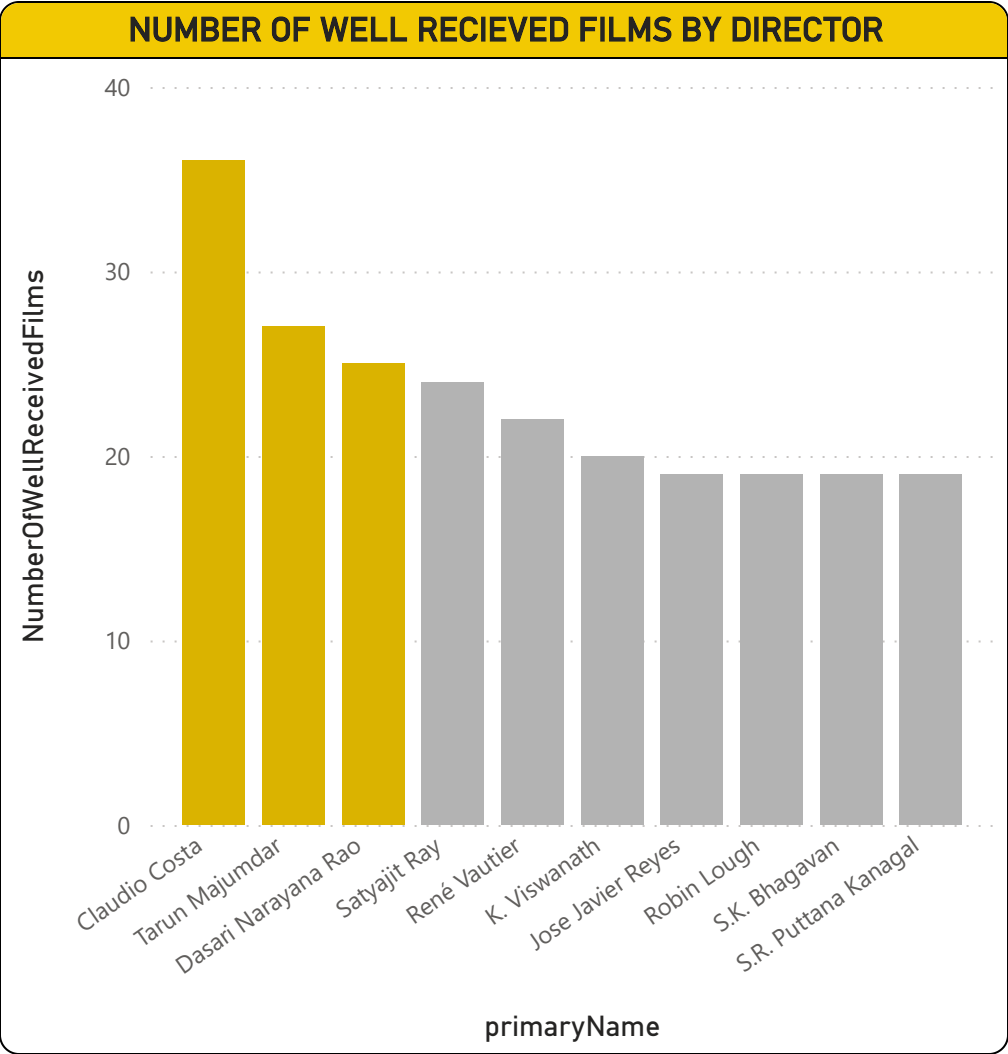




# DIRECTOR SUCCESS MATRICS

Release Year

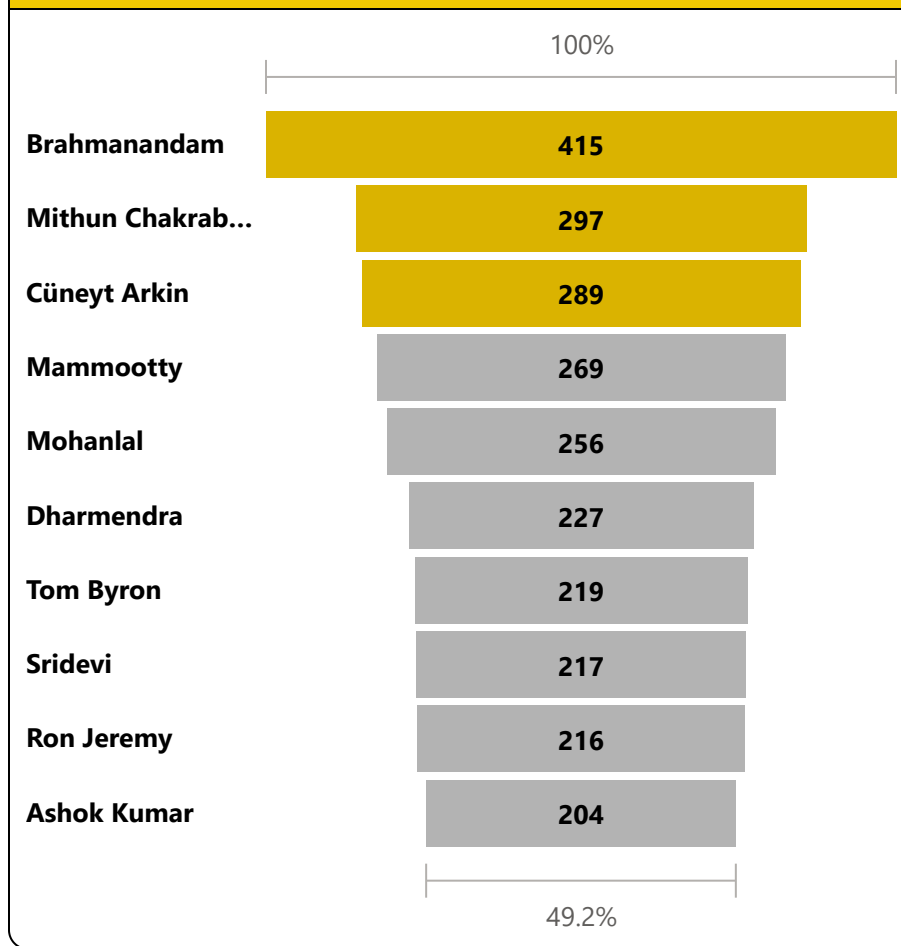
All





# ACTOR & ACTRESS METRICS

TOP 10 ACTORS/ACTRESSES VS RATING BETWEEN 4-7



TOP 5 ACTORS

category	primaryName	Average of averageRating
actor	Abdirizak Ahmed	10.00
actor	Abhay Anand Singh	10.00
actor	Adeetya Gour	10.00
actor	Adrienne Reeve	10.00
actor	Ahmed Al-Ansari	10.00

TOP 5 ACTRESSES

category	primaryName	Average of averageRating
actress	Aikshikha Chaudhary	10.00
actress	Akgül Parlar	10.00
actress	Ana Blake	10.00
actress	Angela M. Howard	10.00
actress	Ann Alexander	10.00



IMDb

# SEASONAL ANALYSIS

Release Year

All



TOP 3 MOVIES BASED ON SEASON

Season	PrimaryTitle	Sum of Gross
Fall	Star Wars: Episode VII - The Force Awakens (2015)	708967269
Fall	Spider-Man: No Way Home (2021)	622984769
Fall	Avatar (2009)	289520361

TOP 3 MOVIES BASED ON SEASON

Season	PrimaryTitle	Sum of Gross
Spring	Black Panther (2018)	713996094
Spring	Titanic (1997)	505282396
Spring	Avengers: Endgame (2019)	487099795

TOP 3 MOVIES BASED ON SEASON

Season	PrimaryTitle	Sum of Gross
Summer	The Avengers (2012)	634566967
Summer	Avengers: Age of Ultron (2015)	455998418
Summer	Avengers: Endgame (2019)	431201547

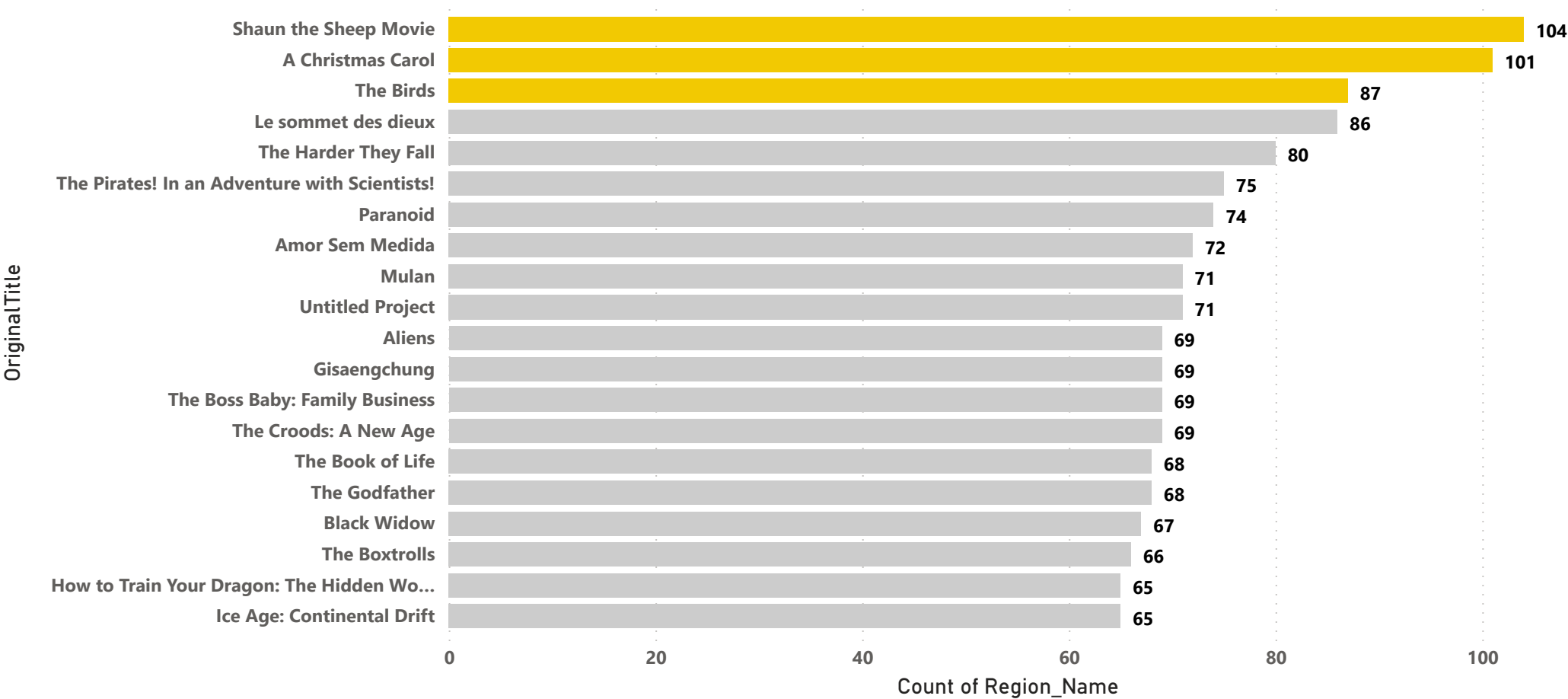
IMDb

RELEASE REGIONS

Release Year

All

MOVIE TREND ACROSS REGIONS





# BOX OFFICE MATRIX

Release Year

All

## NUMBER OF DIRECTORS

Title_SK	PrimaryTitle	Count of primaryName
607431	Avengers: Infinity War (2018)	2
607432	Avengers: Endgame (2019)	2
607424	Titanic (1997)	1
607425	Avatar (2009)	1
607426	The Avengers (2012)	1
607427	Spider-Man: No Way Home (2021)	1
607428	Black Panther (2018)	1
607429	Avengers: Age of Ultron (2015)	1
607430	Star Wars: Episode VII - The Force Awakens (2015)	1

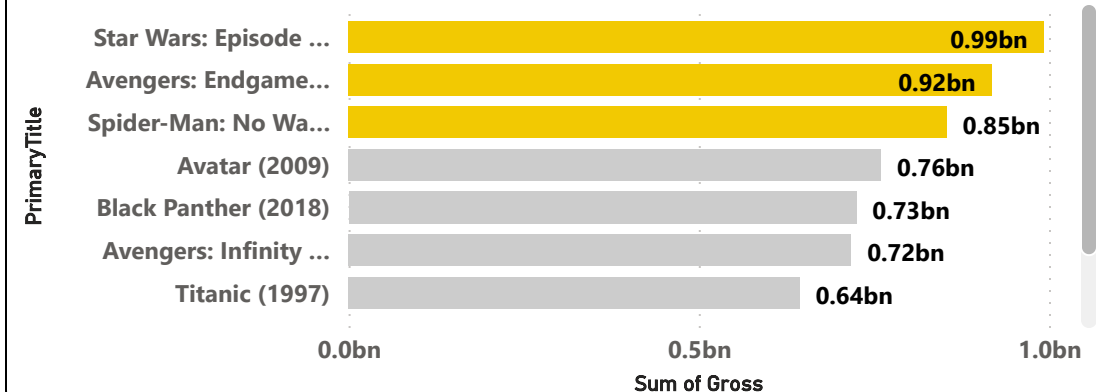
## NUMBER OF ACTOR/ACTRESSES

Title_SK	PrimaryTitle	Count of primaryName
607424	Titanic (1997)	4
607426	The Avengers (2012)	4
607430	Star Wars: Episode VII - The Force Awakens (2015)	4
607427	Spider-Man: No Way Home (2021)	4
607428	Black Panther (2018)	4
607431	Avengers: Infinity War (2018)	4
607432	Avengers: Endgame (2019)	4
607429	Avengers: Age of Ultron (2015)	4
607425	Avatar (2009)	4

## NUMBER OF WRITERS

Title_SK	PrimaryTitle	Count of primaryName
607429	Avengers: Age of Ultron (2015)	4
607432	Avengers: Endgame (2019)	4
607431	Avengers: Infinity War (2018)	4
607428	Black Panther (2018)	3
607427	Spider-Man: No Way Home (2021)	4
607430	Star Wars: Episode VII - The Force Awakens (2015)	3
607426	The Avengers (2012)	1

## TOTAL WORLD WIDE GROSS EARNINGS







# BOX OFFICE MATRIX

Release Year

All

## AVERAGE RATINGS

Title_SK	PrimaryTitle	Average of averageRating
607424	Titanic (1997)	8.00
607425	Avatar (2009)	8.00
607426	The Avengers (2012)	8.00
607427	Spider-Man: No Way Home (2021)	8.00
607430	Star Wars: Episode VII - The Force Awakens (2015)	8.00
607431	Avengers: Infinity War (2018)	8.00
607432	Avengers: Endgame (2019)	8.00
607428	Black Panther (2018)	7.00
607429	Avengers: Age of Ultron (2015)	7.00

## NUMBER OF REGIONS

Title_SK	PrimaryTitle	Count of Region_Name
607427	Spider-Man: No Way Home (2021)	54
607430	Star Wars: Episode VII - The Force Awakens (2015)	52
607426	The Avengers (2012)	51
607429	Avengers: Age of Ultron (2015)	51
607432	Avengers: Endgame (2019)	50
607424	Titanic (1997)	49
607431	Avengers: Infinity War (2018)	47
607425	Avatar (2009)	45
607428	Black Panther (2018)	43

## NUMBER OF GENRES

Title_SK	PrimaryTitle	Count of Genres
607425	Avatar (2009)	3
607426	The Avengers (2012)	3
607427	Spider-Man: No Way Home (2021)	3
607428	Black Panther (2018)	3
607429	Avengers: Age of Ultron (2015)	3
607430	Star Wars: Episode VII - The Force Awakens (2015)	3
607431	Avengers: Infinity War (2018)	3
607432	Avengers: Endgame (2019)	3
607424	Titanic (1997)	2