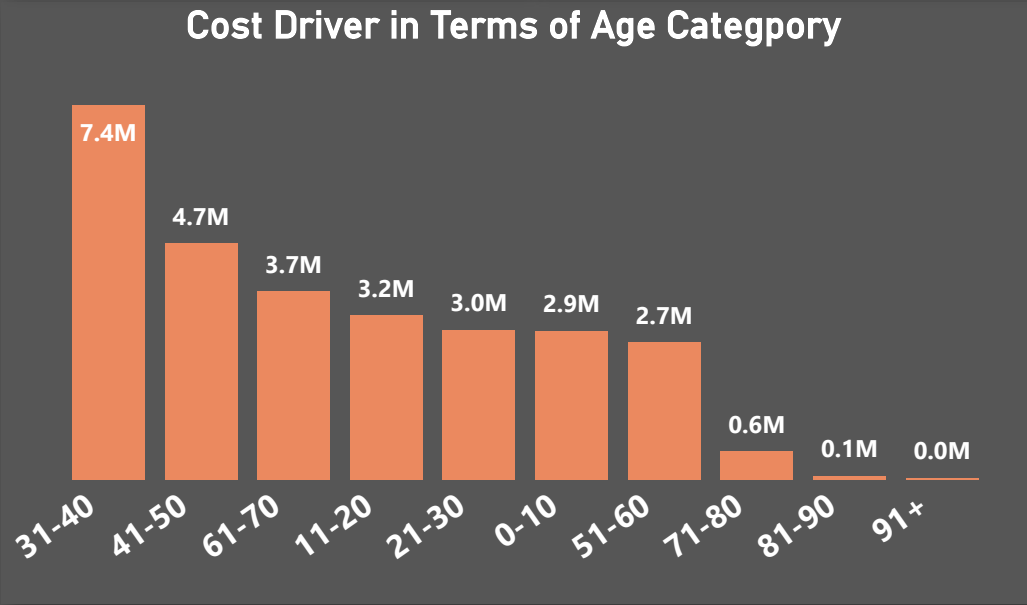
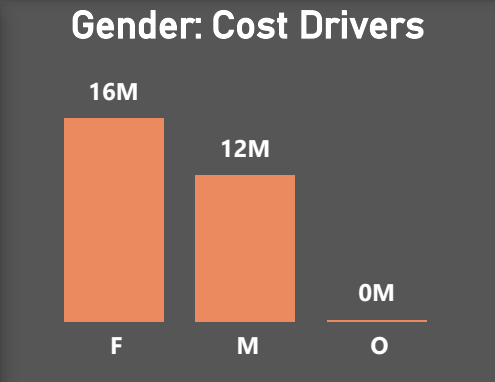
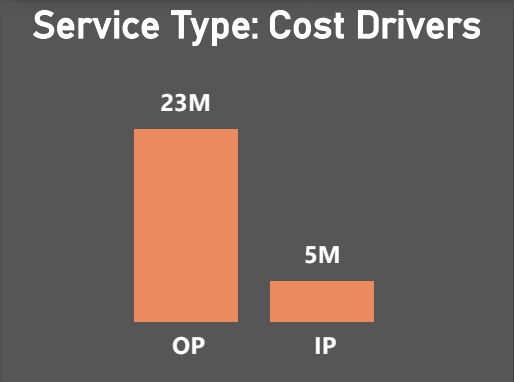


Healthcare Service Utilization and Expenditure Analysis: YEAR 2023

Expenditure	SERVICE	Totals	Averages	Median
28M	OP	23292922	7345.61	1500
	IP	4921621	8589.22	1290



DIAGNOSIS_CODE	Totals
0	1390120
719617	346426
A02.22	146544
A04.9	30785
A06	10460
A06.9	13950
A09	53740
A09.9	13470
A41	3771
A48.8	6073
A49.9	133914
A69.23,K	53913
B00.0	3500
B08.4	2566
B34.2	158683
B35.0	23786
B35.0,J2	18795
B35.4	1454
B35.9	9000
B37.0	2400
B37.3	12911
B37.3,	4982
B37.9,	693
B83.9	500
B98.0	61610
C00.0	50726

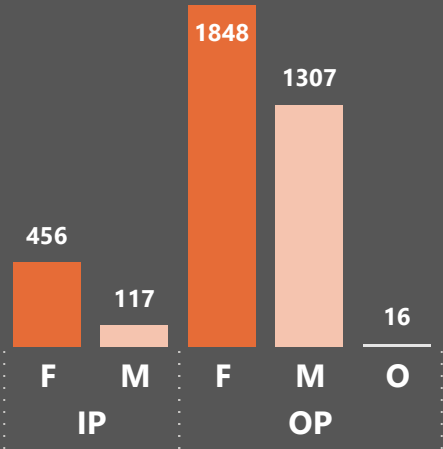
ENCOUNTER	Totals	Averages	Median
Medication	18957895	10376.52	1420
Other	2795583	18513.79	6995
Pharmacy	2531750	11886.15	1094
Procedure	1317887	2288.00	1092
Consultation	1025618	2315.16	1500
Laboratory	803251	2142.00	1680
Drugs	282649	9421.63	2228
Optical	277266	9560.90	5500
Item	202500	202500.00	202500
Radiology	77760	6480.00	3750
Oral	56485	9414.17	4500
Outpatient	30360	3373.33	552
Services	22550	3758.33	975
Dental	13900	2780.00	3500
Diagnostics	7950	2650.00	1400
Opcn	5500	1833.33	2500
Physiotherapy	5000	2500.00	2500
Injection	4060	1353.33	350
Casualty	2550	2550.00	2550
Referral	2400	2400.00	2400
Surgical Items	1515	378.75	75
Non-Pharms	125	125.00	125
Registration	100	50.00	50
Nursing	0	0.00	0
Copay	-210111	-6179.74	-750

Healthcare Service Utilization and Expenditure Analysis: YEAR 2023

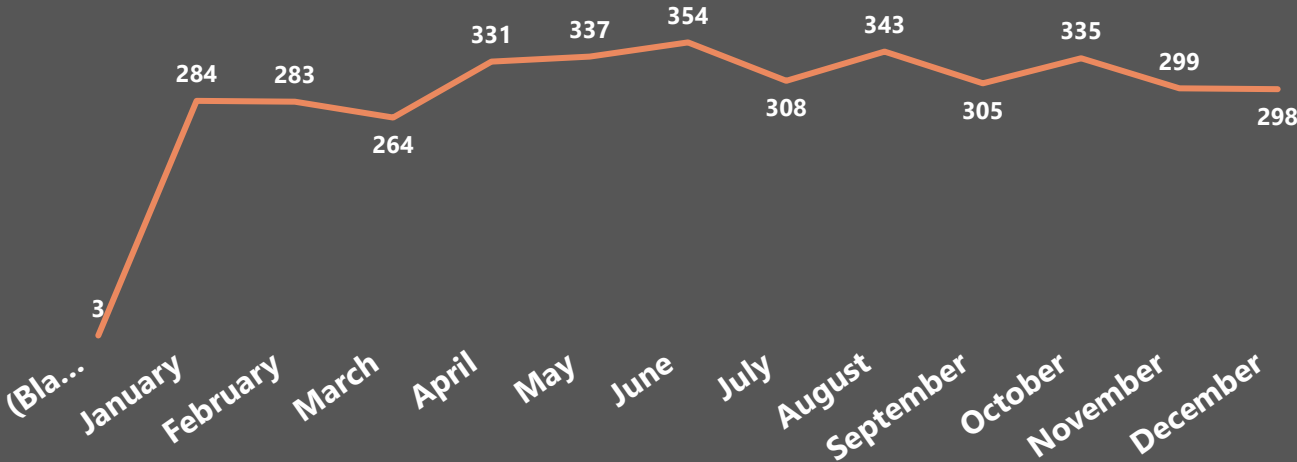
Frequency: Service Per
Diagnosis Code

SERVICE Frequency	
OP	
0	741
UNKN	675
J00	181
J02	104
J03	80
smartX	80
K02	49
J02.9	44
J06.9	43
J23	37
A49.9	31
Z71.2	27
K30	25
K02.9	24
K29.7	24
R50	24
ICD10	22
A09	21
C39.0	21
R10.4	21
UND1508	21
M79.1	20
J03.9	19
R05	19
710617	17

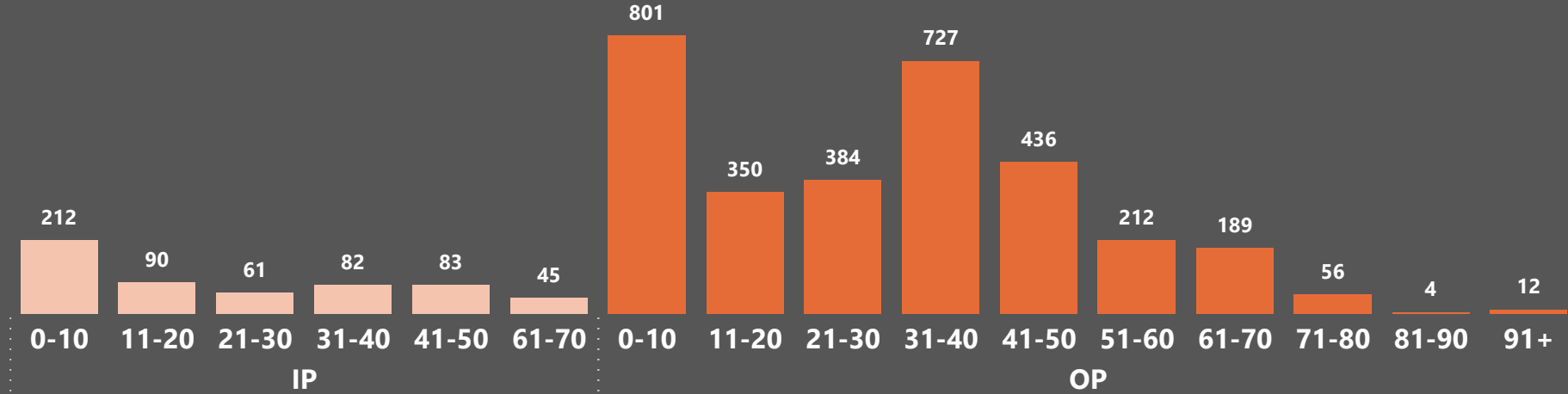
Services by Gender



Seasonal Trend: Service Usage by Date



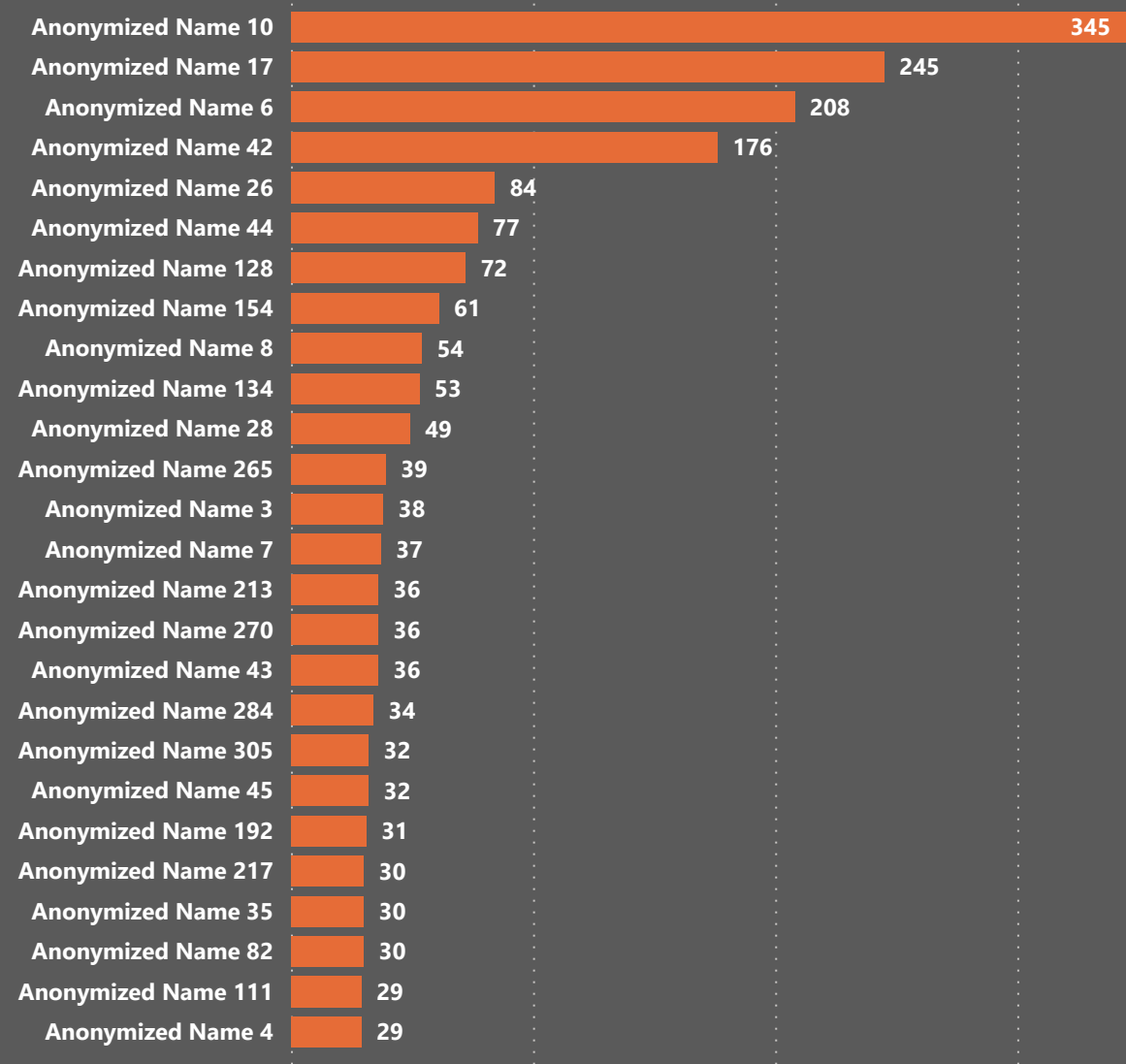
Services by Age



Service Utilization and Expenditure Across Counties

SERVICE	Sum of EXPENDITURE
<div><div></div>OP</div>	
Nairobi	17269375
Mombasa	1455344
Kiambu	1022208
Kisumu	630382
Kampala	586700
Kajiado	561958
Uasin Gishu	307617
Centra Equatoria State	227800
Machakos	199439
Marsabit	119910
Nakuru	93715
Kisii	91764
Gasabo	90666
Homabay	74543
Trans Nzoia	73900
Nyeri	63226
Laikipia	62173
Lamu	58607
Kakamega	50777

Volume of Services by Provider



Count of SERVICE