

























CAF WORLD GIVING INDEX FULL TABLE

10 year aggregate scores and ranking

Country								
	Ranking	Score	Ranking	Score	Ranking	Score	Ranking	Score
United States of America	1	58%	3	72%	11	61%	5	42%
Myanmar	2	58%	49	49%	1	81%	3	43%
New Zealand	3	57%	10	64%	9	65%	6	41%
Australia	4	56%	11	64%	8	68%	12	37%
Ireland	5	56%	16	62%	7	69%	10	38%
Canada	6	55%	9	64%	10	63%	11	37%
United Kingdom	7	54%	19	60%	2	71%	25	30%
Netherlands	8	53%	37	53%	5	71%	14	36%
Sri Lanka	9	51%	29	55%	19	50%	1	46%
Indonesia	10	50%	86	42%	6	69%	7	40%
Kenya	11	47%	4	68%	34	38%	13	37%
Malta	12	47%	70	45%	3	71%	43	24%
Switzerland	13	45%	58	48%	13	56%	22	32%
United Arab Emirates	14	45%	13	63%	16	52%	61	19%
Austria	15	45%	36	53%	15	53%	32	27%
Denmark	16	44%	42	52%	12	58%	50	22%
Liberia	17	44%	1	77%	109	12%	4	43%
Germany	18	43%	26	56%	20	49%	36	26%
Turkmenistan	19	43%	35	53%	43	32%	2	43%
Sierra Leone	20	42%	2	74%	79	21%	17	33%
Thailand	21	42%	89	41%	4	71%	79	15%
Nigeria	22	42%	7	66%	56	27%	21	32%
Iran	23	41%	25	56%	22	48%	55	20%
Cyprus	24	41%	33	53%	25	44%	41	25%
Finland	25	41%	41	52%	27	42%	31	28%
Uzbekistan	25	41%	31	54%	36	35%	18	33%
Guatemala	26	40%	28	55%	42	32%	15	34%
Haiti	27	40%	74	44%	23	45%	24	30%
Luxembourg	28	40%	97	39%	17	51%	27	29%
Sweden	29	40%	46	51%	14	55%	96	13%
Malaysia	30	39%	73	44%	24	45%	29	28%
Dominican Republic	31	39%	20	59%	58	25%	19	32%
Zambia	32	39%	5	67%	72	22%	30	28%
Philippines	33	39%	32	54%	63	24%	9	38%
Israel	34	39%	76	43%	18	51%	48	22%
Uganda	35	38%	6	66%	69	22%	35	26%
Malawi	36	38%	10	64%	77	21%	28	29%
Mongolia	37	38%	90	41%	29	40%	16	33%
Ghana	38	38%	22	58%	60	25%	26	30%
Costa Rica	39	38%	21	59%	44	31%	47	22%
Slovenia	40	38%	71	44%	35	36%	20	32%
Chile	41	37%	34	53%	26	44%	83	15%

	 Ranking	 Score	 Ranking	 Score	 Ranking	 Score	 Ranking	 Score
Belgium	42	36%	72	44%	30	39%	39	25%
Honduras	43	36%	56	49%	49	28%	23	31%
Tajikistan	44	36%	54	49%	89	19%	8	39%
South Africa	45	36%	12	63%	94	18%	37	25%
Singapore	46	35%	96	39%	21	48%	59	19%
Panama	47	35%	60	47%	43	32%	38	25%
Taiwan, Province of China	48	35%	59	48%	32	38%	66	18%
Colombia	49	35%	17	61%	71	22%	56	20%
Saudi Arabia	50	34%	15	62%	50	28%	92	13%
Guinea	51	34%	24	57%	78	21%	45	23%
Iraq	52	34%	8	65%	66	23%	94	13%
Nepal	53	33%	80	43%	47	30%	34	26%
Italy	54	33%	68	45%	33	38%	73	16%
Kyrgyzstan	55	33%	62	47%	53	28%	42	25%
Cameroon	56	33%	14	63%	88	19%	75	16%
Republic of Korea	57	32%	78	43%	38	34%	53	20%
Spain	58	32%	45	51%	46	30%	76	16%
Tanzania	59	32%	48	50%	45	31%	86	15%
Paraguay	60	32%	93	40%	37	34%	49	22%
Bolivia	61	31%	43	51%	74	22%	51	21%
Kosovo	62	31%	69	45%	31	39%	103	11%
Afghanistan	63	31%	44	51%	59	25%	71	17%
Botswana	64	30%	18	61%	104	13%	67	18%
Uruguay	65	30%	50	49%	57	26%	78	15%
France	66	30%	108	36%	55	27%	33	27%
Lebanon	67	30%	61	47%	40	33%	105	10%
Nicaragua	68	30%	85	42%	54	28%	54	20%
Pakistan	69	29%	81	42%	41	32%	93	13%
Zimbabwe	70	29%	30	55%	118	10%	52	21%
Senegal	71	28%	23	58%	107	13%	91	14%
Peru	72	28%	65	46%	91	18%	60	19%
Mexico	73	28%	67	45%	83	20%	65	18%
Brazil	74	28%	63	46%	67	22%	84	15%
Argentina	75	28%	52	49%	92	18%	75	16%
Congo (Brazzaville)	76	27%	27	55%	115	11%	81	15%
Gabon	77	27%	24	57%	111	12%	99	11%
Kazakhstan	78	26%	98	39%	76	21%	58	20%
Ethiopia	79	26%	79	43%	87	19%	70	17%
Moldova (Republic of)	80	26%	91	41%	80	20%	72	16%
Bangladesh	81	26%	47	51%	100	16%	100	11%
India	82	26%	113	34%	62	24%	63	19%
Morocco	83	26%	40	52%	96	18%	117	7%
Vietnam	84	26%	83	42%	65	23%	98	12%
Mauritania	85	25%	87	41%	86	19%	80	15%
Poland	86	25%	102	37%	52	28%	104	11%
Burkina Faso	87	25%	55	49%	108	13%	87	15%
Portugal	88	25%	82	42%	85	20%	90	14%
Chad	89	25%	75	43%	99	16%	77	16%
Jordan	90	25%	53	49%	93	18%	116	7%

	 Ranking	 Score	 Ranking	 Score	 Ranking	 Score	 Ranking	 Score
Bosnia and Herzegovina	91	25%	110	35%	39	34%	120	6%
Belarus	92	25%	118	32%	96	18%	40	25%
El Salvador	93	25%	77	43%	106	13%	64	18%
Slovakia	94	25%	117	32%	51	28%	89	14%
Estonia	95	25%	105	37%	84	20%	69	17%
Macedonia (Republic of North)	96	25%	106	37%	48	29%	112	8%
Romania	97	24%	66	45%	81	20%	118	7%
Ecuador	98	24%	94	40%	95	18%	85	15%
Azerbaijan	99	24%	99	38%	102	14%	57	20%
Mali	99	24%	57	48%	110	12%	97	12%
Niger	100	24%	39	52%	121	9%	102	11%
Ukraine	101	24%	111	35%	90	18%	62	19%
Cambodia	102	24%	124	24%	28	40%	113	8%
Tunisia	103	24%	38	52%	117	10%	110	9%
Egypt	104	23%	51	49%	101	16%	121	6%
Albania	105	23%	95	39%	75	21%	107	9%
Benin	106	23%	86	42%	105	13%	88	15%
Japan	107	23%	125	24%	64	23%	46	22%
Venezuela	108	23%	84	42%	103	13%	95	13%
Hungary	109	23%	100	38%	83	20%	109	9%
Latvia	110	22%	116	32%	61	25%	106	10%
Czech Republic	111	22%	121	29%	70	22%	84	15%
Georgia	112	21%	88	41%	124	6%	68	18%
Democratic Republic of the Congo	113	21%	103	37%	114	11%	82	15%
Armenia	114	21%	64	46%	119	10%	114	8%
Rwanda	115	21%	115	33%	97	17%	90	14%
Madagascar	116	21%	122	29%	116	11%	44	24%
Russian Federation	117	21%	112	35%	112	12%	74	16%
Croatia	118	21%	120	30%	68	22%	108	9%
Montenegro	119	20%	114	33%	82	20%	115	8%
Bulgaria	120	19%	107	36%	98	16%	124	5%
Lithuania	121	19%	104	37%	113	12%	101	11%
State of Palestine	122	19%	101	38%	120	10%	111	8%
Serbia	123	19%	123	28%	73	22%	122	6%
Yemen	124	17%	92	41%	123	6%	123	5%
Greece	125	16%	109	36%	122	7%	119	6%
China	126	16%	119	31%	116	11%	125	5%