

Wholesaler Customer
Analysis

Sheet 1(2)

MILK
2,550,357

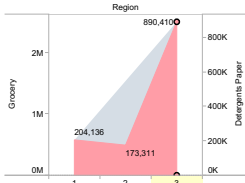
Sheet 2(2)

Grocery
3,498,562

Sheet 3(2)

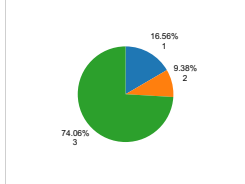
Fresh
5,280,131

Sheet 4(2)



Measure Names
Detergents Paper
Grocery

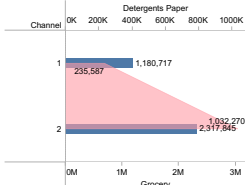
Sheet 6(2)



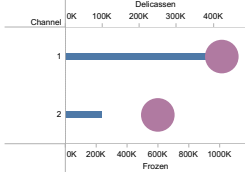
Region
1
2
3

Milk
2,550,357

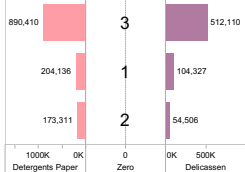
Sheet 5(2)



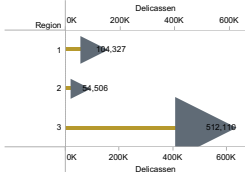
Sheet 7(2)



Sheet 9(2)



Sheet 8



Delicassen
54,506
200,000
300,000
400,000