



Retail Sales and Inventory Performance Analysis

Sales Performance

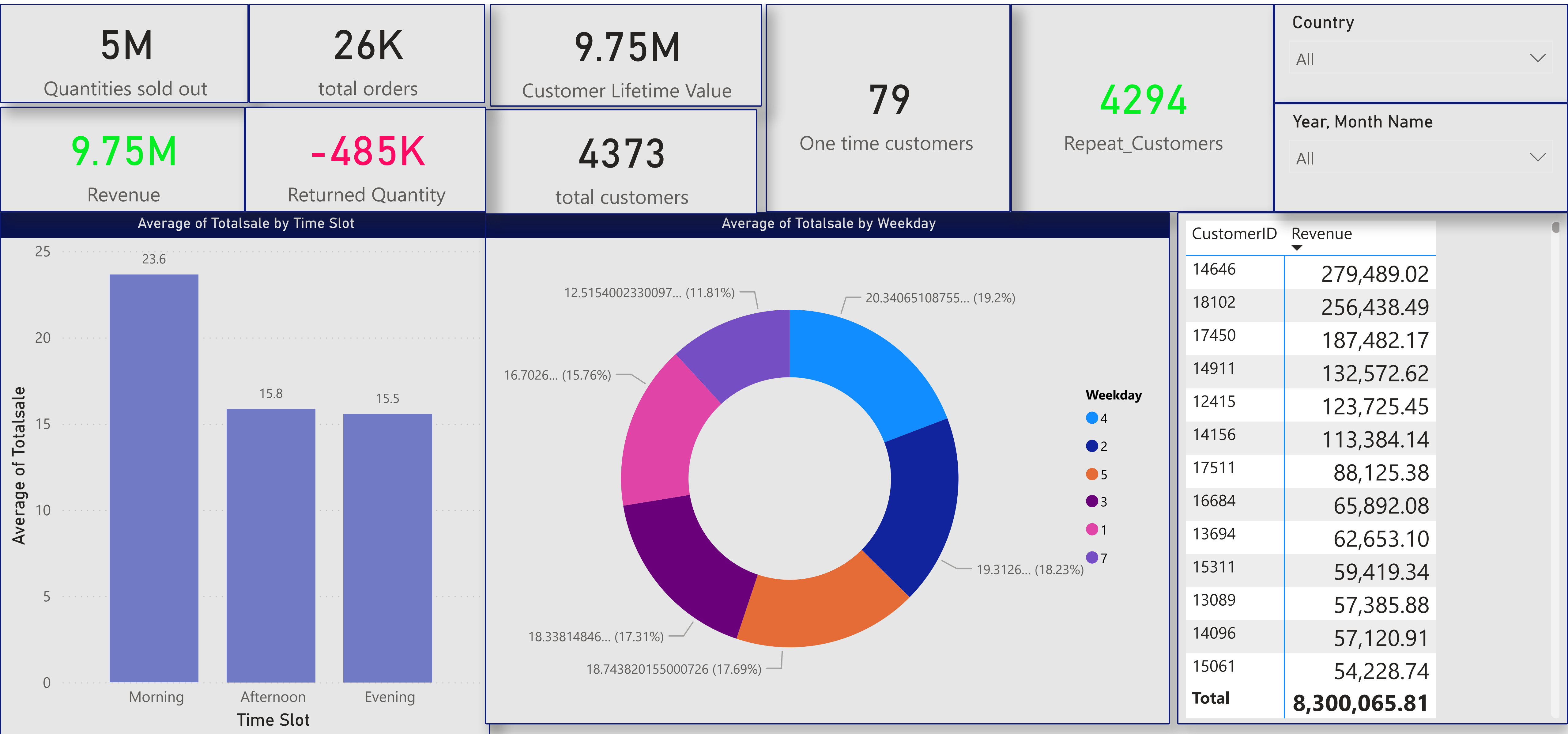
9.75M Revenue		4373 total customers		5M Quantities sold out		26K total orders		-485K Returned Quantity		<div>Year, Month Name</div> <div>All</div>		<div>Country</div> <div>All</div>	
										Number of non return items per invoice		Number of return items per invoice	
										InvoiceNo non Returned Quantity		InvoiceNo Returned Quantity	
<div>Revenue, total orders and Returned Quantity by Country</div> 										▲		▲	
										53636540		581484-80995	
										53636612		541433-74215	
										53636783		556690-9600	
										53636815		556691-9600	
										5363693		536757-9360	
										536370449		556687-9058	
										53637180		550456-9014	
										53637212		570556-6480	
										53637388		546152-5368	
										53637432		573596-4830	
										53637588		566768-3667	
										536376112		565304-3167	
										53637712		560039-3100	
										536378454		545990-3000	
										53638024		569466-2880	
										Total5660981		560600-2834	
												573593-2618	

 Microsoft Azure

©2025 OSM ©2025 TomTom [Feedback](#)

Retail Sales and Inventory Performance Analysis

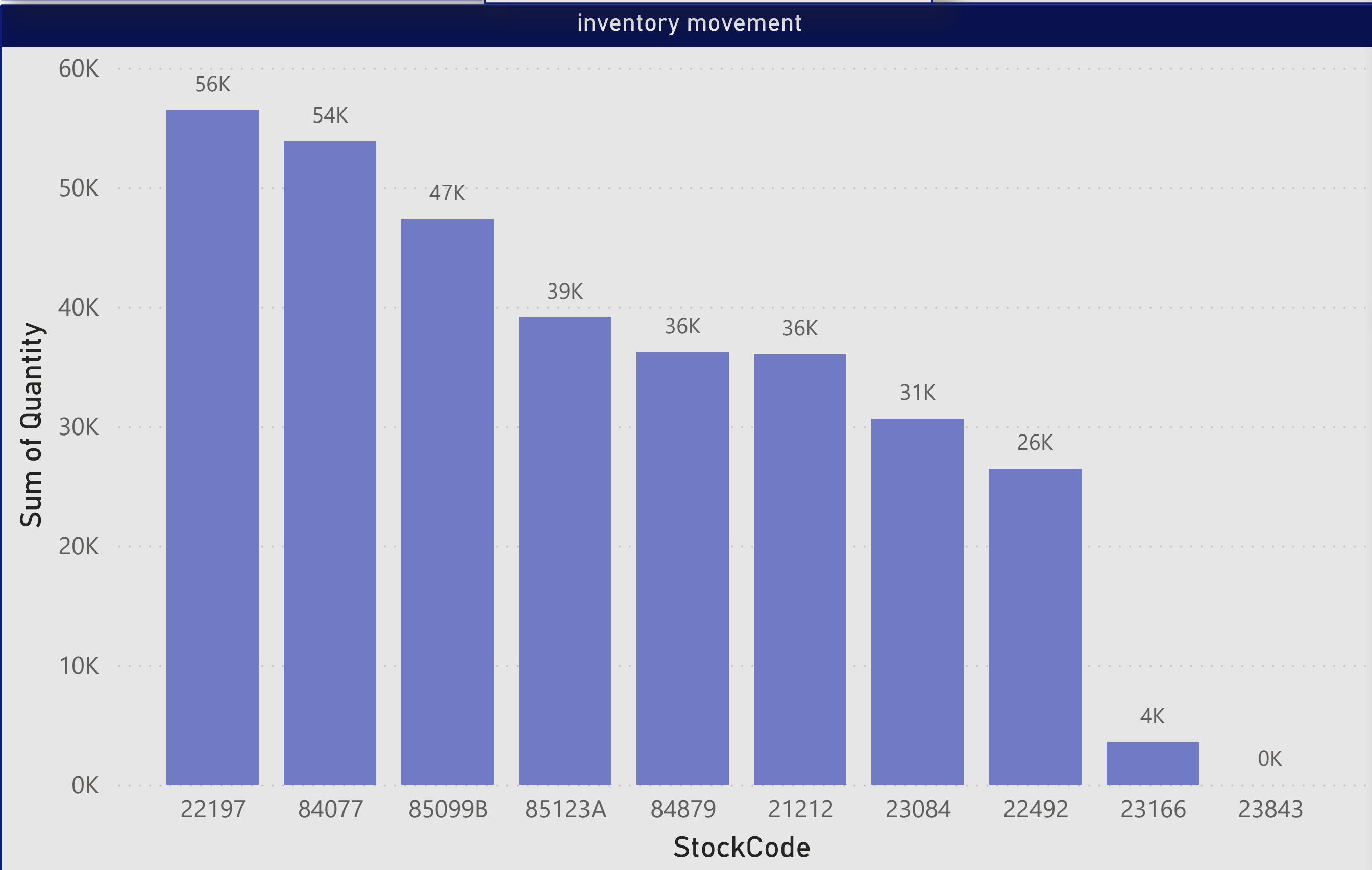
Customer Behavior



Retail Sales and Inventory Performance Analysis

Product Analytics

26K total orders	6M total sold Quantity	4.87M Estimated Cost
9.75M Revenue	-485K Returned Quantity	



Country

All

Year, Month Name

All

Low performers (based on revenue and volume)

Description	Average of TotalRevenue	Average of TotalVolume
came coded as 20713	0.00	3100.00
did a credit and did not tick ret	0.00	1300.00
TEA TIME TEA TOWELS	3,022.50	1300.00
wrongly coded 23343	0.00	1000.00
ASSTD DESIGN 3D PAPER STICKERS	13.64	545.80
mailout	0.00	400.00
Total	34.94	18.55

high performers products(based on revenue and volume)

Description	Average of TotalRevenue	Average of TotalVolume
ASSORTED COLOUR BIRD ORNAMENT	196.53	121.27
CHILLI LIGHTS	216.81	41.25
DOTCOM POSTAGE	908.57	3.11
JUMBO BAG RED RETROSPOT	305.81	156.83
PAPER CHAIN KIT 50'S CHRISTMAS	396.22	117.40
PARTY BUNTING	332.10	60.89
POSTAGE	238.24	10.80
Total	380.13	83.65

Retail Sales and Inventory Performance Analysis

Operational Efficiency

