


Lok Sabha Analysis 2019 **(story board)**



***POLITICAL JUGGERNAUTS: A QUANTITATIVE ANALYSIS OF
CANDIDATES IN THE 2019 LOK SABHA ELECTIONS***





TEAM MEMBERS

***C.MADHUMITHA
G.RENUGA DEVI
B.DHARSHINI
M.ANUSUYA DEVI***



INTRODUCTION

- ✱ The Lok Sabha is composed of representatives of people chosen by direct election on the basis of universal adult suffrage .
- ✱ The constitution of India allows for a maximum of 550 members in the House , with 530 members representing the States and 20 representing the union territories .
- ✱ The 17th **Lok sabha** was formed by the members elected in the 2019 Indian general election . Elections , all across India , where conducted in seven phases **from 11 April 2019 to 19 May 2019** by the election commission of India .

Story 1

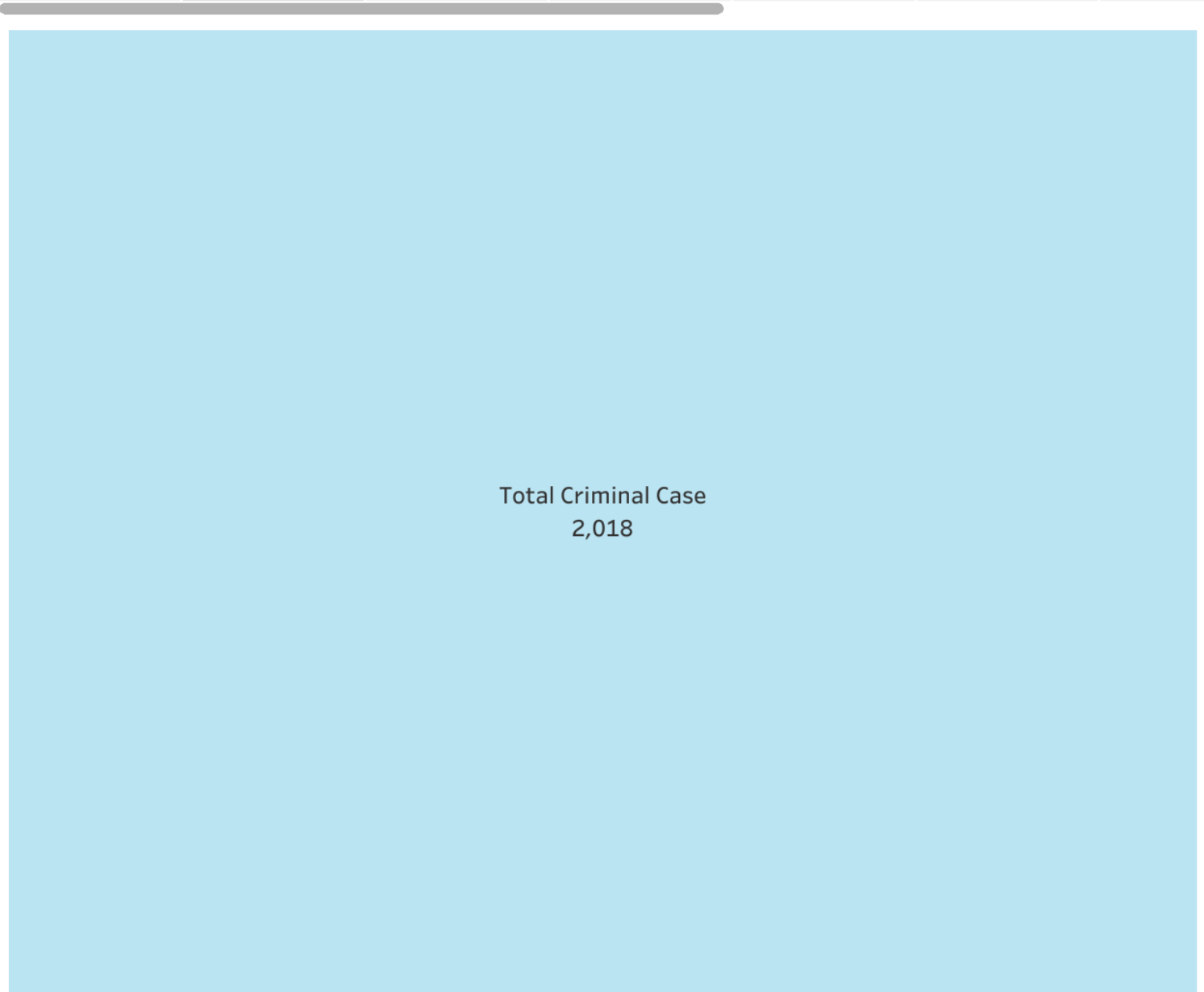
| | | | | | | |
|---------------|---------------------|-------------------|--|---|----------------------------------|----------------------|
| Total winners | Total ciminal cases | Total votes in LG | Gender Votes divided by their Educatinal Q.. | Total Electors&Total Winners in each Cons.. | Total postal Votes in each Party | Top 10 Winners Sta.. |
|---------------|---------------------|-------------------|--|---|----------------------------------|----------------------|



Total winners
539



Story 1

| | | | | | | |
|---------------|---------------------|-------------------|--|---|----------------------------------|----------------------|
| Total winners | Total ciminal cases | Total votes in LG | Gender Votes divided by their Educatinal Q.. | Total Electors&Total Winners in each Cons.. | Total postal Votes in each Party | Top 10 Winners Sta.. |
|---------------|---------------------|-------------------|--|---|----------------------------------|----------------------|



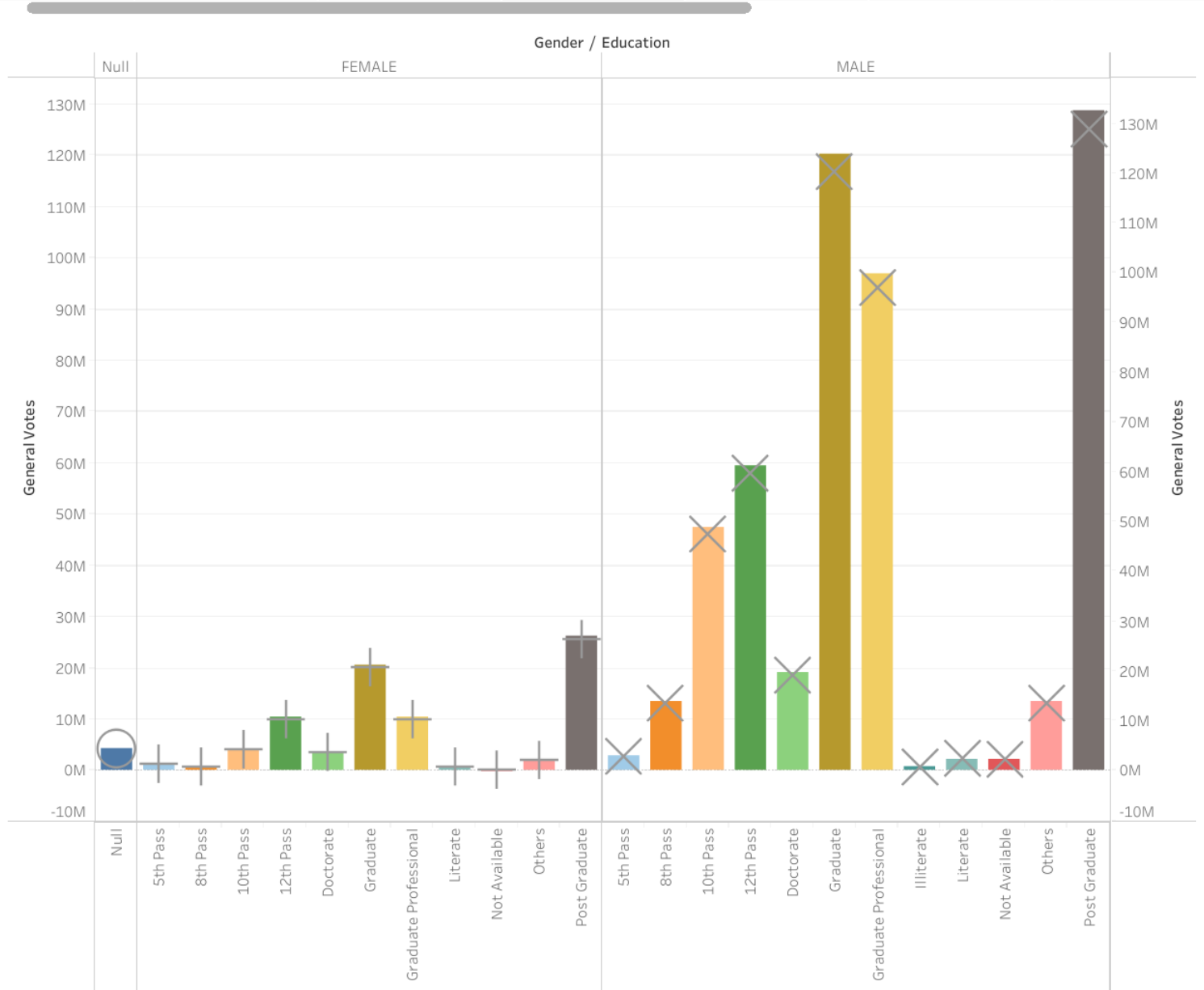
Story 1

| | | | | | | |
|---------------|---------------------|-------------------|--|---|----------------------------------|----------------------|
| Total winners | Total ciminal cases | Total votes in LG | Gender Votes divided by their Educatinal Q.. | Total Electors&Total Winners in each Cons.. | Total postal Votes in each Party | Top 10 Winners Sta.. |
|---------------|---------------------|-------------------|--|---|----------------------------------|----------------------|



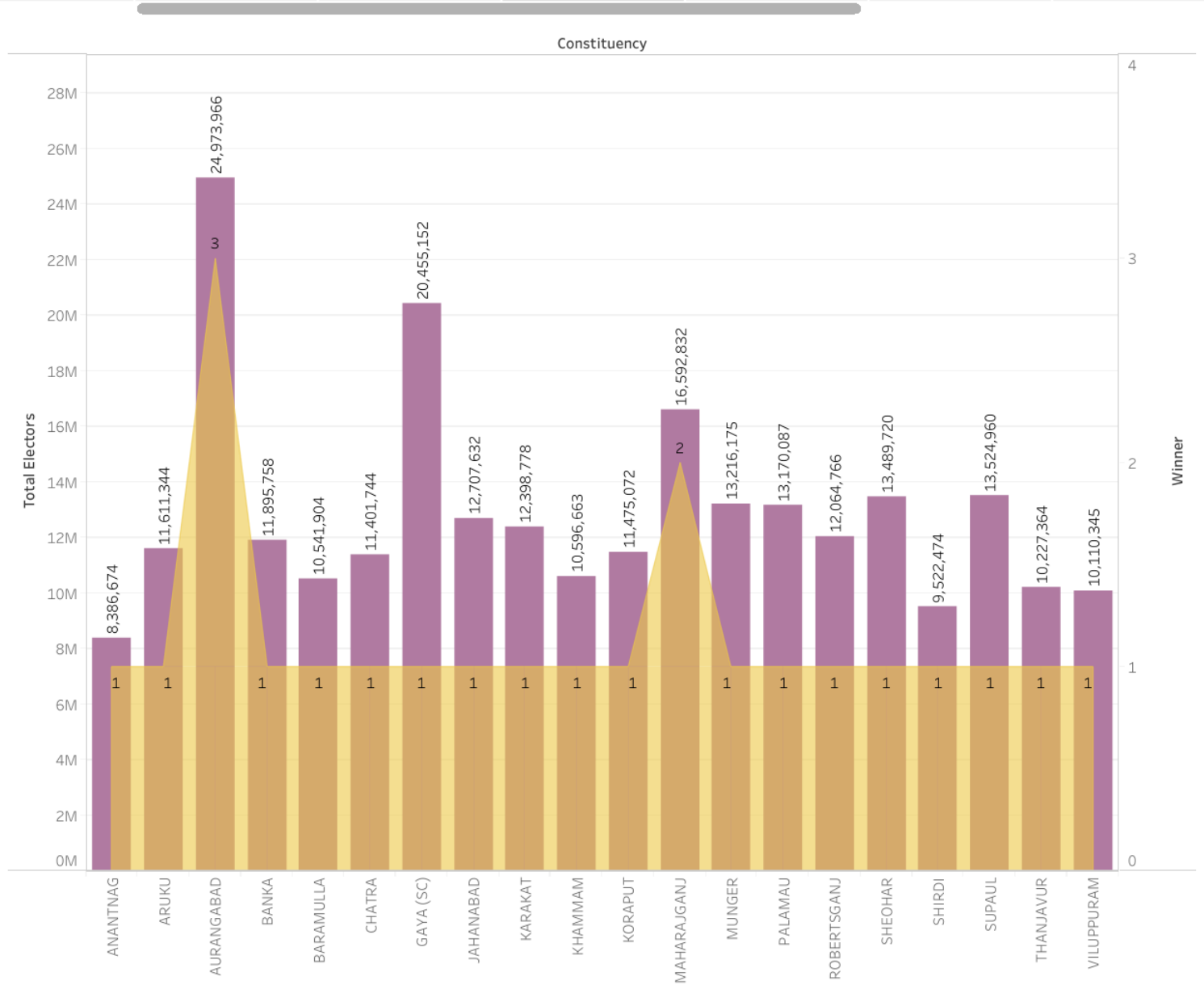
Story 1

| | | | | | | |
|---------------|---------------------|-------------------|--|---|----------------------------------|-----------------------|
| Total winners | Total ciminal cases | Total votes in LG | Gender Votes divided by their Educatinal Q.. | Total Electors&Total Winners in each Cons.. | Total postal Votes in each Party | Top 10 Winners States |
|---------------|---------------------|-------------------|--|---|----------------------------------|-----------------------|



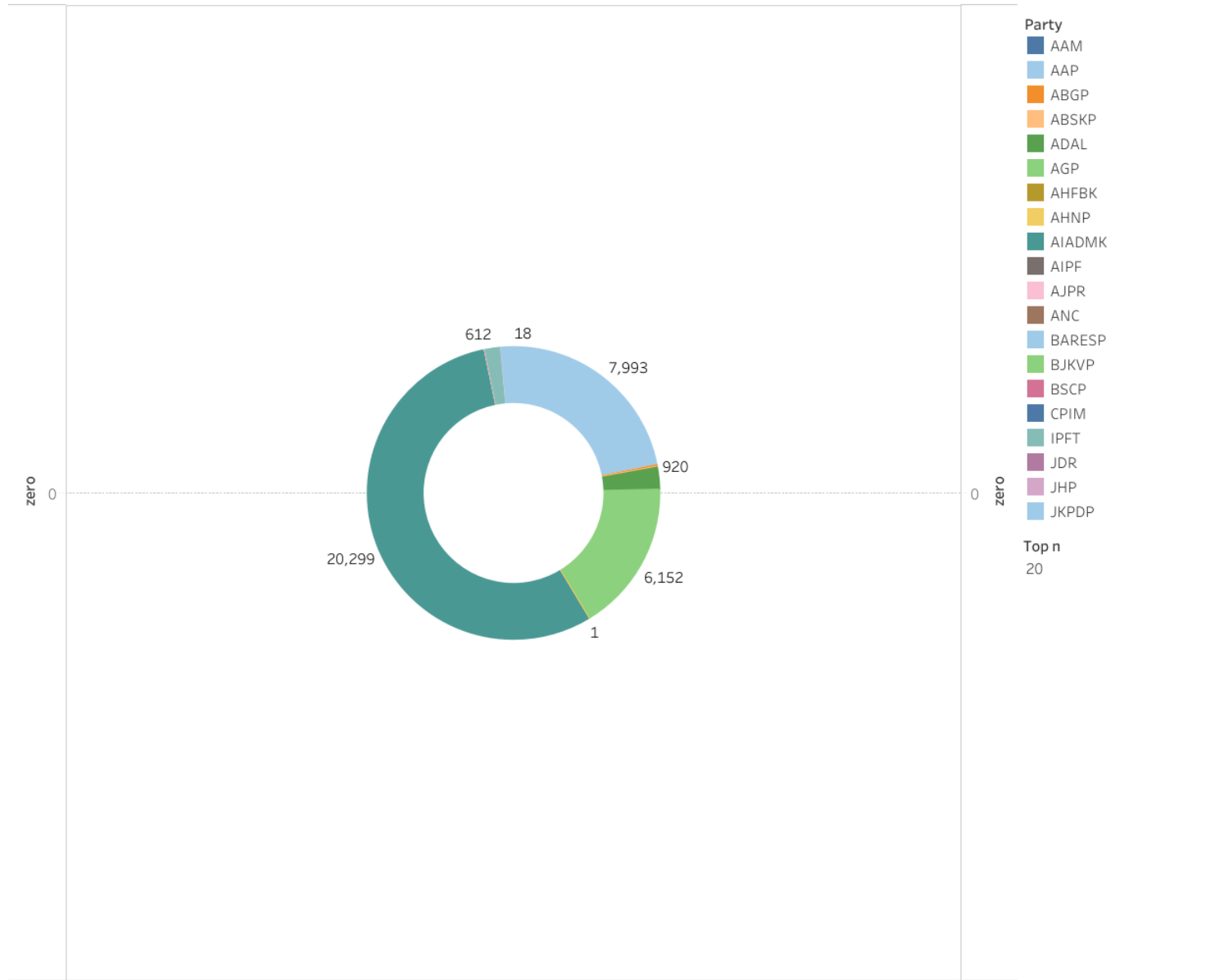
Story 1

| | | | | | | |
|---------------------|-------------------|--|---|----------------------------------|-----------------------|--|
| Total ciminal cases | Total votes in LG | Gender Votes divided by their Educatinal Q.. | Total Electors&Total Winners in each Cons.. | Total postal Votes in each Party | Top 10 Winners States | Total postal votes & General votes By St.. |
|---------------------|-------------------|--|---|----------------------------------|-----------------------|--|



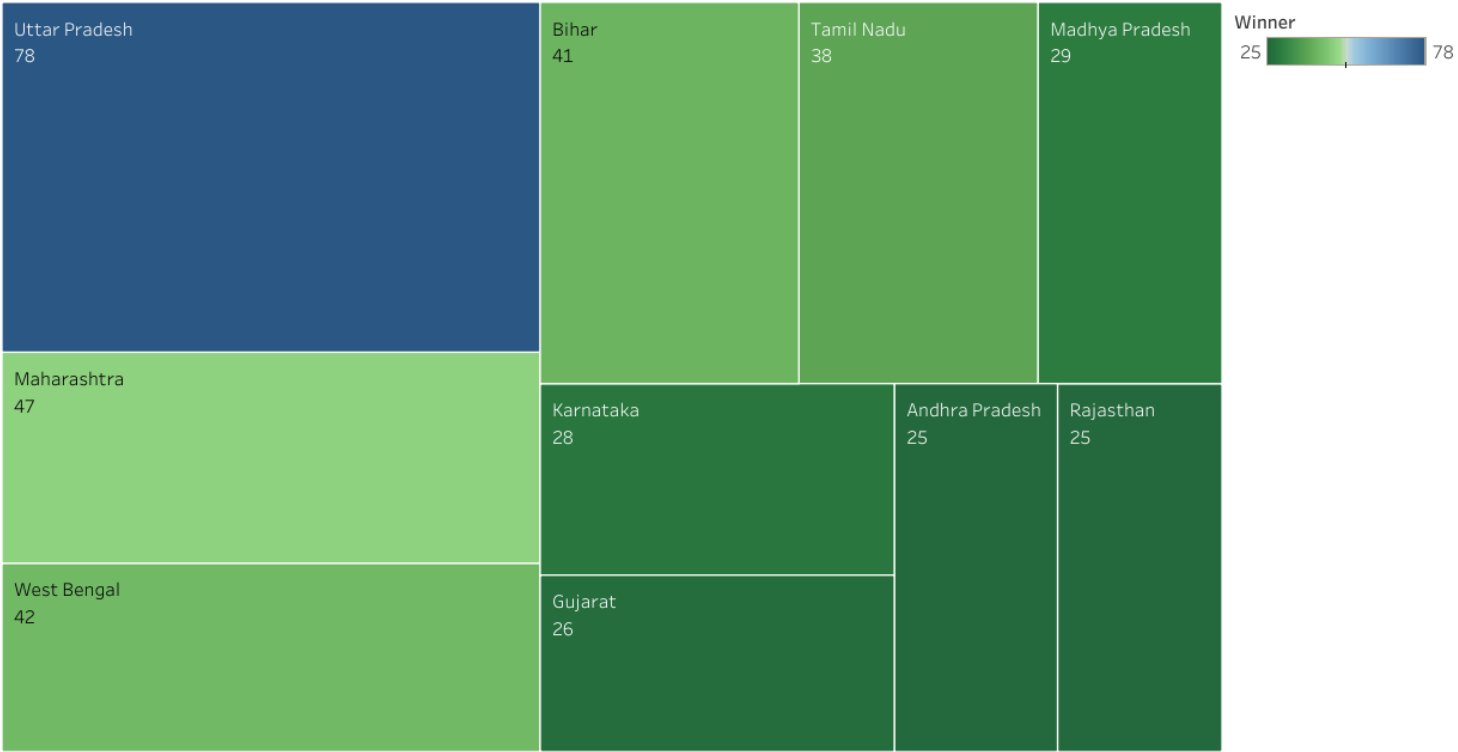
Story 1

| | | | | | | |
|-------------------|--|---|----------------------------------|-----------------------|--|------------------------------|
| Total votes in LG | Gender Votes divided by their Educatinal Q.. | Total Electors&Total Winners in each Cons.. | Total postal Votes in each Party | Top 10 Winners States | Total postal votes & General votes By Stat.. | Criminal cases by State wise |
|-------------------|--|---|----------------------------------|-----------------------|--|------------------------------|



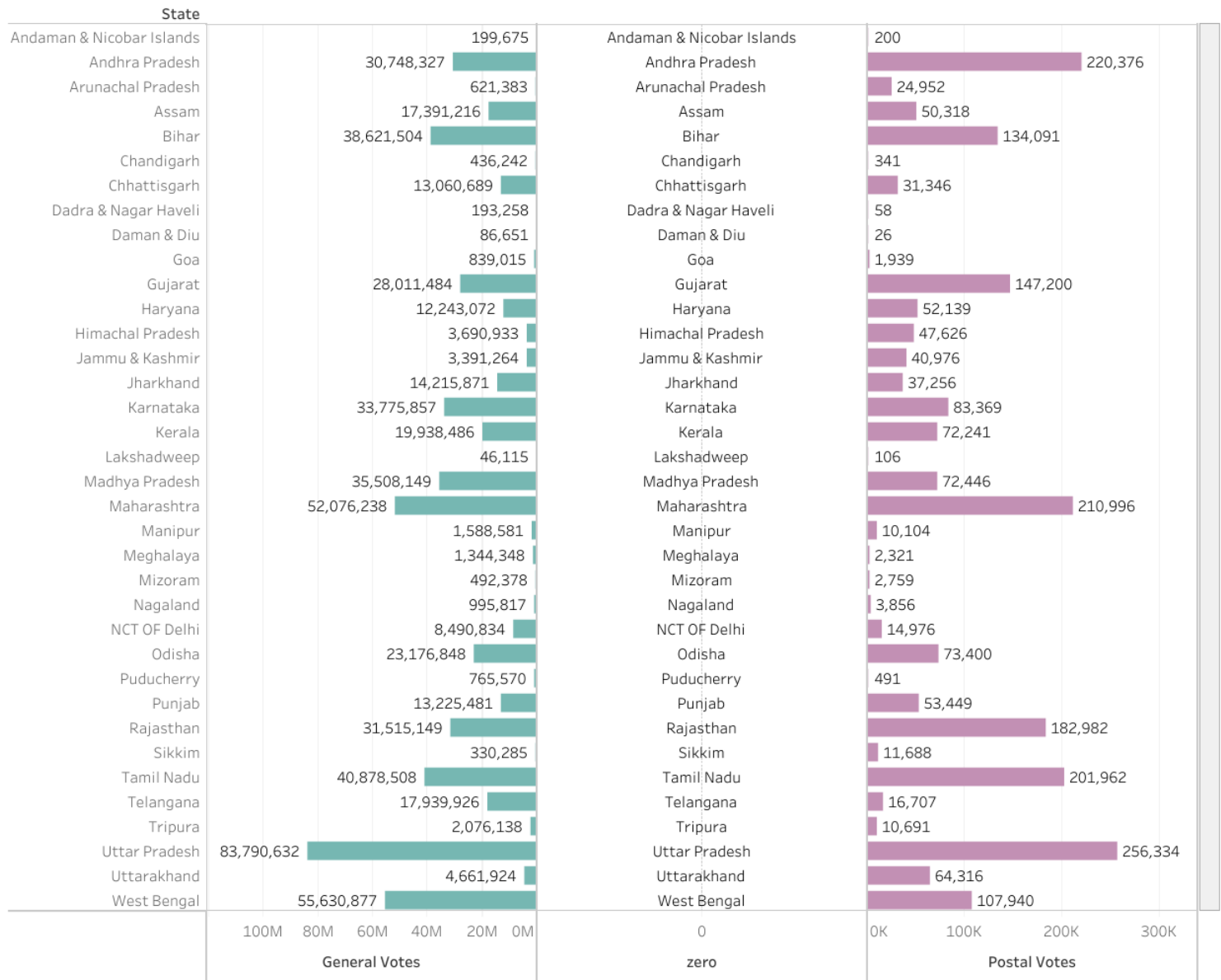
Story 1

| | | | | | | |
|-------------------------------------|--|-------------------------------------|-----------------------|---|---------------------------------|---------------------------------|
| Gender Votes divided by their .. | Total Electors&Total Winners in each Cons.. | Total postal Votes in each Party | Top 10 Winners States | Total postal votes & General votes By Stat.. | Criminal cases by State wise | Top 10 Winners By Party wise |
|-------------------------------------|--|-------------------------------------|-----------------------|---|---------------------------------|---------------------------------|



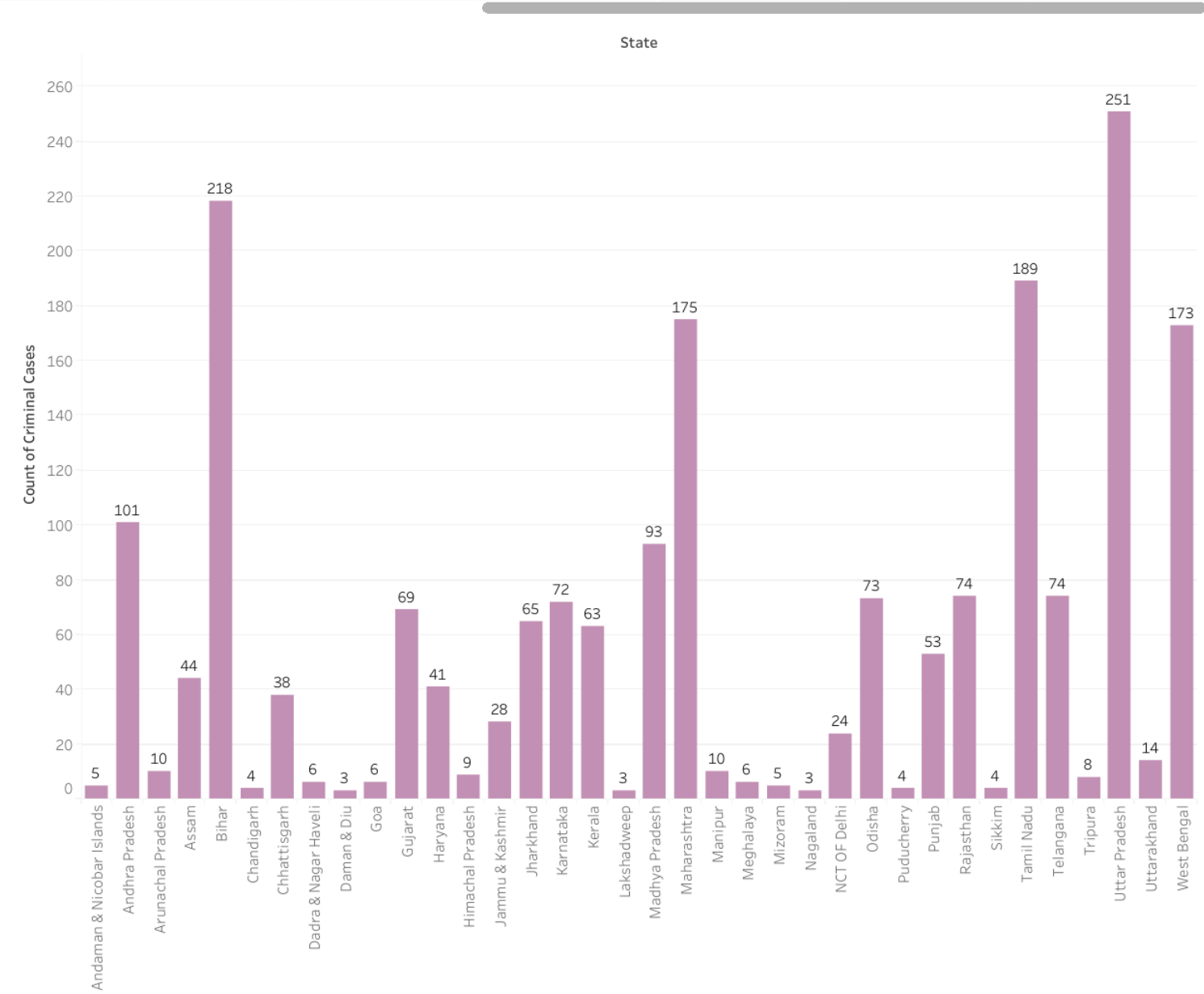
Story 1

| | | | | | | |
|-------------------------|----------------------------------|-----------------------|--|------------------------------|------------------------------|--------------------------------|
| Total Electors&Total .. | Total postal Votes in each Party | Top 10 Winners States | Total postal votes & General votes By Stat.. | Criminal cases by State wise | Top 10 Winners By Party wise | Winners By category& Educati.. |
|-------------------------|----------------------------------|-----------------------|--|------------------------------|------------------------------|--------------------------------|




Story 1

| | | | | | | |
|---------------------|----------------------------------|-----------------------|--|------------------------------|------------------------------|--|
| Total Electors&To.. | Total postal Votes in each Party | Top 10 Winners States | Total postal votes & General votes By Stat.. | Criminal cases by State wise | Top 10 Winners By Party wise | Winners By category& Educational Qualifica.. |
|---------------------|----------------------------------|-----------------------|--|------------------------------|------------------------------|--|

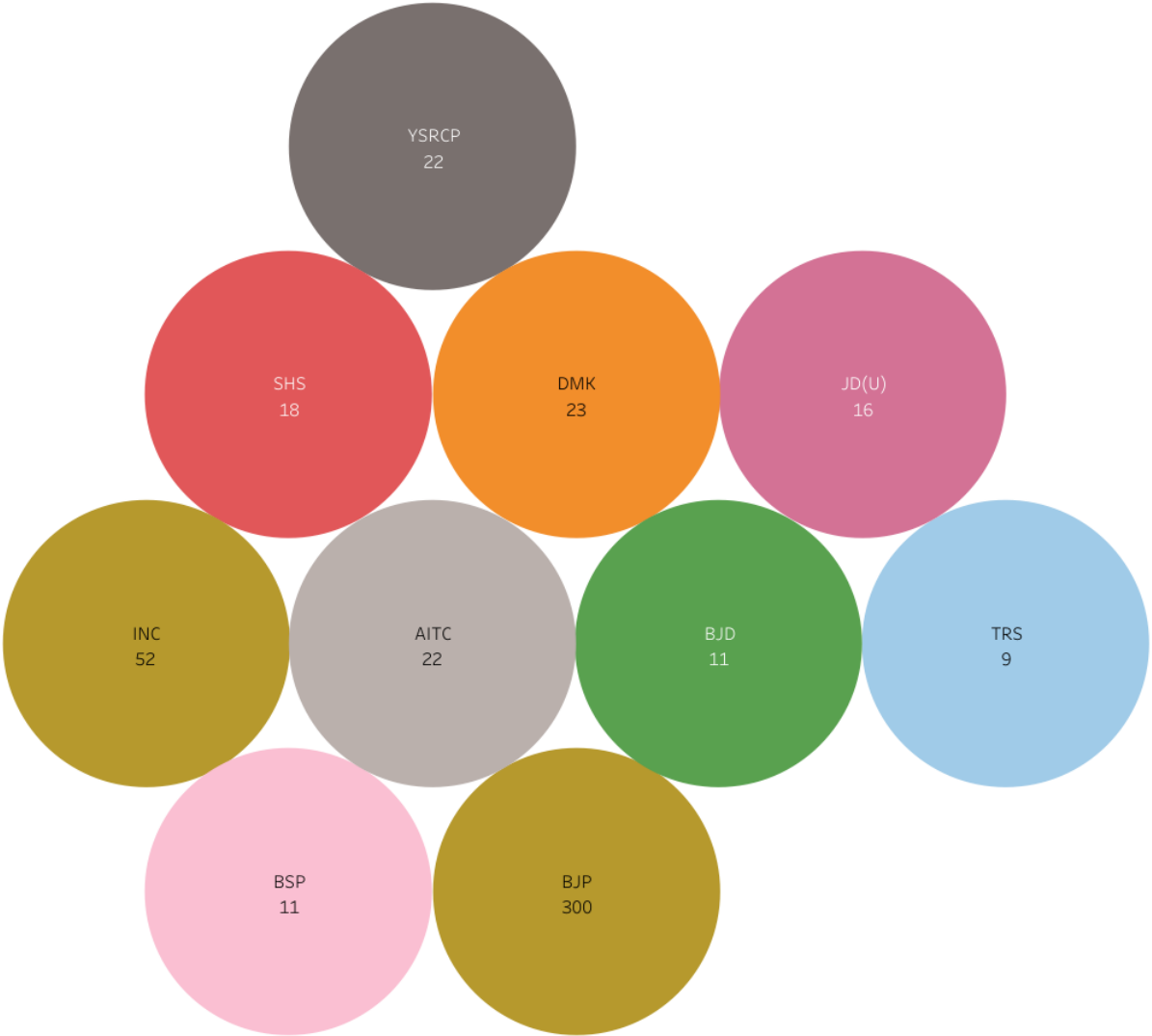


Story 1

| | | | | | | |
|---------------------|----------------------------------|-----------------------|--|------------------------------|------------------------------|--|
| Total Electors&To.. | Total postal Votes in each Party | Top 10 Winners States | Total postal votes & General votes By Stat.. | Criminal cases by State wise | Top 10 Winners By Party wise | Winners By category& Educational Qualifica.. |
|---------------------|----------------------------------|-----------------------|--|------------------------------|------------------------------|--|



Top n
20



Story 1

| | | | | | | |
|---------------------|----------------------------------|-----------------------|--|------------------------------|------------------------------|--|
| Total Electors&To.. | Total postal Votes in each Party | Top 10 Winners States | Total postal votes & General votes By Stat.. | Criminal cases by State wise | Top 10 Winners By Party wise | Winners By category& Educational Qualifica.. |
|---------------------|----------------------------------|-----------------------|--|------------------------------|------------------------------|--|



| Education | | | | | | | | | | | | | |
|-----------|------|----------|----------|-----------|-----------|-----------|----------|----------------------|------------|----------|------------------|--------|-------------------|
| Category | Null | 5th Pass | 8th Pass | 10th Pass | 12th Pass | Doctora.. | Gradua.. | Graduat e Profe.. | Illiterate | Literate | Not Available | Others | Post Gra duate |
| Null | 0 | | | | | | | | | | | | |
| GENERAL | | 2 | 8 | 35 | 49 | 17 | 103 | 73 | 1 | 1 | 0 | 14 | 96 |
| SC | | 1 | 3 | 8 | 10 | 6 | 18 | 12 | 0 | 1 | 0 | 1 | 25 |
| ST | | 1 | 1 | 2 | 10 | 0 | 11 | 14 | 0 | 0 | | 2 | 14 |

A gray, cloud-like thought bubble with a black outline. Inside the bubble, the text "THANK YOU....!" is written in a black, serif, all-caps font. The bubble has several smaller circles at the bottom, suggesting it is floating or rising.

THANK YOU....!