

List of Figures

Figures:

- Output of the Script
- Figure 1: Initiating Shell Programming
- Figure 2: Dialog Box containing Menu
- Figure 3: Dialog Box containing Dinner Menu
- Figure 4: User Input
- Figure 5: Dialog for User Confirmation
- Figure 6: The Termination

RESULT AND ANALYSIS

Result

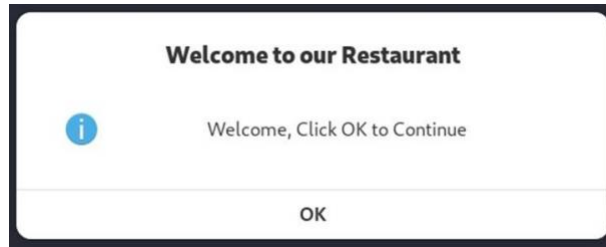


Figure 1 : Initiating shell Programming

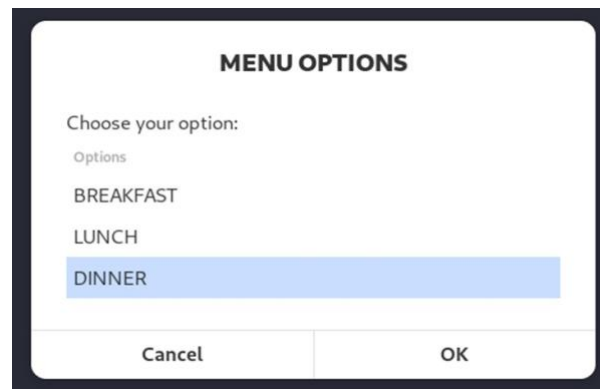


Figure 2 : Dialog Box containing Menu

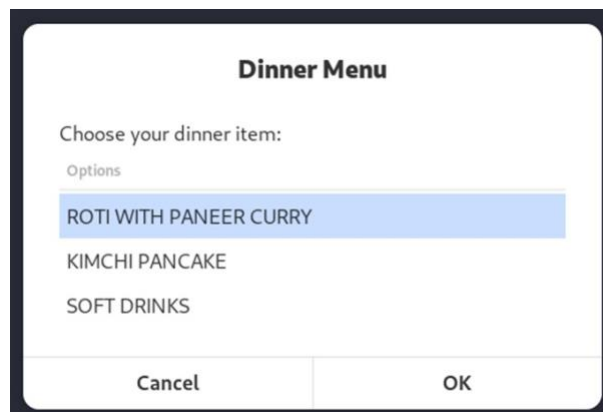


Figure 3 : Dialog Box containing Dinner Menu

Dinner

Enter the quantity for ROTI WITH PANEER CURRY:

4

Cancel

OK

Figure 4 : User Input

Confirmation

?

Your total bill is 800. Confirm your order?

No

Yes

Figure 5 : Dialog for User Confirmation

Order Confirmed

i

Your order is confirmed.
Total bill: 800

OK

Figure 6 : The Termination