



# Pizza Sales Report

Jan/2015 - Dec/2015

pizza Category

All

01-01-2015

31-12-2015

Home

Best/Worst selling

## BUSIEST DAYS & TIME

### DAYS

Orders are high from thursday to friday.

### Monthly

There are maximum orders in the months of June and May.

## SALES PERFORMANCE

### Category

Classic Pizzas has the highest sales

### size

Large size is the most selling

Large classic pizzas are the highest selling

817.86K

total revenue

38.31

avg order value

49.57K

total pizzas sold

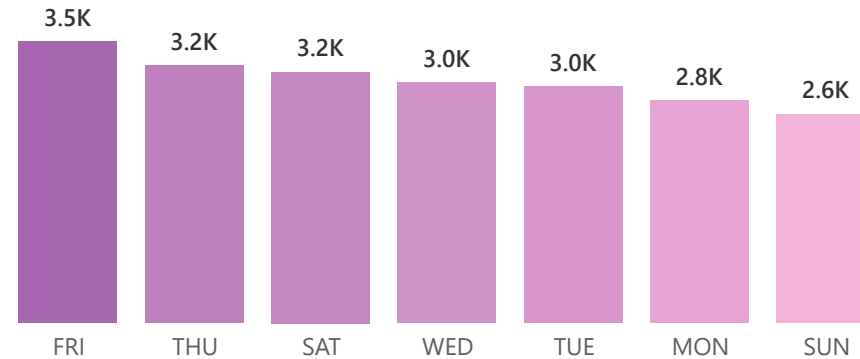
21.35K

total orders

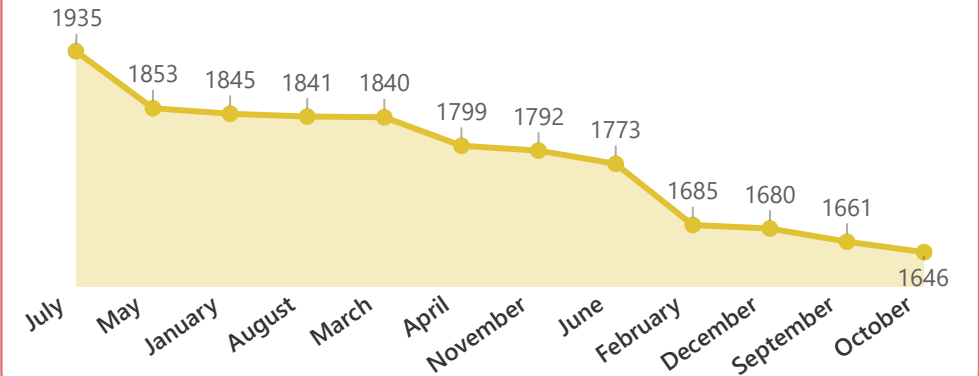
2.32

avg pizzas per...

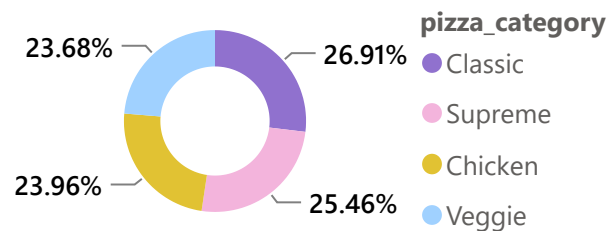
### total orders per day



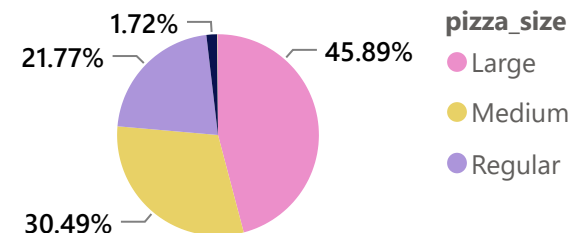
### total orders by Month




### %of sales by pizza\_category



### %of sales by pizza\_size



### total pizzas sold by pizza\_category





# Pizza Sales Report

Jan/2015 - Dec/2015

pizza Category

All

01-01-2015

31-12-2015

Home

Best/Worst selling

## BEST SELLER

### REVENUE

The Thai Chicken Pizza is the highest by revenue.

### Quantity

The Classic Deluxe Pizza is the highest by Quantity.

### Orders

The Classic Deluxe Pizza is the highest by Orders.

## WORST SELLER

### REVENUE

The Thai Chicken Pizza is the Lowest by revenue.

### Quantity

The Classic Deluxe Pizza is the Lowest by Quantity.

### Orders

The Thai Chicken Pizza is the Lowest by Orders.

817.86K

total revenue

38.31

avg order value

49.57K

total pizzas sold

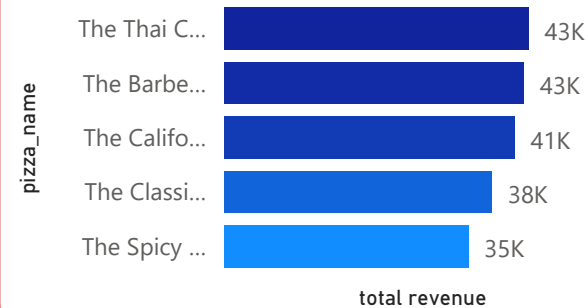
21.35K

total orders

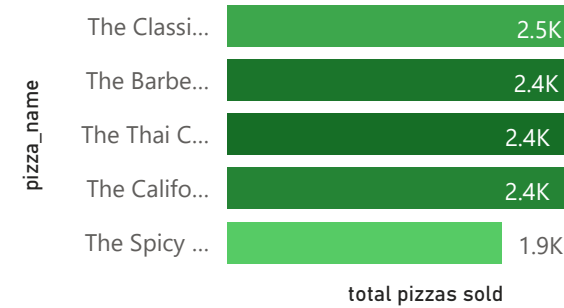
2.32

avg pizzas per...

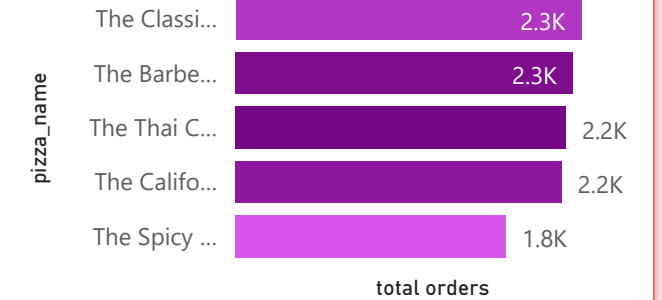
### Top 5 pizzas by Revenue



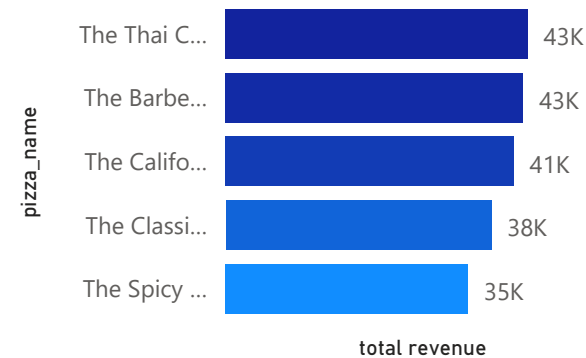
### Top 5 pizzas by Quantity



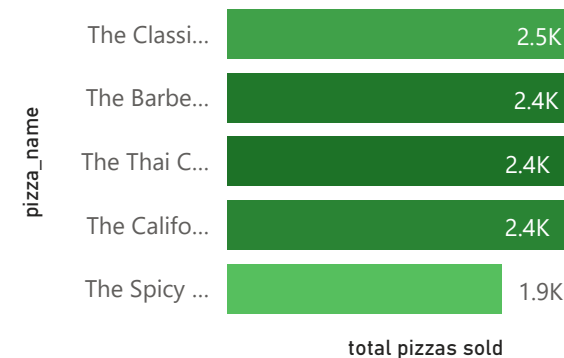
### Top 5 pizzas by Orders



### Bottom 5 pizzas by Revenue



### Bottom 5 pizzas by Quantity



### Bottom 5 pizzas by Orders

