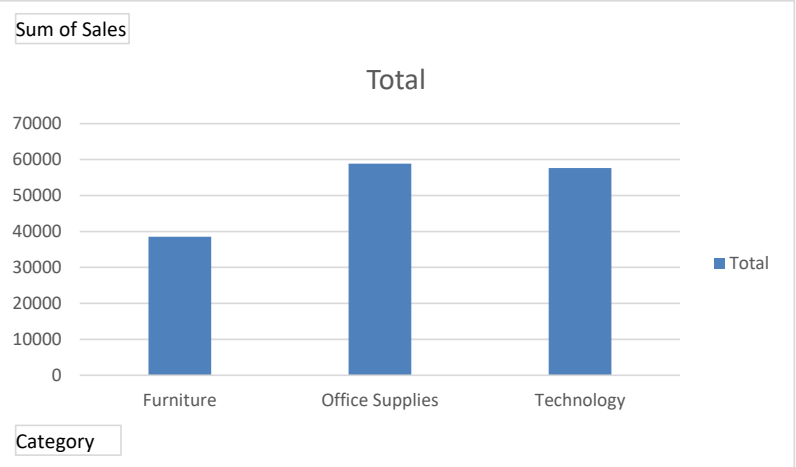


Row Labels	Sum of Sales
Furniture	38533
Office Supplies	58862
Technology	57682
Grand Total	155077

Category
Furniture
Office Supplies
Technology

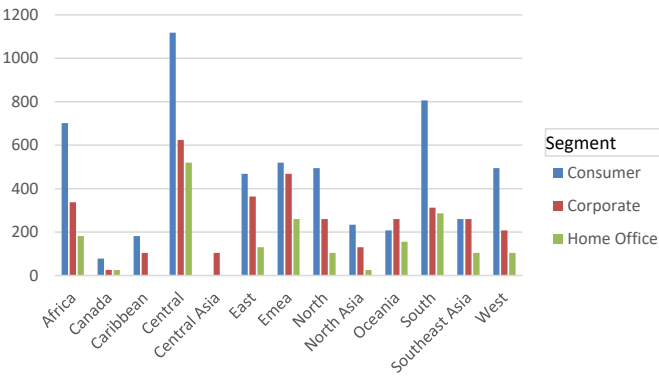
Region
Africa
Canada
Caribbean
Central
Central Asia
East
Emea
North



Segment
Consumer
Corporate
Home Office

Sum of Sales		Column Labels			
Row Labels		Consumer	Corporate	Home Office	Grand Total
Africa		702	338	182	1222
Canada		78	26	26	130
Caribbean		182	104		286
Central		1118	624	520	2262
Central Asia			104		104
East		468	364	130	962
Emea		520	468	260	1248
North		494	260	104	858
North Asia		234	130	26	390
Oceania		208	260	156	624
South		806	312	286	1404
Southeast Asia		260	260	104	624
West		494	208	104	806
Grand Total		5564	3458	1898	10920

Sum of Sales



Region

Region

- Africa
- Canada
- Caribbean
- Central
- Central Asia
- East
- Emea
- North

Category

- Furniture
- Office Supplies
- Technology

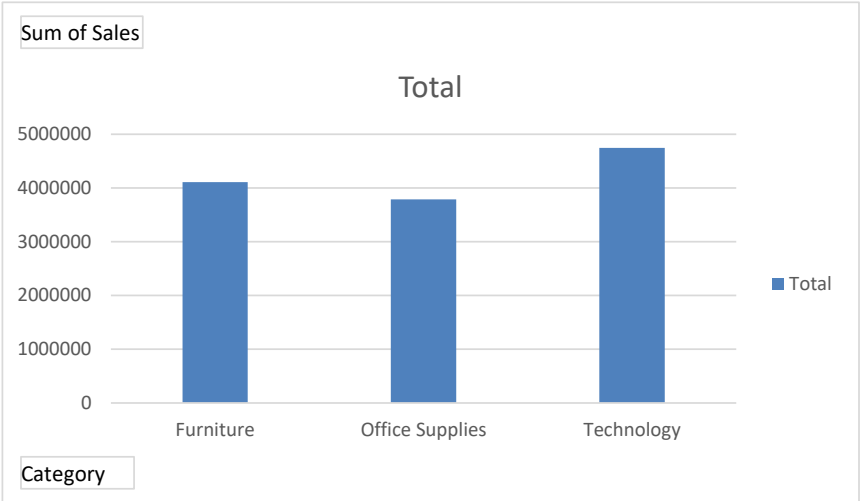
Sales

- 27
- 28
- 29
- 30
- 31
- 32
- 33
- 34
- 35
- 36
- 37

Row Labels	Sum of Sales
Furniture	4110884
Office Supplies	3787330
Technology	4744691
Grand Total	12642905

Category
Furniture
Office Supplies
Technology

Segment
Consumer
Corporate
Home Office



Region
Africa
Canada
Caribbean
Central
Central Asia
East
Emea
North

Sum of Sales	Column Labels			
Row Labels	Consumer	Corporate	Home Office	Grand Total
Africa	423751	204948	155077	783776
Canada	35717	19319	11896	66932
Caribbean	162351	104535	57395	324281
Central	1480033	850405	491961	2822399
Central Asia	369052	235552	148235	752839
East	350947	200422	127465	678834
Emea	406763	250559	148862	806184
North	643976	394220	209996	1248192
North Asia	407410	265762	175177	848349
Oceania	579564	322831	197812	1100207
South	824915	496029	280016	1600960
Southeast Asia	460754	254356	169328	884438
West	362908	225870	136736	725514
Grand Total	6508141	3824808	2309956	12642905

Segment

Consumer

Corporate

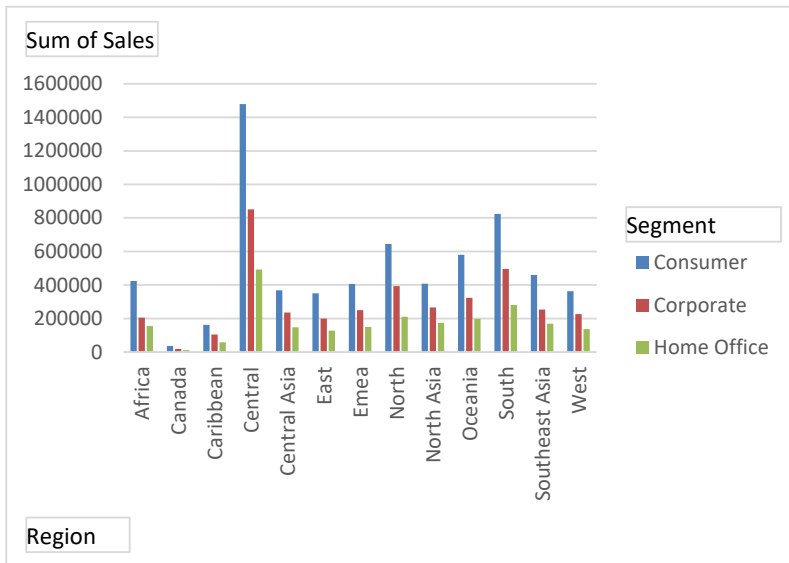
Home Office

Category

Furniture

Office Supplies

Technology



Region

Africa

Canada

Caribbean

Central

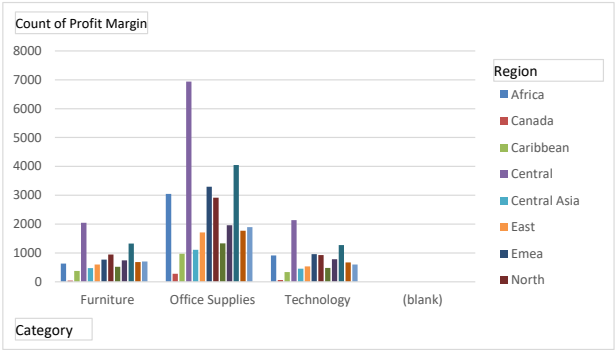
Central Asia

East

Emea

North

Count of Profit Margin		Column Labels													
Row Labels	Africa	Canada	Caribbean	Central	Central Asia	East	Emea	North	North Asia	Oceania	South	Southeast Asia	West	(blank)	Grand Total
Furniture	631	42	376	2046	478	601	770	945	522	742	1329	687	707		9876
Office Supplies	3045	277	973	6936	1111	1712	3297	2914	1332	1961	4045	1773	1897		31273
Technology	911	65	341	2135	459	535	962	926	484	784	1271	669	599		10141
(blank)															
Grand Total	4587	384	1690	11117	2048	2848	5029	4785	2338	3487	6645	3129	3203		51290



Category

Furniture

Office Supplies

Technology

Region

Africa

Canada

Caribbean

Central

Central Asia

East

Emea

North

Segment

Consumer

Corporate

Home Office