

# Sportan Best Openers

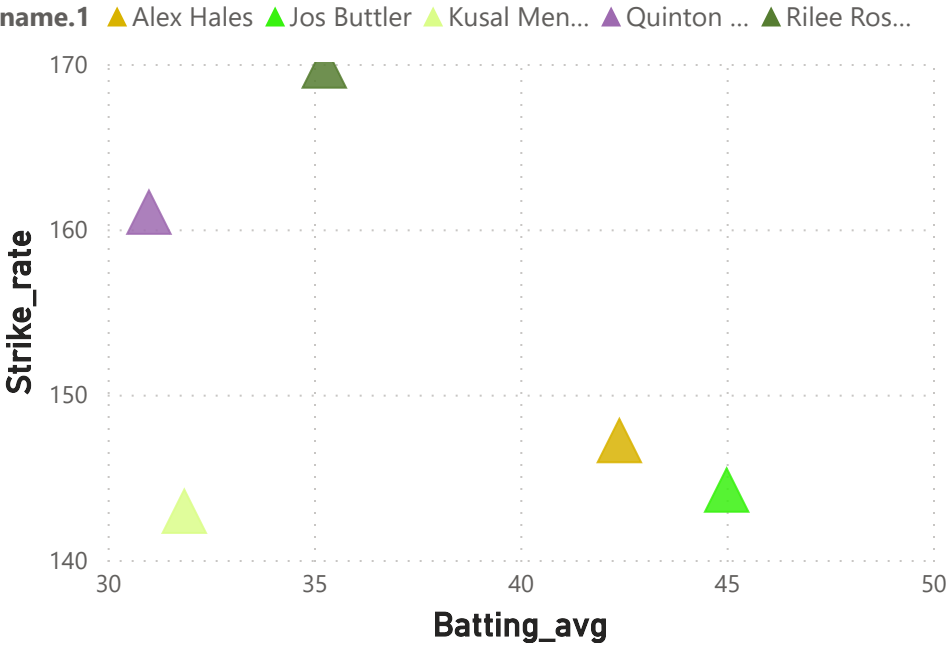
Stage

Qualifer

Super12

name.1	team	battingStyle	Batting_avg	Strike_rate	TotalRuns	Total_balls_faced	TotalInnings_Batted	Boundary %	Total_innings_Dismissal
Alex Hales	England	Right hand Bat	42.40	147.22	212	144	6	6415.09%	5
Jos Buttler	England	Right hand Bat	45.00	144.23	225	156	6	6133.33%	5
Kusal Mendis	Sri Lanka	Right hand Bat	31.86	142.95	223	156	8	5739.91%	7
Quinton de Kock	South Africa	Left hand Bat	31.00	161.04	124	77	5	7580.65%	4
Rilee Rossouw	South Africa	Left hand Bat	35.25	169.88	141	83	4	6382.98%	4
Total	-	-	37.00	150.16	925	616	29	6335.14%	25

Batting\_avg and Strike\_rate by name.1 and name.1



Batting\_avg by matchDate



Strike\_rate by matchDate



Avg\_balls\_faced by matchDate



Avg\_balls\_faced by matchDate



TotalRuns

11K

Strike\_rate

117....

Avg\_balls\_faced

13.65

Boundary %

503...

# Best Middle Order Batsman

Stage

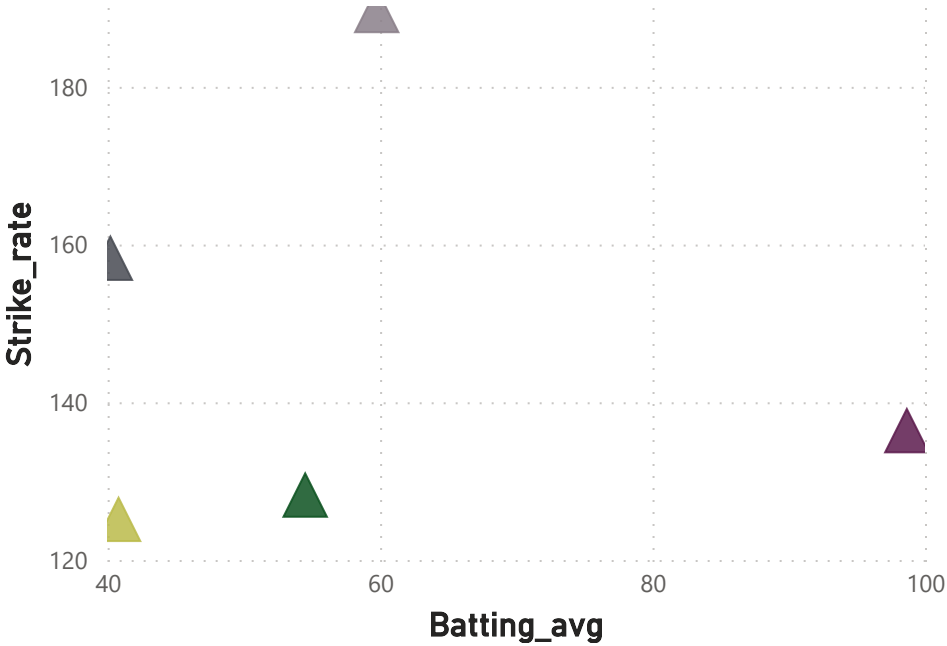
Qualifier

Super12

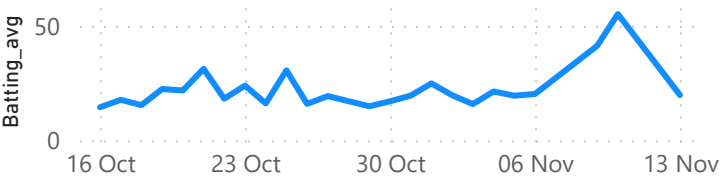
name.1	team	battingStyle	Batting_avg	Strike_rate	TotalRuns	Total_balls_faced	TotalInnings_Batted	Total_innings_Dismissal	Avg_Battir
Daryl Mitchell	New Zealand	Right hand Bat	54.50	128.24	109	85	4	2	
Glenn Phillips	New Zealand	Right hand Bat	40.20	158.27	201	127	5	5	
Lorcan Tucker	Ireland	Right hand Bat	40.80	125.15	204	163	7	5	
Suryakumar Yadav	India	Right hand Bat	59.75	189.68	239	126	6	4	
Virat Kohli	India	Right hand Bat	98.67	136.41	296	217	6	3	
Total			55.21	146.10	1049	718	28	19	

Batting\_avg and Strike\_rate by name.1 and name.1

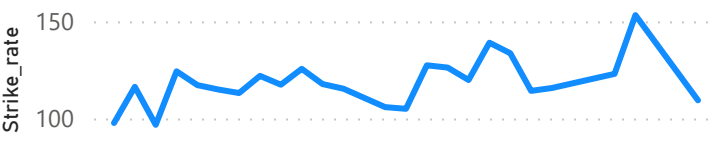
name.1 ▲ Daryl Mitc... ▲ Glenn Philli... ▲ Lorcan T... ▲ Suryaku... ▲ Virat Kohli



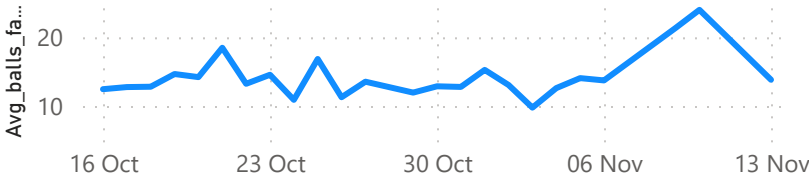
Batting\_avg by matchDate



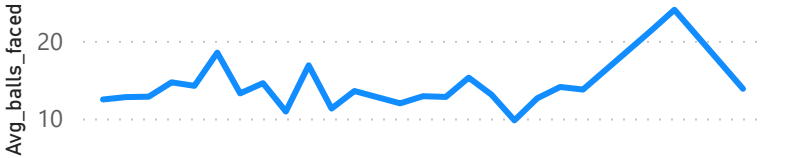
Strike\_rate by matchDate



Avg\_balls\_faced by matchDate



Avg\_balls\_faced by matchDate



TotalRuns

11K

Strike\_rate

117....

Avg\_balls\_faced

13.65

Boundary %

503...

# Best Finishers

Stage

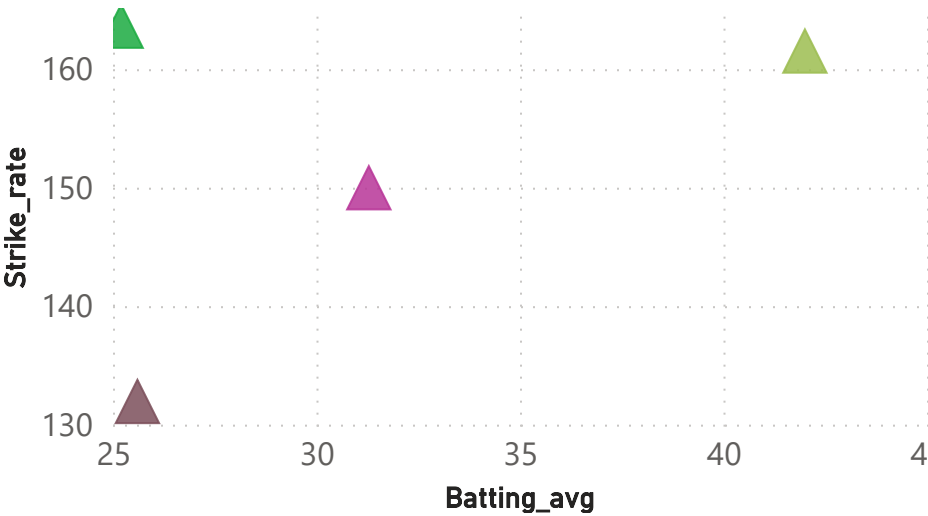
Qualifer

Super12

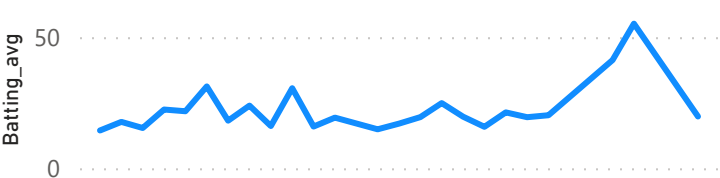
name.1	team	battingStyle	Batting_avg	Strike_rate	TotalRuns	Total_balls_faced	TotalInnings_Batted	Total_innings_Dismissal	Avg_Batting_positi
Curtis Campher	Ireland	Right hand Bat	25.20	163.64	126	77	6	5	6.0
Glenn Maxwell	Australia	Right hand Bat	39.33	161.64	118	73	4	3	5.0
Hardik Pandya	India	Right hand Bat	25.60	131.96	128	97	5	5	6.0
Marcus Stoinis	Australia	Right hand Bat	42.00	161.54	126	78	4	3	5.0
Sikandar Raza	Zimbabwe	Right hand Bat	27.38	147.97	219	148	8	8	5.0
Total			29.88	151.59	717	473	27	24	6.0

Batting\_avg and Strike\_rate by name.1 and name.1

name.1 ▲ Curtis Campher ▲ Hardik Pandya ▲ Marcus Stoinis ▲ Sikandar Raza



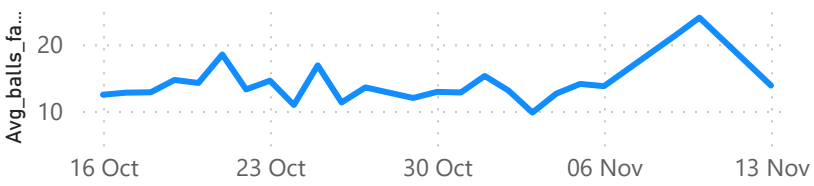
Batting\_avg by matchDate



Strike\_rate by matchDate



Avg\_balls\_faced by matchDate



Avg\_balls\_faced by matchDate



TotalRuns

11K

Strike\_rate

117....

Avg\_balls\_faced

13.65

Boundary %

503...

# Best All Rounders

Stage

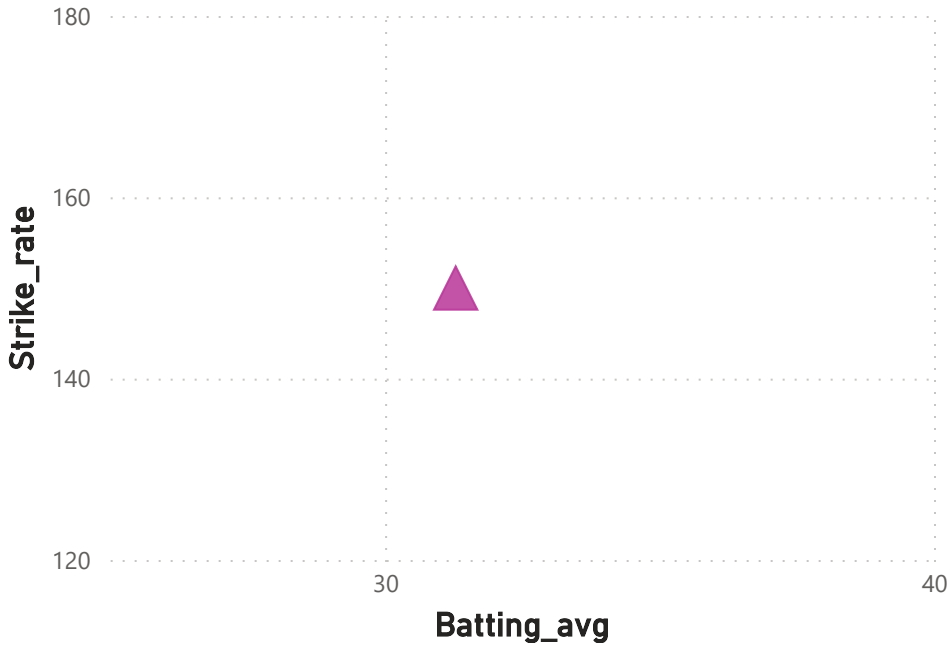
Qualifer

Super12

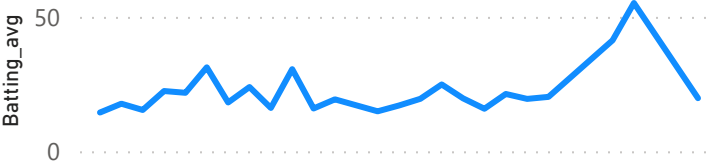
name.1	team	battingStyle	Batting_avg	Strike_rate	TotalRuns	Total_balls_faced	TotalInnings_Batted	Total_innings_Dismissal	Avg_Batting_position
Sikandar Raza	Zimbabwe	Right hand Bat	27.38	147.97	219	148	8	8	5.00
Total			27.38	147.97	219	148	8	8	5.00

Batting\_avg and Strike\_rate by name.1 and name.1

name.1 ▲ Sikandar Raza



Batting\_avg by matchDate



Strike\_rate by matchDate



Avg\_balls\_faced by matchDate



Avg\_balls\_faced by matchDate



TotalRuns

11K

Strike\_rate

117....

Avg\_balls\_faced

13.65

Boundary %

503...

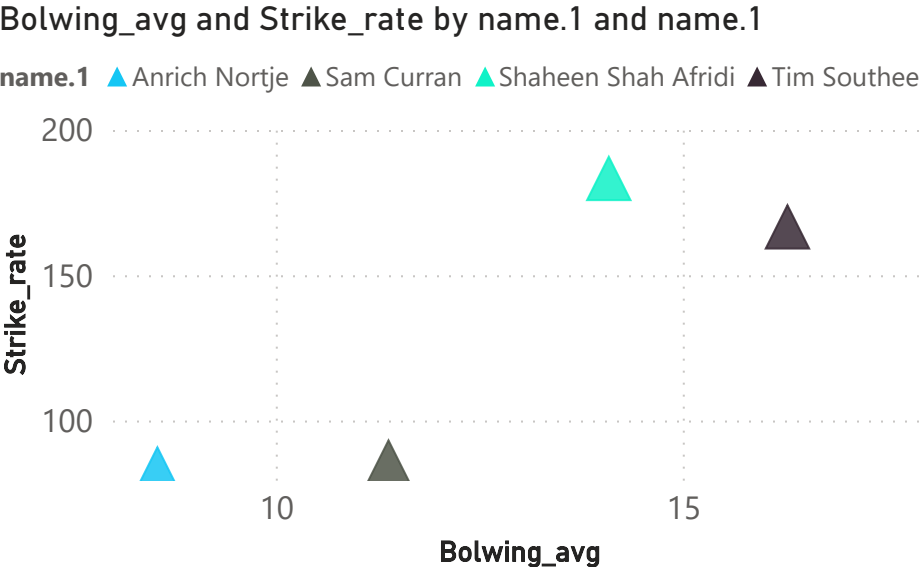
# Best Bowlers

Stage

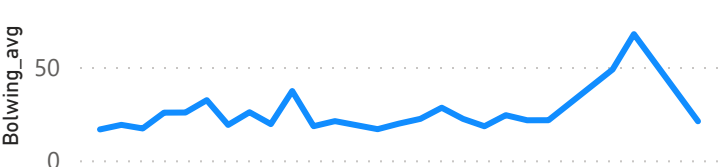
Qualifer

Super12

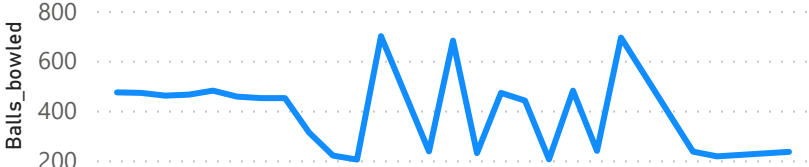
name.1	team	Balls_bowled	Bolwing_avg	Bowling_SR	Dot_ball%	Economy	Total_innings_bowled	Total_wickets
Anrich Nortje	South Africa	105	8.55	9.55	0.55	5.37	5	11
Sam Curran	England	136	11.38	10.46	0.49	6.53	6	13
Shaheen Shah Afridi	Pakistan	151	14.09	13.73	0.46	6.16	7	11
Tim Southee	New Zealand	104	16.29	14.86	0.50	6.58	5	7
Total		496	12.17	11.81	0.50	6.18	23	42



Bolwing\_avg by matchDate



Balls\_bowled by matchDate



Bowling\_SR by matchDate



Dot\_ball% by matchDate



Total\_wick...  
515

Total\_innin...  
500

Economy  
7....

Bowling\_SR  
18...

Boundary %  
50...

"I hit a lot of sixes, big sixes like him," Evin Lewis said when asked why he chose Chris ... mentor. For an upcoming left-handed opening batsman, especially in the modern game, he is a fairly smart pick.







A bruising lower-middle order batsman, and an aggressive legbreak bowler, Wanidu P ... graduated from a strong Richmond College outfit, had a fine run in Sri Lanka's 2015 ... Under-19 teams, and has made a promising start to his domestic cricket career.

A clean-hitting, wicketkeeper batsman, Heinrich Klaasen emerged on the scene at the ... that Quinton de Kock nailed down a place in the South African team, across all format ... someone who had always combined the disciplines of batting and glovework, Klaasen ... make it in either skill and establish himself as all-round option, if required.

name.1	Aaron Finch			Aayan Afzal Khan			Adam Zampa
match_id	Batting_avg	Strike_rate	TotalRuns	Batting_avg	Strike_rate	TotalRuns	Batting_avg
T20I # 1823							
T20I # 1825				5.00	71.43	5	
T20I # 1826							
T20I # 1828							
T20I # 1830							
T20I # 1832				19.00	90.48	19	
T20I # 1833							
T20I # 1834							
T20I # 1835							
T20I # 1836							
T20I # 1837							
T20I # 1838							
Total	53.50	110.31	107	12.00	85.71	24	1

name.1	Aayan Afzal Khan			Adam Zampa			Adam Zampa
match_id	Bolwing_avg	Economy	Total_wickets	Bolwing_avg	Economy	Total_wickets	Bolwing_avg
T20I # 1823							
T20I # 1825	15.00	5.00	1				
T20I # 1826							
T20I # 1828							
T20I # 1830							
T20I # 1832	16.00	5.33	1				
T20I # 1833							
T20I # 1834							
T20I # 1835							
T20I # 1836	0.00	3.50	0				
T20I # 1837							
T20I # 1838							
Total	19.00	4.75	2	16.00	6.67	5	

- name.1
- ☐ Alex Hales
- ☐ Anrich Nortje
- ☐ Hardik Pandya
- ☐ Jos Buttler
- ☐ Kusal Mendis
- ☐ Lorcan Tucker
- ☐ Sam Curran
- ☐ Shaheen Shah Afridi
- ☐ Sikandar Raza
- ☐ Suryakumar Yadav
- ☐ Virat Kohli

Batting_avg		Strike_rate		Best 11 Players			Bowling_avg		Total_wickets	
38.80		144....					13.19		53	
name.1	image	team	playingRole	battingStyle	Batting_avg	Strike_rate	bowlingStyle		Economy	Bowling...
Alex Hales		England	Opening Batter	Right hand Bat	42.40	147.22	Right arm Medium			
Anrich Nortje		South Africa	Bowler	Right hand Bat	5.00	83.33	Right arm Fast		5.37	9
Hardik Pandya		India	Allrounder	Right hand Bat	25.60	131.96	Right arm Medium fast		8.11	13
Jos Buttler		England	Wicketkeeper Batter	Right hand Bat	45.00	144.23				
Kusal Mendis		Sri Lanka	Wicketkeeper Batter	Right hand Bat	31.86	142.95	Legbreak			
Lorcan Tucker		Ireland	Wicketkeeper Batter	Right hand Bat	40.80	125.15				
Sam Curran		England	Allrounder	Left hand Bat	12.00	85.71	Left arm Medium fast		6.53	10
Total					38.80	144.07			6.51	12