

# MageINIC

[Buy Now](#)

## FEATURES

- The store admin can enable/disable the module functionality.
- The website admin can manage the "Buy Now" button title from the module configuration section.
- Users will go to the checkout page once they click the "Buy Now" button.

## Ultimate Guide for Magento 2 Buy Now

Introducing Magento 2 Buy Now button extension, customers can effortlessly make quick purchases of products by simply tapping the Buy Now button. This action directly redirects them to the checkout page, allowing them to place their orders swiftly.

- The website admin can enable or disable the functionality of a convenient plugin that empowers users to experience a swift checkout process for their selected section.
  - Furthermore, the admin has the option to customize the label displayed on the Buy Now button, which customers can readily access on the storefront.
  - The administrator has the authority to activate or deactivate the button on specific pages according to their requirements.
- 

## How to install the extension

### 1. Upload via ZIP/Archive

- Back up your store's database and web directory
  - Download the extension zip file and extract the zip file
  - Transfer the **app** folder into the **Magento2 root** directory on the server
  - Enable maintenance mode **php bin/magento maintenance:enable**
  - Run the command **php bin/magento module:enable MageINIC\_Core MageINIC\_BuyNow**
  - Run the command **php bin/magento setup:upgrade** to install the extension
  - Run the command **php bin/magento cache:clean** to clean the cache
  - Disable maintenance mode **php bin/magento maintenance:disable**
  - Check the store environment if everything is working properly. If, at any point, the store displays an error, check the Magento logger for more details.
-

# Extension Configuration

To configure the extension configuration, Please go to **Stores** → **Settings** → **Configuration** → **MagelNIC** → **Buy Now Button**.

## Buy Now Button Configuration

Buy Now Button Configuration

Here is the full configuration of module

|   |         |
|---|---------|
| Module Enable<br><small>(store view)</small>                      | Yes     |
| Button Title<br><small>(store view)</small>                       | Buy Now |
| Keep Product On Cart<br><small>(store view)</small>               | Yes     |
| Enable On Product Detail Page<br><small>(store view)</small>      | Yes     |
| Enable On WishList Products<br><small>(store view)</small>        | Yes     |
| Enable On Product Listing Page<br><small>(store view)</small>     | Yes     |
| Enable On Compare Products<br><small>(store view)</small>         | Yes     |
| Enable On Related Products List<br><small>(store view)</small>    | Yes     |
| Enable On Up-Sell Products List<br><small>(store view)</small>    | Yes     |
| Enable On Cross-Sell Products List<br><small>(store view)</small> | Yes     |
| Enable On Widget Products List<br><small>(store view)</small>     | Yes     |

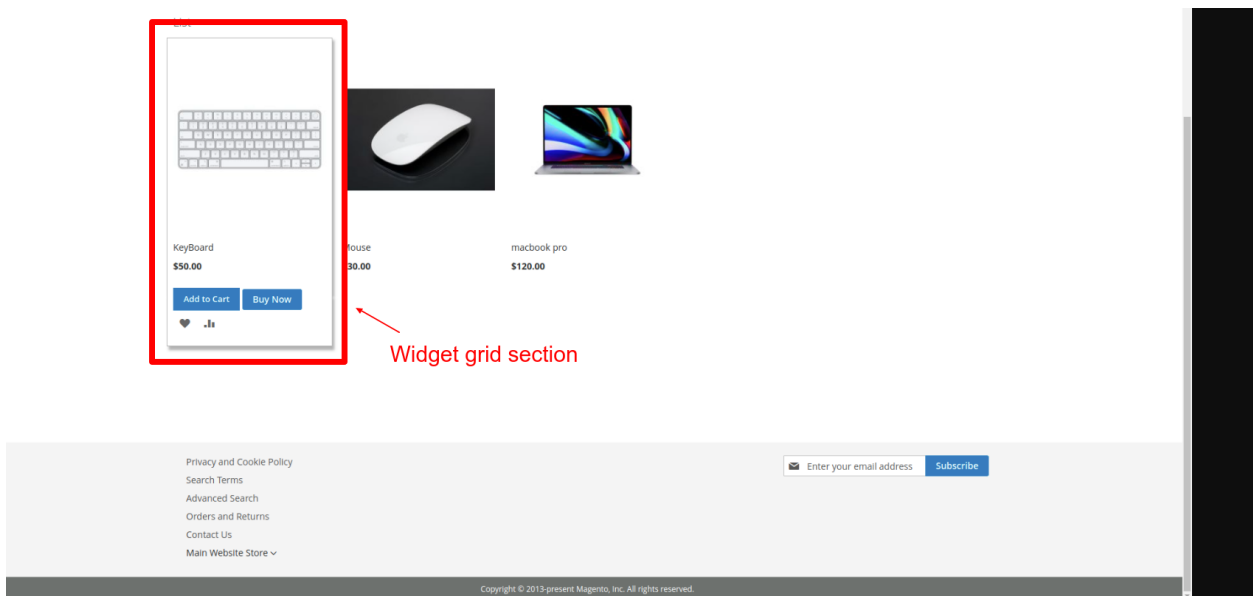
Copyright © 2023 Magento Commerce Inc. All rights reserved.

Magento ver. 2.4.6  
[Privacy Policy](#) | [Report an Issue](#)

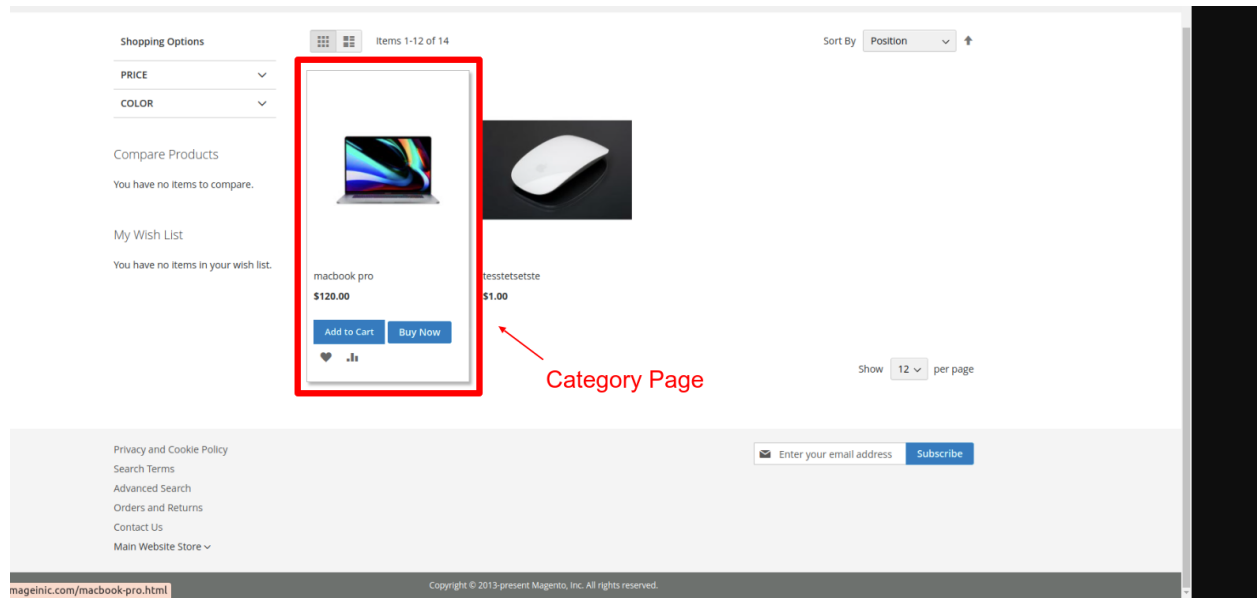
- Module Enable** - You can enable or disable this module by using this option Yes/No
- Button Title** - Please input the text for the button that you wish to showcase to customers on the storefront.
- Keep Product On Cart** - If you wish to retain the products in the cart, please select "Yes."
- Enable On Product Detail Page** - To enable the Buy Now button on the Product detail page, please set it to "Yes."
- Enable On Wishlist Product** - To enable the button on the wishlist product, please set it to "Yes."
- Enable On Product List Page** - You need to set "Yes" for the product list page.
- Enable On Compare Product** - You need to set "Yes" for the compare product.
- Enable On Related Product List** - You need to set the "Yes" for the related product list.
- Enable On Up-Sell Product List** - You need to set the "Yes" for the up-sell product list.
- Enable On Cross-Sell Product List** - You need to set the "Yes" for the cross-sell product list.
- Enable On Widget Product List** - You need to set the "Yes" for the widget product grid.

## Frontend screenshot

### Widget Grid Section



### Category Page



## Product Detail Page

## macbook pro

Be the first to review this product

**\$120.61**

IN STOCK  
SKU#: macbook pro



Qty

1

Add to Cart

Buy Now

♥ ADD TO WISH LIST

📊 ADD TO COMPARE



Product Detail Page



### Reviews

## Related Product and Up-sell Product Section

#### Related Products

Check items to add to the cart or [select all](#)



☐ macbook pro  
\$120.00

Buy Now



☐ Mouse  
\$30.00

Buy Now



☐ KeyBoard  
\$50.00

Buy Now



Related product section

#### We found other products you might like!



macbook pro  
\$120.00

Buy Now



Mouse  
\$30.00

Buy Now



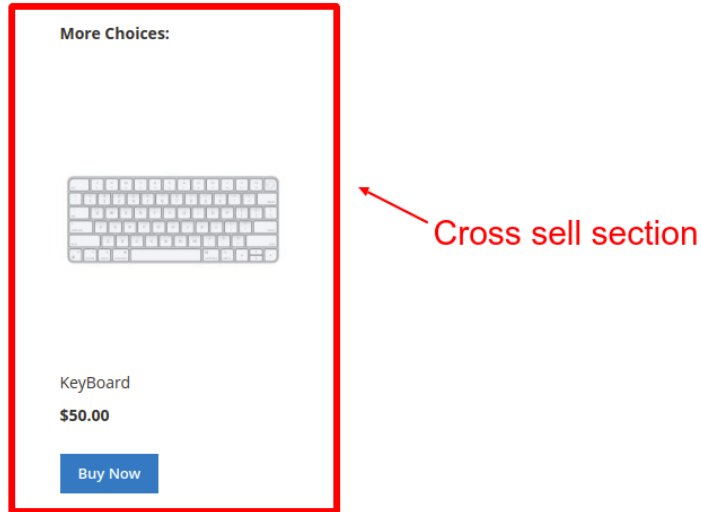
Up sell product section

[Privacy and Cookie Policy](#)

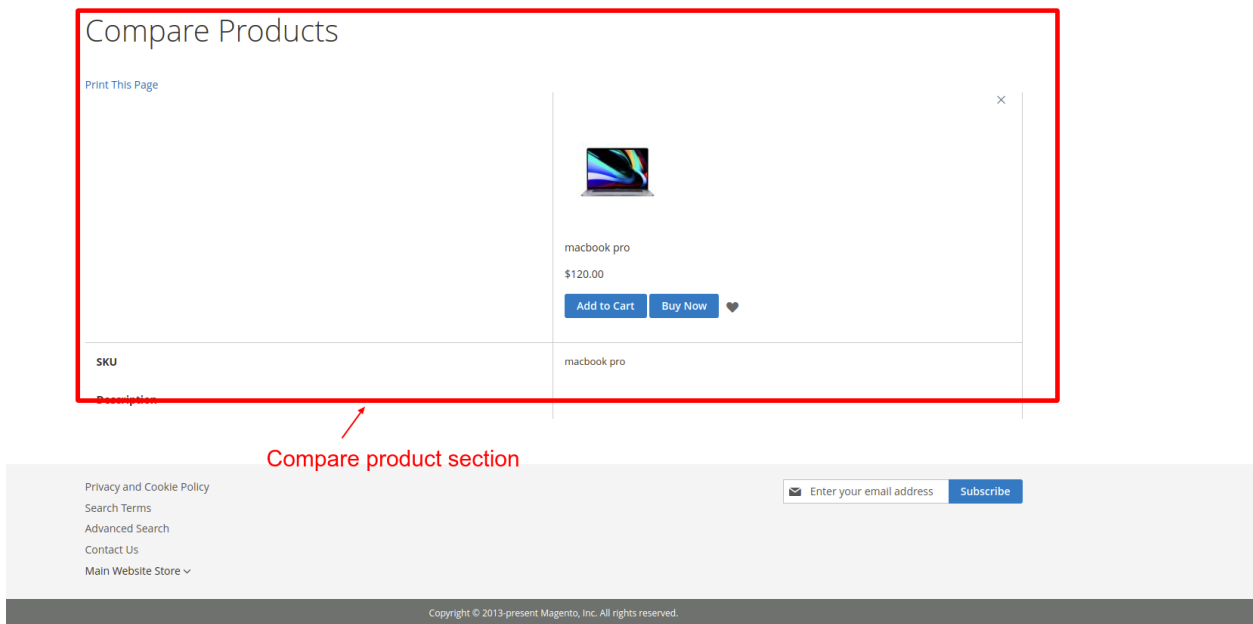
✉ Enter your email address

Subscribe

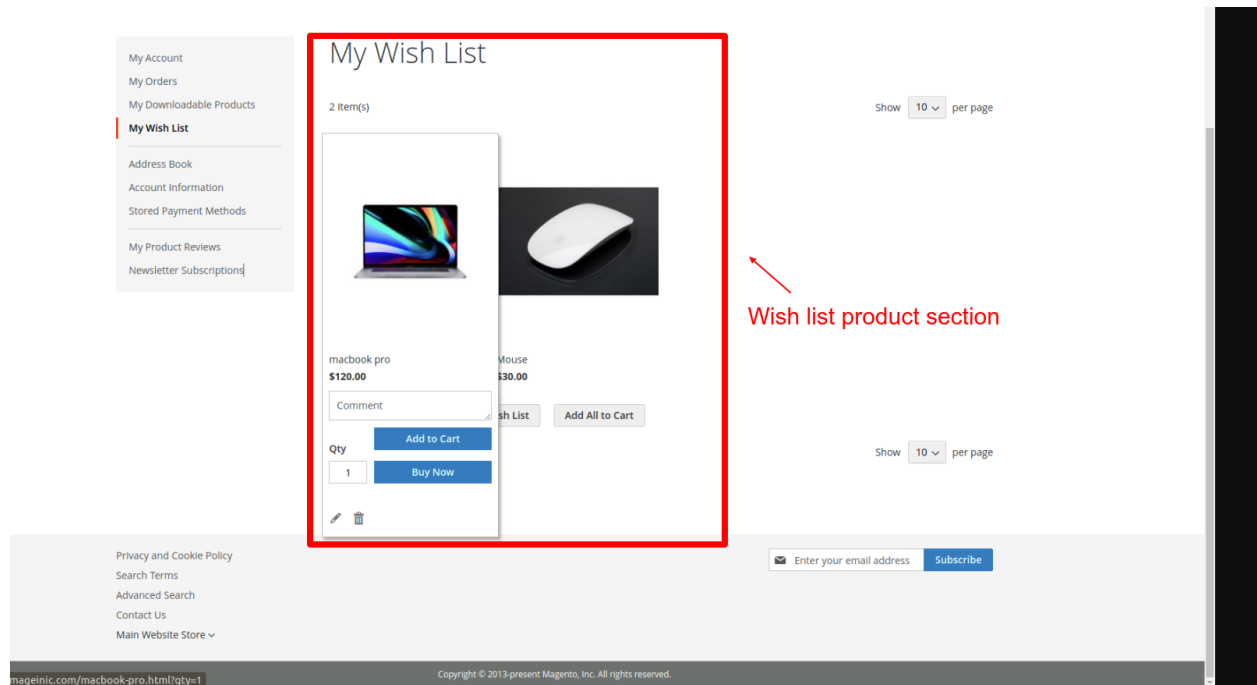
## Cross-sell Product Section



## Compare Product Page



## Wish List Product Page



## Search Result Page

