



Price Per Customer

FEATURES

- Tailor prices to craft bespoke deals for each customer.
- Create unique promotions to inspire customer engagement.
- Leverage Magento 2 rest api and graphql support for effortless price customization.

Ultimate Guide for Magento 2 Price Per Customer

The Magento 2 price per customer extension empowers you to provide enticing discounts to your clientele, fostering their loyalty to your e-commerce platform. Furthermore, this extension grants you the capability to control and tailor discounts for your devoted customers, serving as a token of appreciation for their continued support.

- Header and footer link : Display the price per customer link in the header/footer of your website to make it easily accessible to your customers. Provide a brief description of this feature to let customers know that they can receive personalized prices and individualized promotions by clicking on the link.
 - Custom title : Specify a custom title for the price per customer link.
 - Set product price customer wise : Establish individualized pricing structures tailored to each customer's unique needs and preferences.
-

How to install the extension

1. Install via composer (recommend)

- Enable maintenance mode **php bin/magento maintenance:enable**
- Run the command **composer require mageinic/price-per-customer**
- Run the command **php bin/magento module:enable MageINIC_Core MageINIC_PricePerCustomer**
- Run the command **php bin/magento setup:upgrade** to install the extension
- Run the command **php bin/magento cache:clean** to clean the cache
- Disable maintenance mode **php bin/magento maintenance:disable**
- Check the store environment if everything is working properly. If, at any point, the store displays an error, check the Magento logger for more details.

2. Upload via ZIP/Archive

- Back up your store's database and web directory
- Download the extension zip file and extract the zip file
- Transfer the **MagelNIC** folder to the Magento 2 **app/code/** directory on the server
- Enable maintenance mode **php bin/magento maintenance:enable**
- Run the command **php bin/magento module:enable MagelNIC_Core MagelNIC_PricePerCustomer**
- Run the command **php bin/magento setup:upgrade** to install the extension
- Run the command **php bin/magento cache:clean** to clean the cache
- Disable maintenance mode **php bin/magento maintenance:disable**
- Check the store environment if everything is working properly. If, at any point, the store displays an error, check the Magento logger for more details.

Extension Configuration

To configure the extension configuration, Please go to **Stores → Settings → Configuration → MagelNIC → Price Per Customer**.

General Settings

Module configuration tab

Here is full configuration of module

You can export csv from here

Copyright © 2024 Magento Commerce Inc. All rights reserved. Magento ver. 2.4.6
[Privacy Policy](#) | [Report an Issue](#)

- **Module Enable** - You can enable or disable this module by using this option Yes/No.
- **Link Name** - You can set link name from here.
- **Page Title** - You can set you custom page title from here.
- **Show Link In Top** - You can set enable and disable link in top from here.

- **Show Link In Footer** - You can set enable and disable link in footer from here.
- **Price Per Customer Page Layout** - You can set you custom page layout from here.

Import Export For Product Wise

- **Export** - You can export csv using click on export csv.
- **Import** - You can import csv using below steps from admin.

System → Data Transfer → Import → Import Settings → Entity Type → MageINIC Price Per Customer → Import Behavior → Add/Update → Select File to Import → Check Data → Import.

Configure Product Price For Particular Customer

Please go to **Admin → Catalog → Products → Edit → Price Per Customer → Price Per Customer Configuration → Add Price → Add Quantity → Save.**

Product Reviews

Images And Videos

Add Product Attachment

Add FAQs Questions

Price Per Customer

Price Per Customer

Apply Special-Price or Discount to customers for this Product.
If you want to apply Discount then must add % after Discount Value In "Add Price",
Ex: 12%.

Price Per Customer Configuration

Add custom quantity here

20 per page < 1 of 1 >

	ID	Email	Name	Website	Group	Add Price	Add Quantity	Actions
	1	roni_cost@example.com	Veronica Costello	Main Website	General	1	2	Remove

Add custom price here

Search Engine Optimization

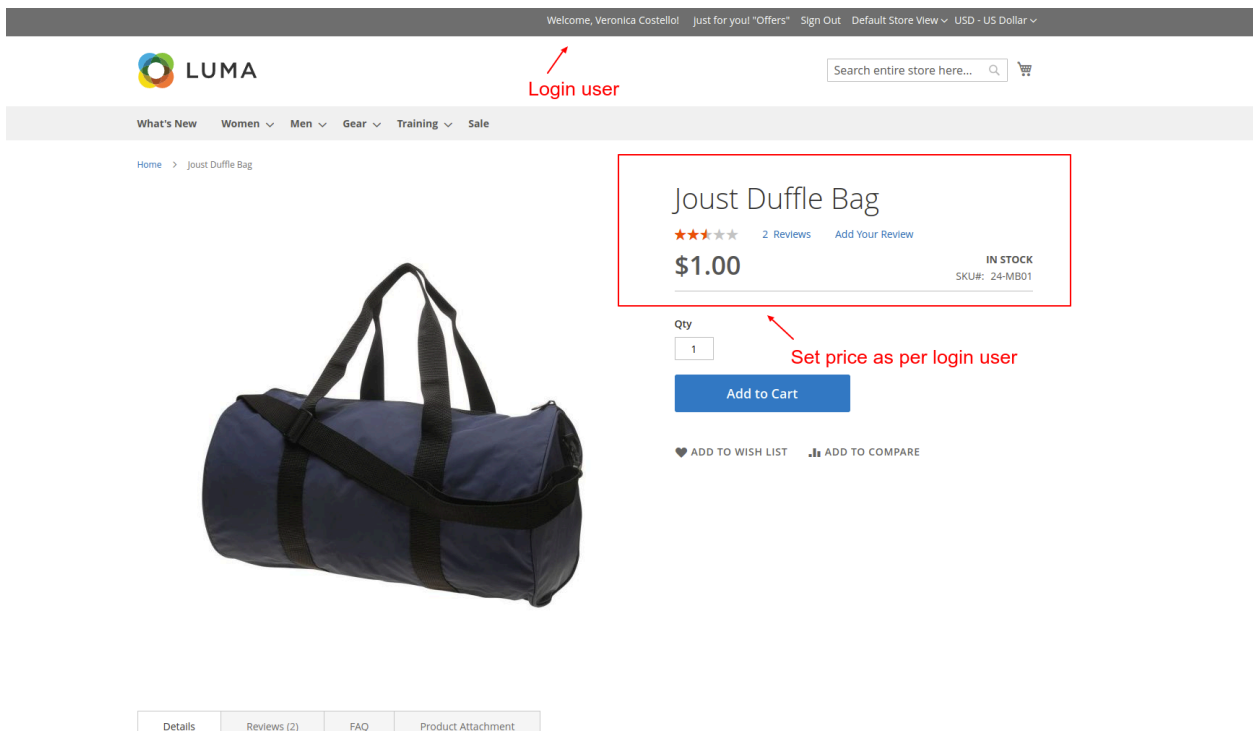
Related Products, Up-Sells, and Cross-Sells

Customizable Options

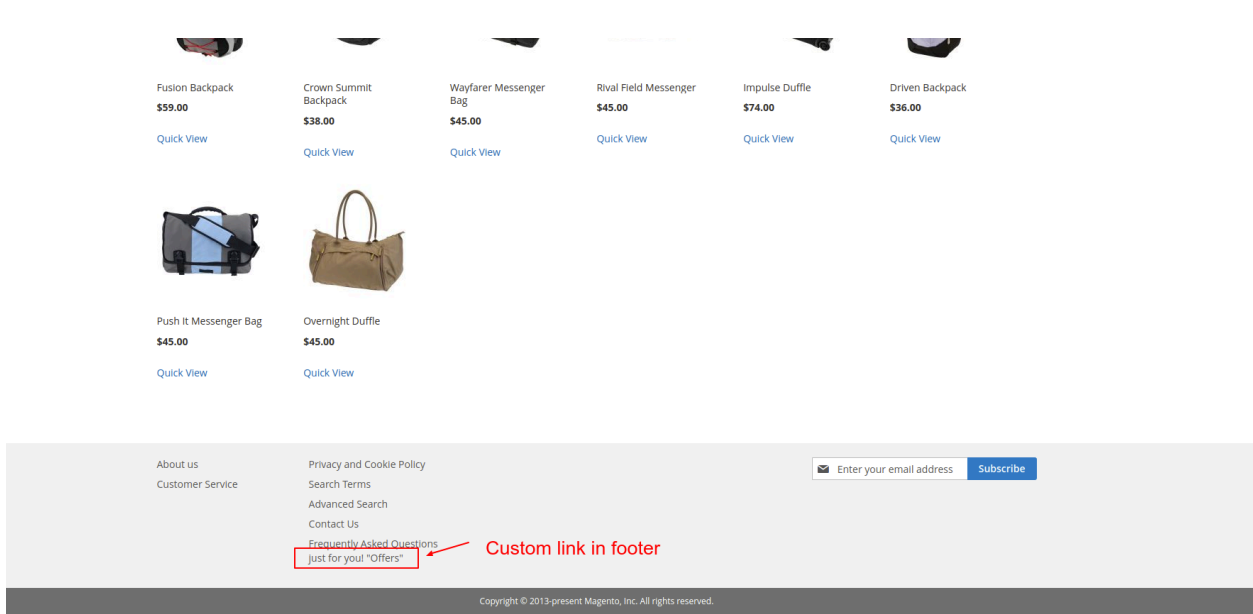
Product in Websites

Product Salable Quantity ?

Frontend screenshot





Link in Footer



Custom price product page

Special Price Products

Compare Products   2 Items


You have no items to compare.

Recently Ordered

☐ Joust Duffle Bag

[Add to Cart](#) [View All](#)


My Wish List (7 items)



Desiree Fitness Tee

\$24.00


[Add to Cart](#)



Joust Duffle Bag

★★★★☆ 2 Reviews

\$1.00




Strive Shoulder Pack


★★★★★ 2 Reviews

\$32.00 Regular Price \$105.00

[Go to Wish List](#)


Go to Wish List

Sort By Position 

Show 12  per page

About us
Customer Service

Privacy and Cookie Policy
Search Terms
Advanced Search
Contact Us
Frequently Asked Questions
Just for you! 10% Off!

 Enter your email address [Subscribe](#)

Selected custom price product page

Note

- It is required to assign the below role resource for assigning custom qty and price customer wise in the product.

- ▢ Invoices
- ▢ Shipments
- ▢ Credit Memos
- ▢ Billing Agreements
 - ▢ Actions
 - ▢ View
 - ▢ Manage
 - ▢ Place Order Using Billing Agreements
- ▢ Transactions
 - ▢ Fetch
- ▢ Catalog
 - ▢ Inventory
 - ▢ Products
 - ▢ Mass Update Attributes
 - ▢ Edit Product Design
 - ▢ Categories
 - ▢ Edit Category Design
- ▢ Customers
 - ▢ All Customers
 - ▢ Actions
 - ▢ Delete
 - ▢ Reset password
 - ▢ Invalidate tokens
 - ▢ Remote shopping assistance opt-in
 - ▢ Now Online
 - ▢ Customer Groups
 - ▢ Login as Customer
 - ▢ View Login as Customer Log
 - ▢ Carts
 - ▢ Manage carts
 - ▢ My Account
 - ▢ Marketing
 - ▢ Promotions
 - ▢ Catalog Price Rule
 - ▢ Cart Price Rules
 - ▢ Communications
 - ▢ Email Templates
 - ▢ Newsletter Template