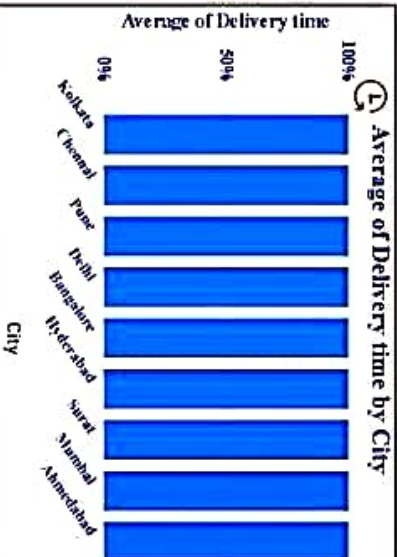


8680
Count of Avg ratings

1359590
Sum of Total ratings

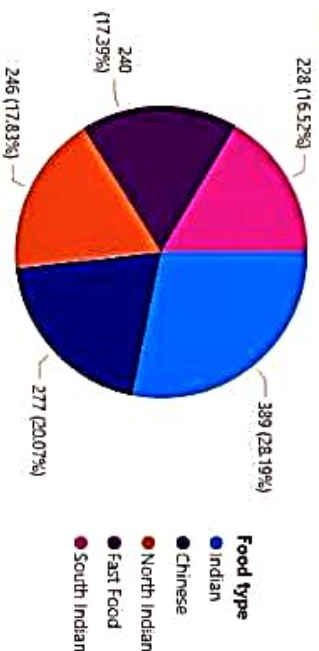
FOOD DELIVERY SERVICE DASHBOARD

- City
- ☐ Ahmedabad
 - ☐ Bangalore
 - ☐ Chennai
 - ☐ Delhi
 - ☐ Hyderabad
 - ☐ Kolkata
 - ☐ Mumbai
 - ☐ Pune
 - ☐ Surat

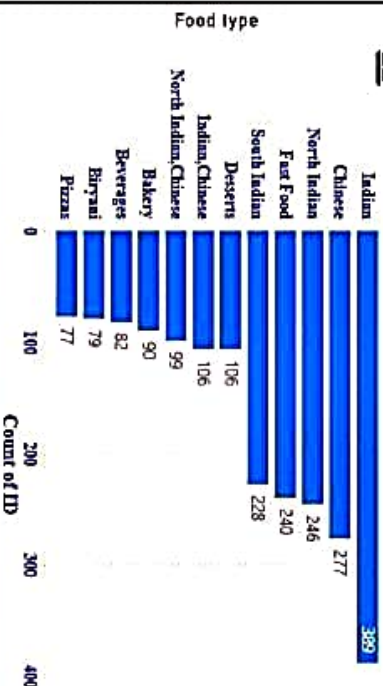


City	Sum of Delivery time	Restaurant
Kolkata	75	Conclave At Atrax
Pune	63	Hotel Rangla
Delhi	77	Kichori Lal Pan
Kolkata	58	Momazon
Hyderabad	45	Sahadara Reddy's Biryani Durbar
Kolkata	69	@ Taha-E-Nih
Kolkata	69	@69 Food Zone
Chennai	77	10 Downing Street
Kolkata	78	10 Downing Street
Ahmedabad	46	1000 Spicy
Bangalore	60	1131 Bar+Kitchen
Total	468434	

Count of Restaurant by Food type



count of food type



Analysis Summary

Insights:

- Indian food is the most common(389).
- Kolkata ana Delhi have longer delivery times.
- Mixed cuisines like "Indian, Chinese" are growing.
- Restaurants in Kolkata appear most in top delivery performers.

Recommendations:

- Improve delivery efficiency in high-delay cities.
- Promote top-performing restaurants.
- Streamline food type categories.
- Focus on most popular food types (Indian, Chinese).

Food type

- ☐ Afghan,Arabian,Indian,Tandoor
- ☐ Afghan,Biryani
- ☐ Afghan,Mughlai
- ☐ American
- ☐ American Beverages Fast Food
- ☐ American Chinese Continental Desserts
- ☐ American Chinese Indian
- ☐ American Continental
- ☐ American Continental Italian Pastas Snacks Desserts Beverages
- ☐ American European Continental