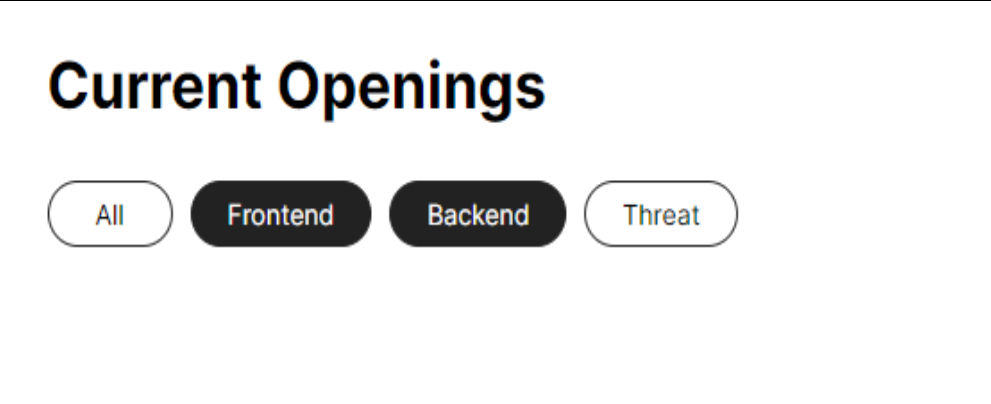
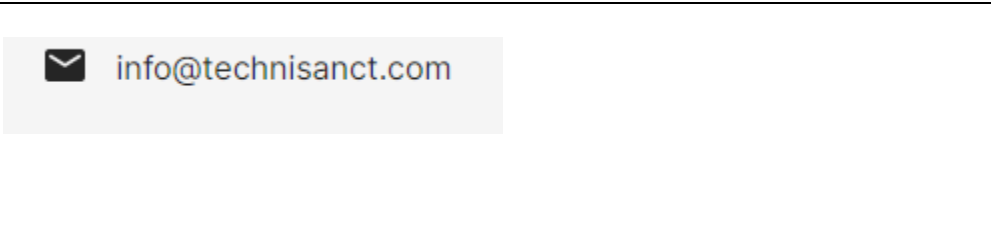
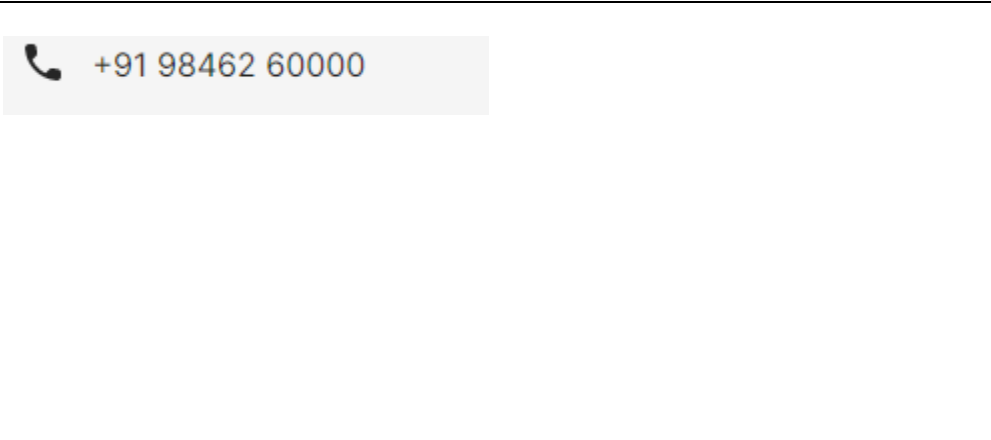



IDENTIFIED BY :- SREELEKSHMI MADHAV

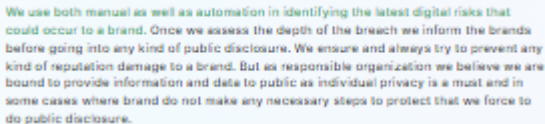
REPORTED TO :- JISSMOL JOSE

DATE :- 10 April 2023

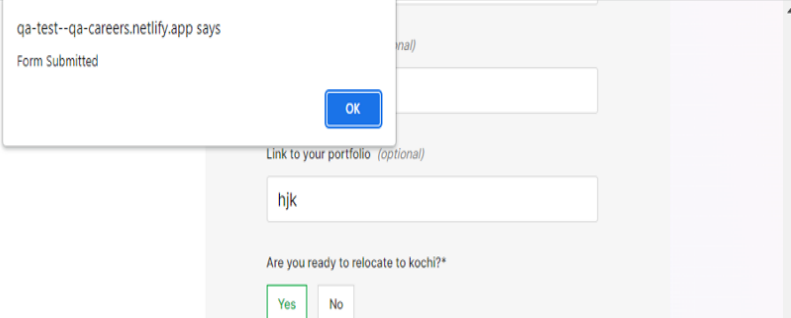
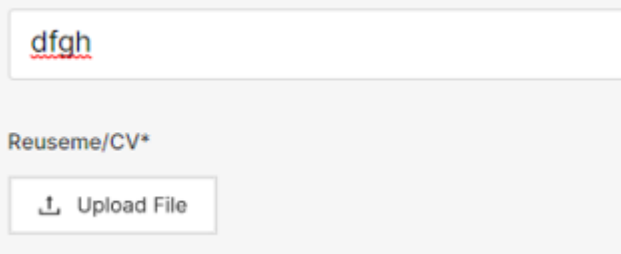
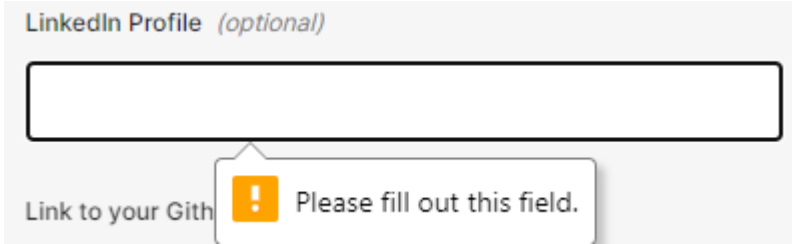
ENVIRONMENT DETAILS :- WINDOWS, PDF

TECHNISANCT CAREERS			
HOME			
Bug ID	Bug Description	Steps To Reproduce	Screenshots
1	Filter not working as expected in the "Current Openings" section and we can select more than one button at a time.	<ol style="list-style-type: none">1. Open the link2. Check Home page3. Check current openings	
2	Mail box given at the below of the Home page is not clickable.	<ol style="list-style-type: none">1. Open the link2. Check the Home page3. Click the mail box	
3	Phone number given at the below of the Home page is not redirect to call loge in windows chrome browser and Android.	<ol style="list-style-type: none">1. Open the link2. Check the Home page3. Click the phone number	
4	Home, About modules in the below of the page	<ol style="list-style-type: none">1. Open the link2. Check the Home page	

	are clickable but it not taking to top of the page.	3. Check the Home and About tabs	
5	Screen resolution is changing the alignment of the contents in both Windows and Android.	<ol style="list-style-type: none"> 1. Open the link 2. Check the Home page 3. Check screen resolution in both windows and android 	
6	Spelling mistake occurs in the location details.	<ol style="list-style-type: none"> 1. Open the link 2. Check the home page 3. Check the location details 	<p>Contact us</p> <p> Tsanct Technologies Pvt Ltd. No.21, 1st Cross, Achaiah Shetty Layout RMV Extension, Bangalore Karnataka, India - 560080</p>

ABOUT			
Bug ID	Bug Description	Steps To Reproduce	Screenshots
1	Font and font size is different in the content.	<ol style="list-style-type: none"> 1. Open the link 2. Check the About page 	
2	Screen resolution is changing the alignment of the contents in both Windows and Android.	<ol style="list-style-type: none"> 1. Open the link 2. Check the About page 3. Check screen resolution in both windows and android 	

3	Home and About page are clickable but it is not taking to top of the page.	<ol style="list-style-type: none"> 1. Open the link 2. Check the About page 3. Check the Home and About tabs 	

CANDIDATE DETAILS SUBMISSION FORM			
Bug ID	Bug Description	Steps To Reproduce	Screenshots
1	Can submit the form without filling the mandatory fields.	<ol style="list-style-type: none"> 1. Open the link 2. Fill the columns 	
2	Mandatory fields are not working, because we can unable to upload the resume.	<ol style="list-style-type: none"> 1. Open the link 2. Upload resume 	
3	Linkedin profile is mentioned as optional but it is treating as mandatory, because with out filling this we can not able to submit the form. When we click on the submit button without adding these details it is back to the unfilled section.	<ol style="list-style-type: none"> 1. Open the link 2. Check the submission form 	
4	Characters are works in the	<ol style="list-style-type: none"> 1. Open the link 	

	current and expected annual CTC.	2. Enter characters	<div> <div>Current Annual CTC</div> <div> <div>INR ▾</div> <div>sixty</div> </div> </div> <div> <div>Expected Annual CTC</div> <div> <div>INR ▾</div> <div>one</div> </div> </div>
5	The spelling of Resume is not correct in the upload Resume/CV section.	1. Open the link 2. Check the spelling	<div>dfgh</div> <div>➔ Reuseme/CV*</div> <div>Upload File</div>
6	Can select all the columns in the “offered position” at a time.	1. Open the link 2. Check the columns	<div>If offered a position how soon can you join?*</div> <div> <div>Immediately</div> <div>< 2 weeks</div> <div>< 1 month</div> </div> <div> <div>< 2 months</div> <div>< 3 months</div> <div>Over 3 months</div> </div> <div>Which age bracket do you belong to?*</div>
7	We can submit the form by filling incorrect email id.	1. Open the link 2. Fill invalid data 3. Submit the form	<div>Apply for this role</div> <div>Name*</div> <div>ftryty</div> <div>Email*</div> <div>➔ abc123</div> <div>Where do you live?*</div>
8	When we uploaded the CV, then it does not show the CV is uploaded or not.	1. Open the link 2. Check the section	<div>Reuseme/CV*</div> <div>Upload File</div>
ASSUMPTION			
9	In the submission form “Requirements, Nice to have, Key responsibilities” these three contain same contents and it	1. Open the link 2. Check the contents	

	is not looks like an original language.		<ul style="list-style-type: none">• Lorem ipsum dolor sit amet consectetur.• Nunc purus erat eget quam.• Risus elit id morbi purus tempus id tempus quis.• In ullamcorper in ipsum sem. Bibendum auctor bibendum neque placerat pretium vitae. <p>Nice to have (not mandatory)</p> <ul style="list-style-type: none">• Lorem ipsum dolor sit amet consectetur.• Nunc purus erat eget quam.• Risus elit id morbi purus tempus id tempus quis.• In ullamcorper in ipsum sem. Bibendum auctor bibendum neque placerat pretium vitae. <p>Key Responsibilities</p> <ul style="list-style-type: none">• Lorem ipsum dolor sit amet consectetur.• Nunc purus erat eget quam.• Risus elit id morbi purus tempus id tempus quis.• In ullamcorper in ipsum sem. Bibendum auctor bibendum neque placerat pretium vitae.
10	The same content is in the starting paragraph.	<ol style="list-style-type: none">1. Open the link2. Check the contents	<p>Lorem ipsum dolor sit amet consectetur. Nunc purus erat eget quam. Risus elit id morbi purus tempus id tempus quis. In ullamcorper in ipsum sem. Bibendum auctor bibendum neque placerat pretium vitae.</p>