



Action Construction Equipment Ltd.

OPEN

619.80

HIGH

644.70

LOW

608.20

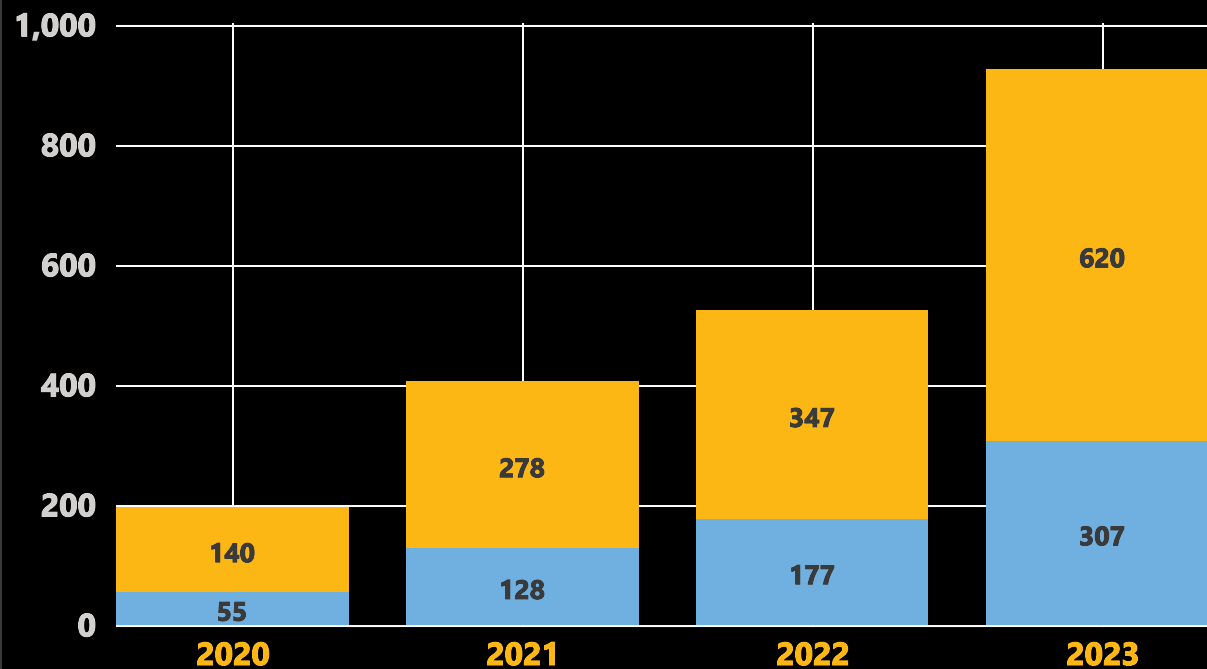
CLOSE

615.40

"It's far better to buy a wonderful company at a fair price than to buy a fair company at a wonderful price"

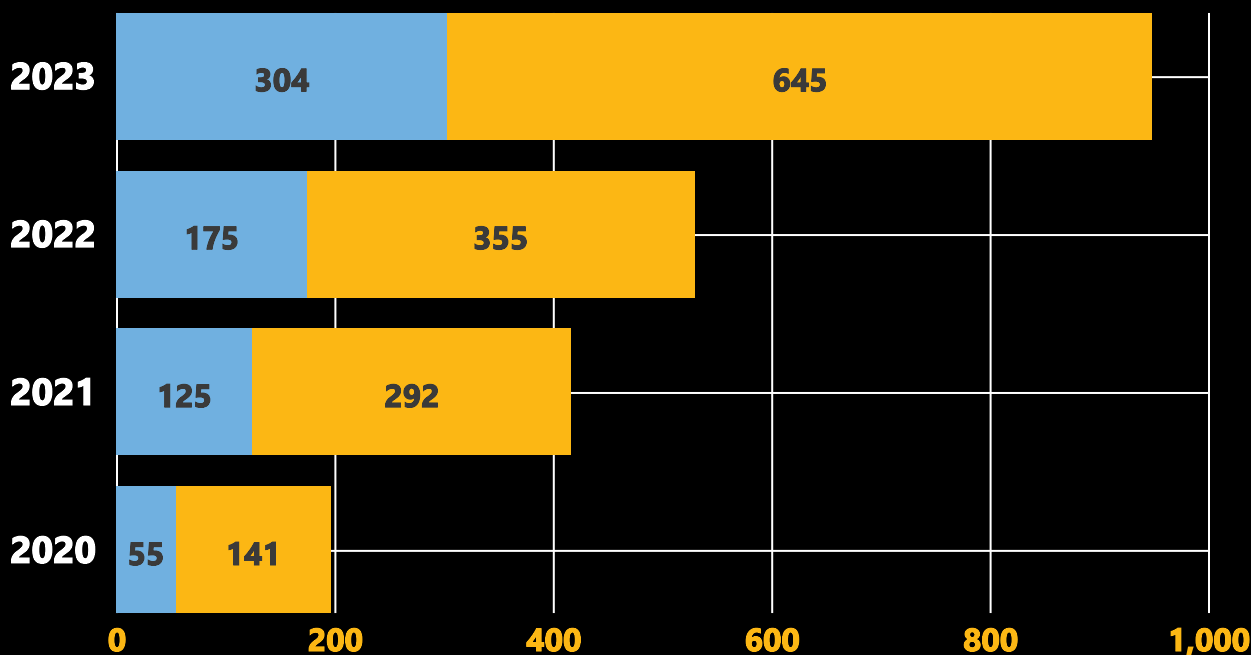
ACE Market Summary

● Close ● Open



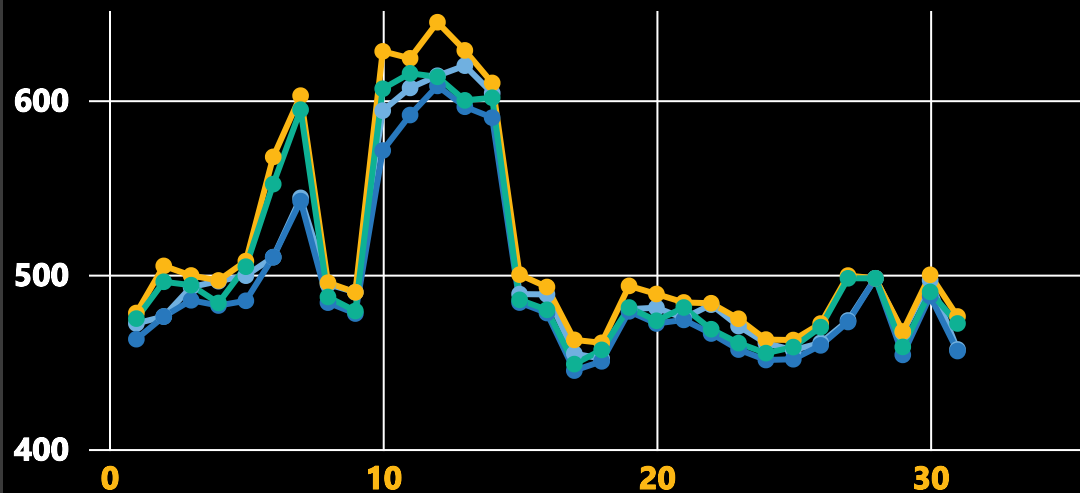
ACE Market Summary

● Low ● High



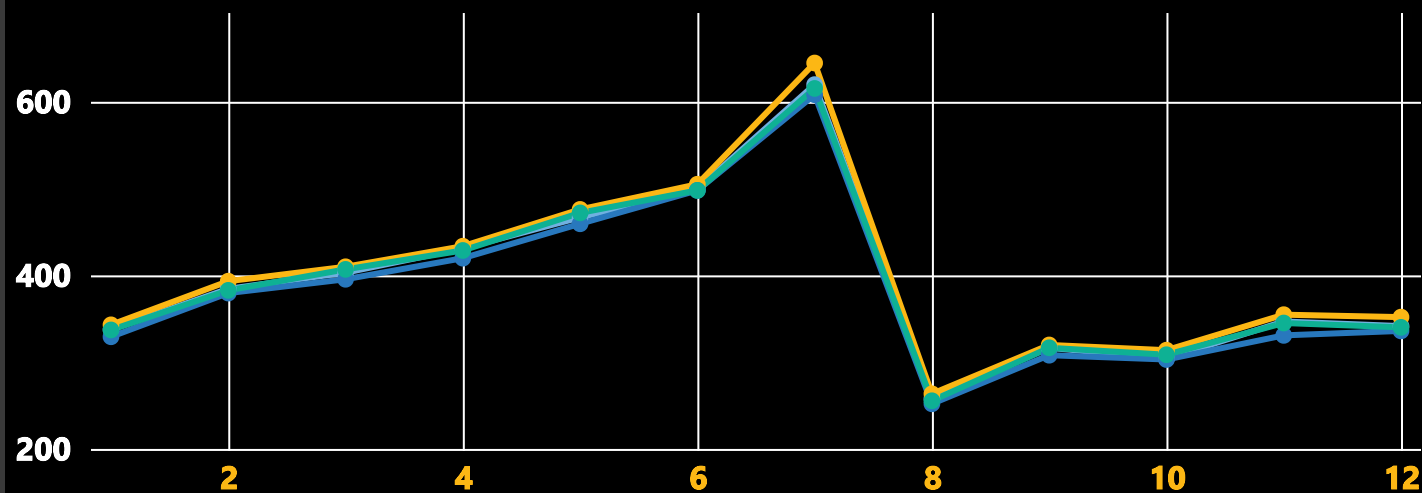
ACE STOCK DAY-WISE

● Max of Open ● Max of High ● Max of Low ● Max of Close



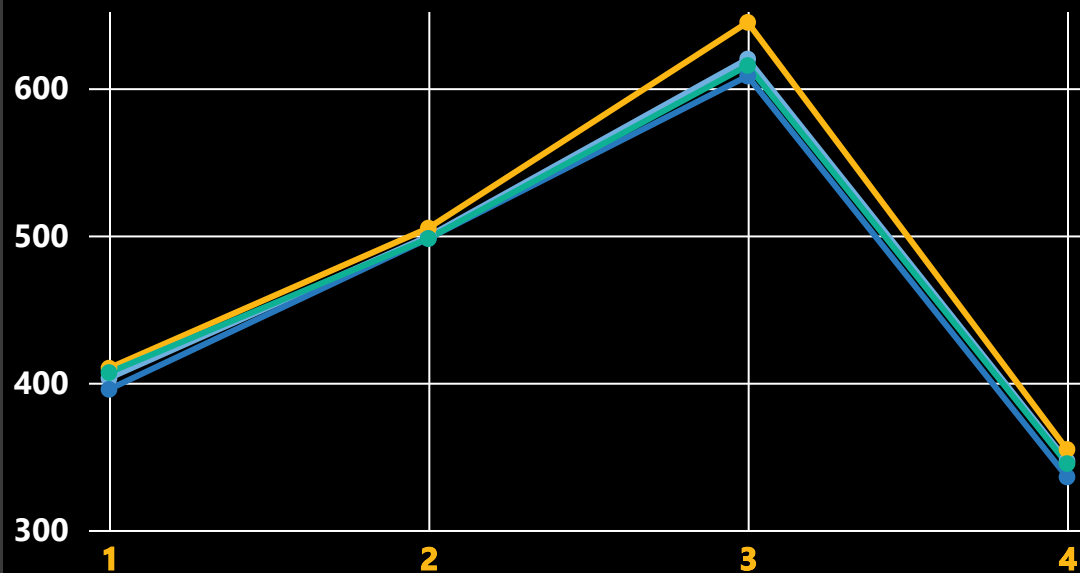
ACE STOCK MONTHLY BASIS

● Max of Open ● Max of High ● Max of Low ● Max of Close



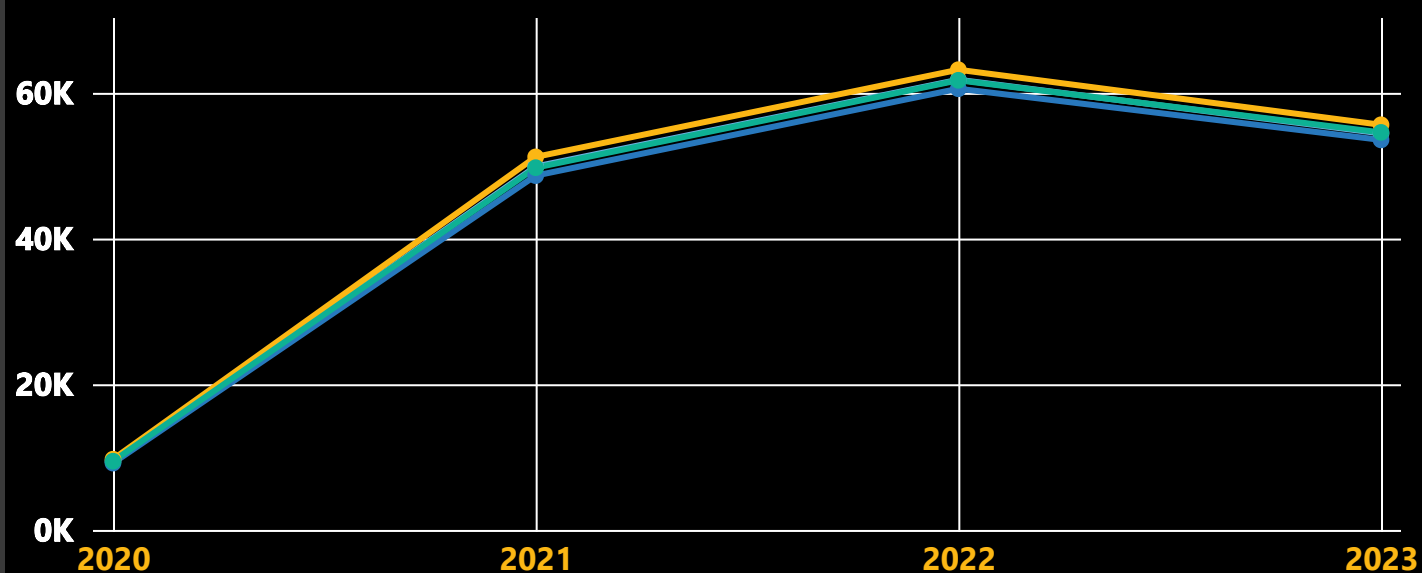
ACE STOCK QUARTERLY BASIS

● Max of Open ● Max of High ● Max of Low ● Max of Close



ACE STOCK YEARLY BASIS

● Sum of Open ● Sum of High ● Sum of Low ● Sum of Close



Year	Quarter	Month	Day	Sum of Open	Sum of High	Sum of Low	Sum of Close
2020	Qtr 3	July	17	59.20	63.15	59.20	61.80
2020	Qtr 3	July	20	61.90	62.30	59.50	60.10
2020	Qtr 3	July	21	60.60	61.60	59.40	59.50
2020	Qtr 3	July	22	59.65	59.85	57.85	58.45
2020	Qtr 3	July	23	58.80	60.40	58.70	59.60
2020	Qtr 3	July	24	59.40	60.20	58.10	58.65
2020	Qtr 3	July	27	59.05	59.05	55.55	56.25
2020	Qtr 3	July	28	56.75	57.20	55.00	55.40
2020	Qtr 3	July	29	55.85	60.30	55.70	58.25
2020	Qtr 3	July	30	58.50	60.65	56.80	57.15
2020	Qtr 3	July	31	57.15	57.60	55.80	56.35
2020	Qtr 3	August	3	55.75	57.05	55.20	55.90
2020	Qtr 3	August	4	55.90	58.50	55.90	57.30
Total				1,75,533.15	1,79,712.35	1,71,933.00	1,75,461.15