

EMART SALES DASHBOARD

438K

Sum of Amount

5615

Sum of Quantity

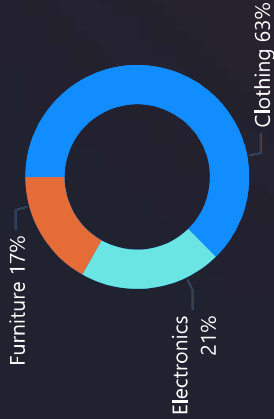
37K

Sum of Profit

121K

Sum of AOV

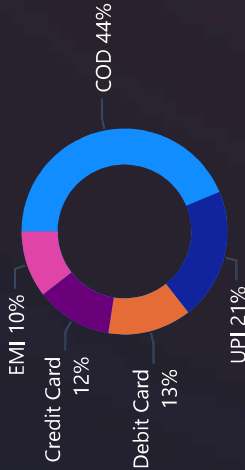
Sum of Quantity by Category



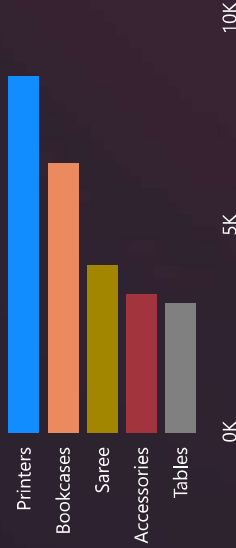
Profit by Month



Sum of Quantity by PaymentMode



Sum of Profit by Sub-Category



State

All


Qtr 1

Qtr 2

Qtr 3

Qtr 4

Sum of Amount by CustomerName



Sum of Amount by State

