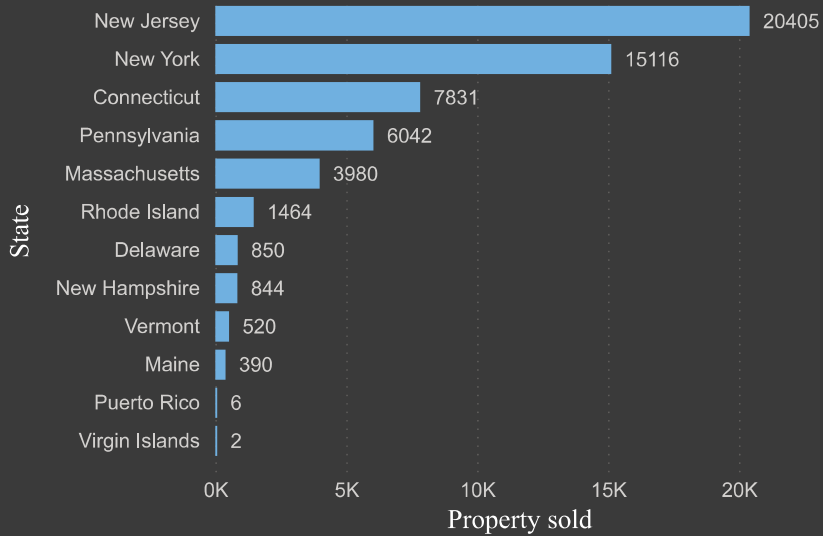





Real Estate sales stats Dashboard

Number of property sold by state

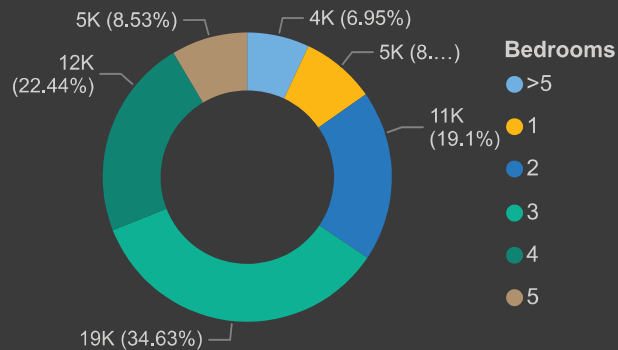


Market size

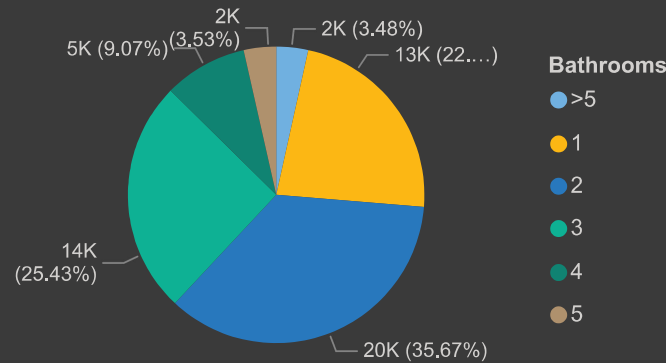


| | | |
|---------------|------|---------------|
| New York | 5682 | Property sold |
| Philadelphia | 3691 | Property sold |
| Brooklyn | 1667 | Property sold |
| Staten Island | 1014 | Property sold |
| Bronx | 980 | |

Number of bedrooms in sold properties



Number of bathrooms in sold properties



\$7.5K
Minimal price

\$811K
Average price

\$135M
Maximal price

9.66
Minimal size, m2

212.49
Average property size, m2

9.29K
Maximal size, m2

4.19
Average lot size, HA

State
All

Year
All

Average price calculator

\$790,182

Average price

State

| | | |
|-------------|---------------|--------------|
| Select all | Massachusetts | Pennsylvania |
| Connecticut | New Hampshire | Puerto Rico |
| Delaware | New Jersey | Rhode Island |
| Maine | New York | Vermont |

City

All

Number of bedrooms

| | | |
|------------|---|---|
| Select all | 2 | 5 |
| >5 | 3 | |
| 1 | 4 | |

47K

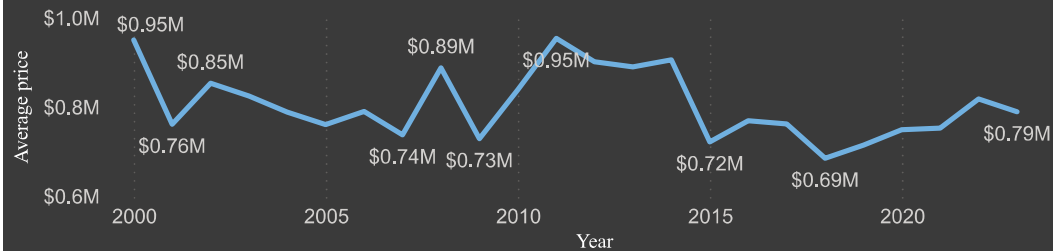
Total Property sold

Year

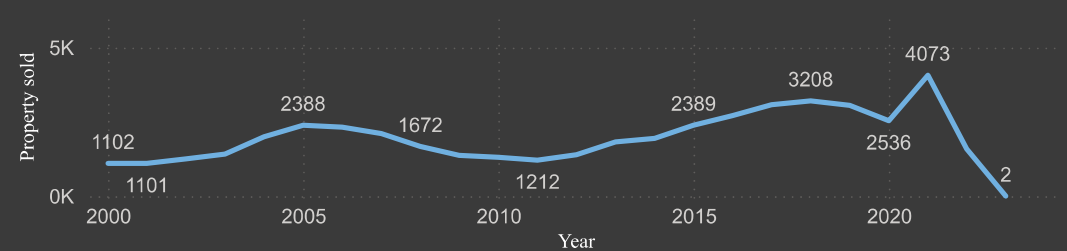
2000 2023



Average price by Year

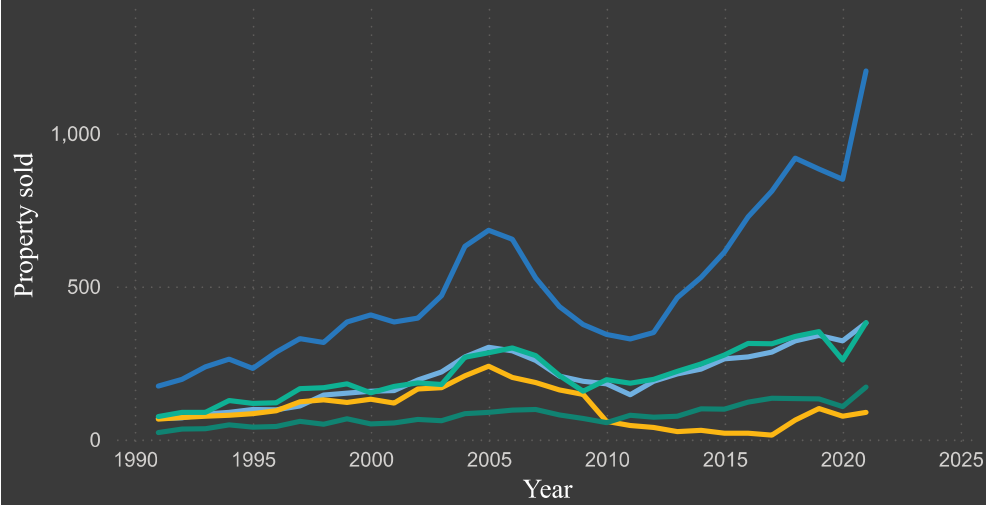


Number of Property sold by Year



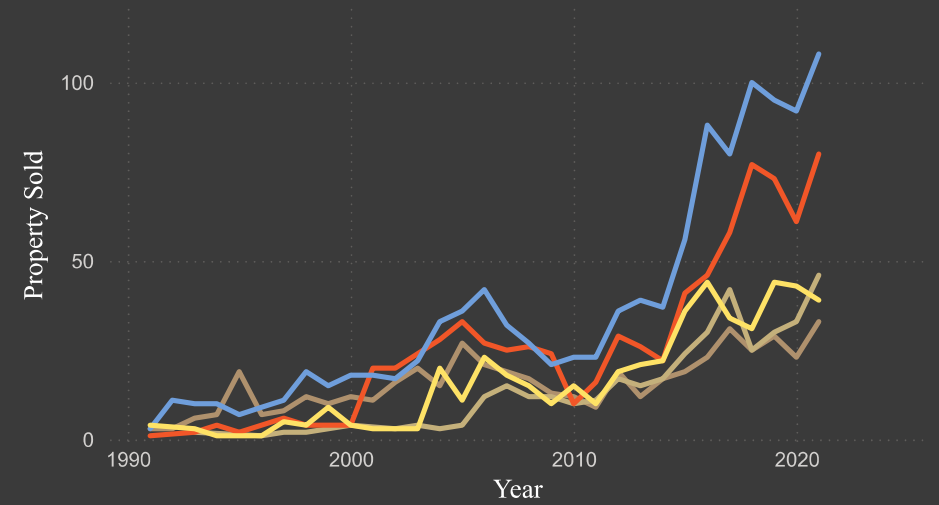
Real estate sales in different states

State ● Connecticut ● Massachusetts ● New Jersey ● New York ● Pennsylvania

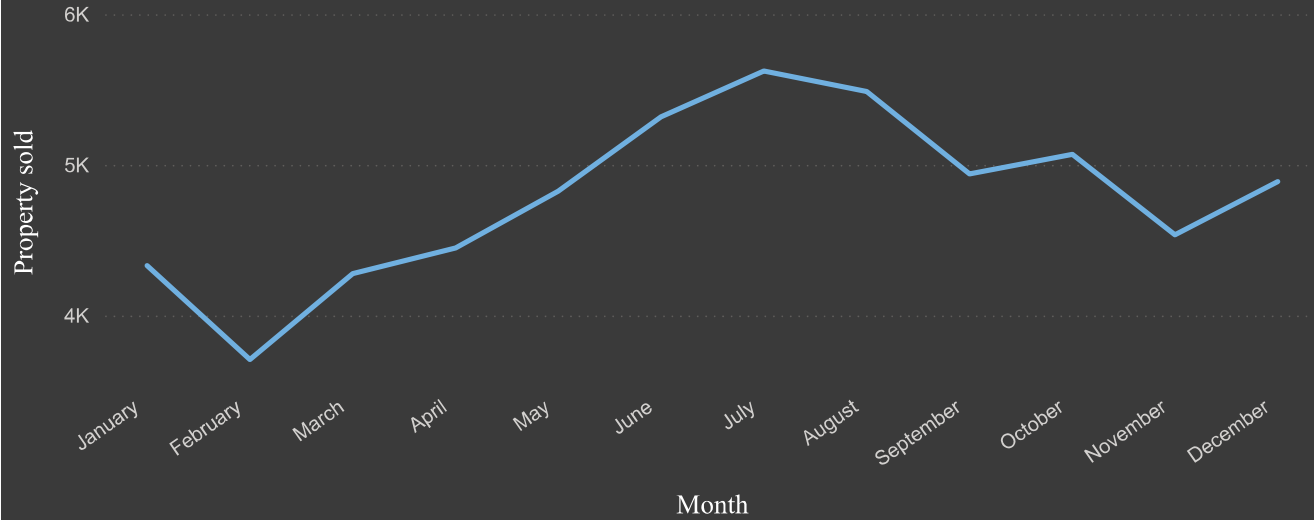


Property sold in different states

State ● Delaware ● Maine ● New Hampshire ● Rhode Island ● Vermont



Real estate sales monthly statistics



Year
All

New York
5682
Property sold

Philadelphia
3691
Property sold

Brooklyn
1667
Property sold

| State | |
|---------------|--------------|
| Select all | New Jersey |
| Connecticut | New York |
| Delaware | Pennsylvania |
| Maine | Puerto Rico |
| Massachusetts | Rhode Island |
| New Hampshire | Vermont |