

Tab 1

Profit

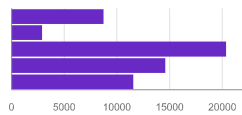
Quantity Sold

Quantity Sold by Model

Average Quantity Sold

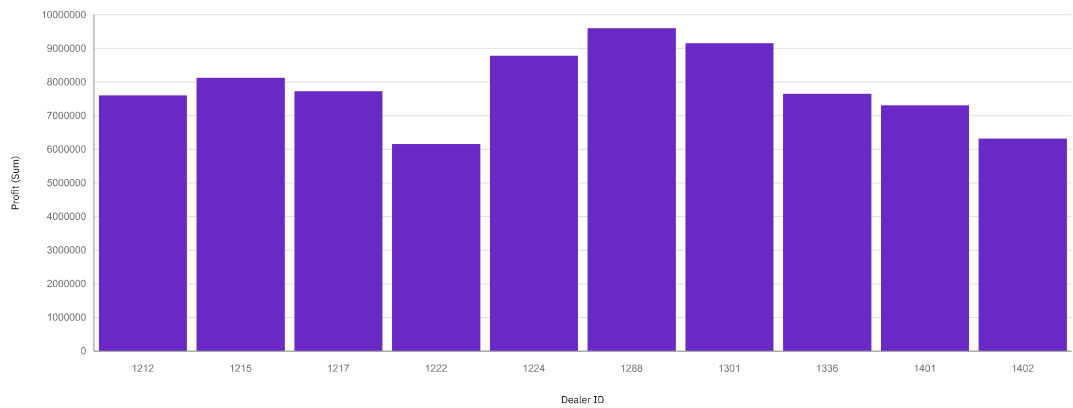
**\$78402279.3**  
Profit

**58118**  
Quantity Sold



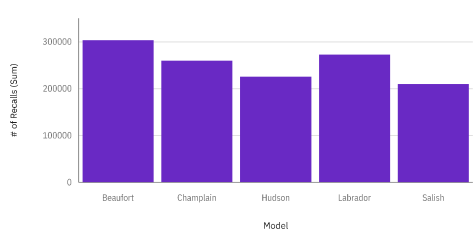
**19.373**  
Quantity Sold

Profit by Dealer ID

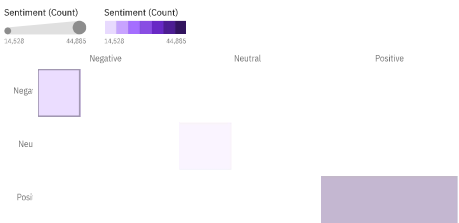


Tab 1

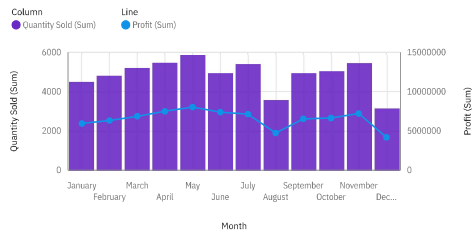
Number of Recalls by Model of Car



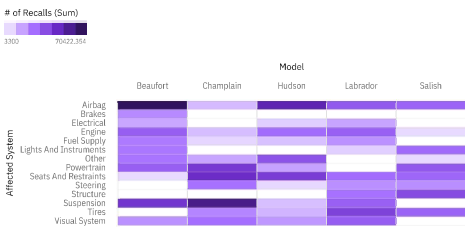
Customer Sentiment by comparing positive, negative and neutral reviews



Profit and Quantity Sold by Month



Number of Recalls by Affected System and Model



**Filter(s) applied to the visualization(s):**

**Widget 1**

Sentiment Includes: Negative, Neutral, Positive

Sentiment Includes: Negative