

# Super Store Sales Dashboard

Region

Central

East

South

West

Sales

1.6M

Quantity

22K

Profit

175.3K

Sales

4

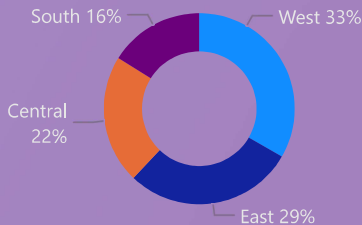
## Sum of Sales by Segment



## Sum of Sales by Payment Mode

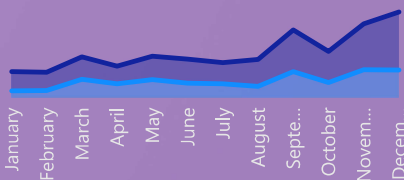


## Sum of Sales by Region



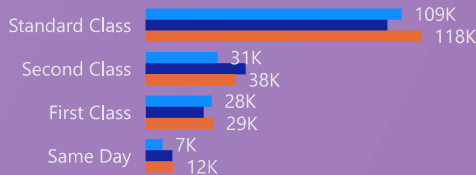
## Monthly sales by year

Year ● 2019 ● 2020

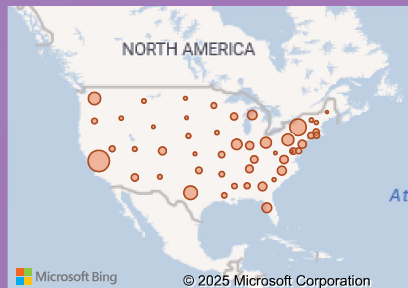


## Sales by Ship Mode

Sub-Categ... ● Binders ● Chairs ● Phones

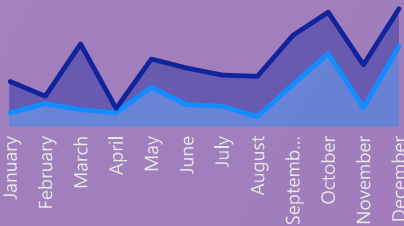


## Sales by Profit and State




## Monthly Profit by year

Year ● 2019 ● 2020



## Sales by category



## Sales by Subcategory

Sub-C... ● Phones ● Chairs ● Binders



