

Credit Card Customer Report

Q4 Q3 Q2 Q1

Week_Start_Date

All

Revenue

55M

Income

576M

Total Interest

8M

CSS

3.19

M 30.22M F 25.09M

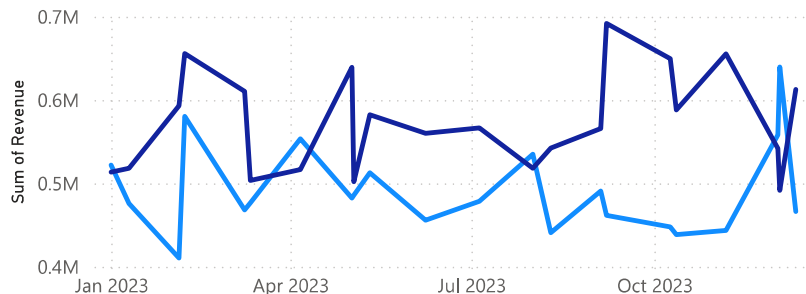
F M

Silver Blue Gold Platinum

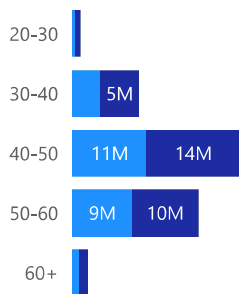
Swipe Online Chip

Sum of Revenue by Year, Quarter, Month, Day and Gender

Gender ● F ● M

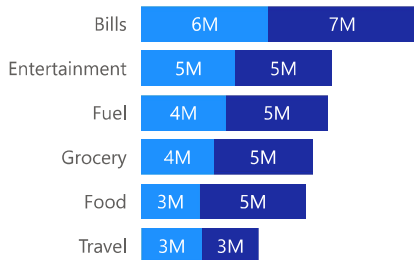


Revenue by Age

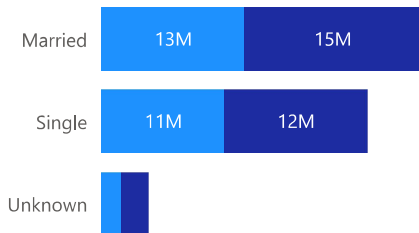


Customer_Job	Sum of Revenue	Sum of Income	Sum of Interest_Earned
Blue-collar	6,904,278.57	72262158	952801
Businessman	17,387,832.31	186959919	2539390
Govt	8,111,701.37	88773989	1160016
Retirees	4,535,184.24	48675030	630359
Selfemployeed	8,261,757.81	75313288	1119742
Total	55,315,410.23	575914439	7843382

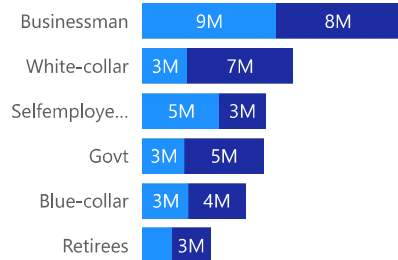
Revenue by Expenditure Type



Revenue by Marital_Status



Revenue by Profession



Revenue by Education Type

