

Crops and metric: A Comprehensive Overview of Agriculture

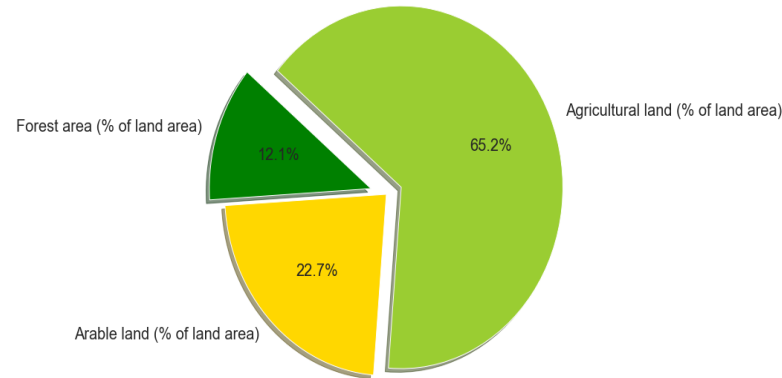
This report shows the crop production and metrics of year 2022:

- In 2022, India stands on the top with above 120 annual food production index.
- The pie chart shows the land distribution of United Kingdom where 65% of total land area is agricultural.
- India and China use 10:1 ratio of fertiliser compared to other countries.
- Agricultural contribution in GDP of India and Brazil has been raised by 3%.

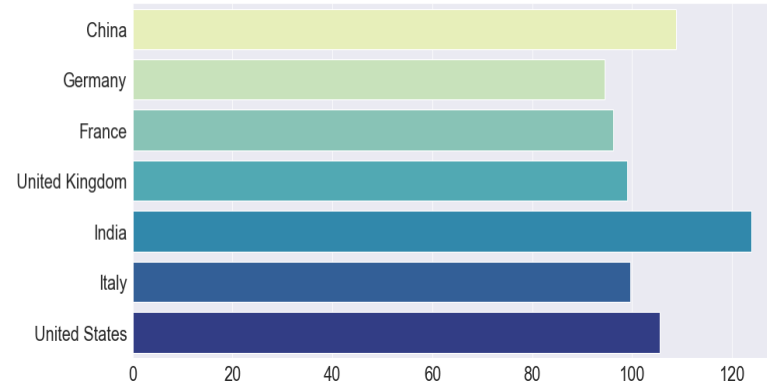
Name: Komma Mahesh

Student ID: 22098605

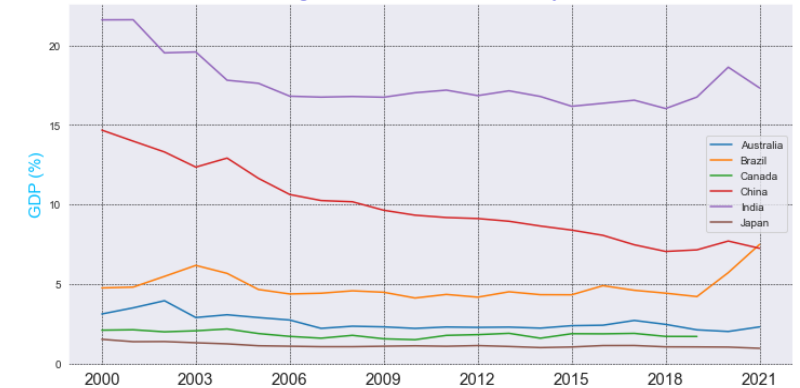
Land Distribution of United Kingdom 2021



Food Production Index 2022



Total Agriculture contribution in country's GDP



Fertilizer consumption in Kilograms per one hectare of arable land 2022

