

# Stock Market Analysis Report

Generated on 2025-04-22 13:42:09

## 1. Market Overview

S&P 500 Performance:



## 2. Individual Stock Analysis

AAPL Analysis

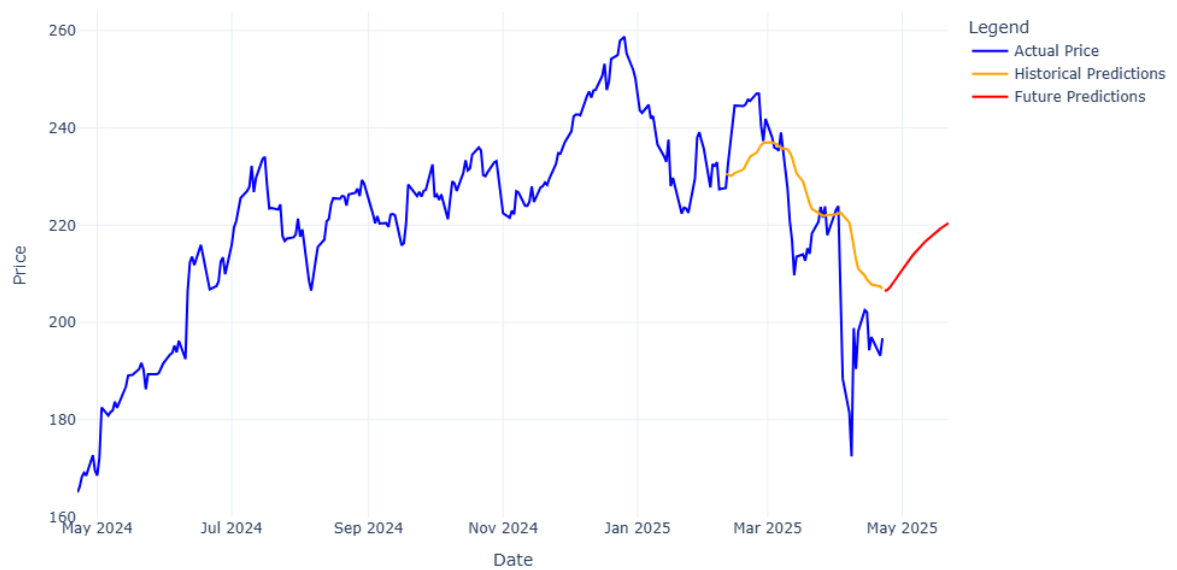
Company Name	Apple Inc.	Industry	Consumer Electronics
Current Price	\$196.73	Market Cap	\$3015.89B
52-Week High	\$260.1	52-Week Low	\$164.92

### AAPL Technical Analysis



## Price Predictions

### AAPL Price Predictions (RMSE: 14.28)



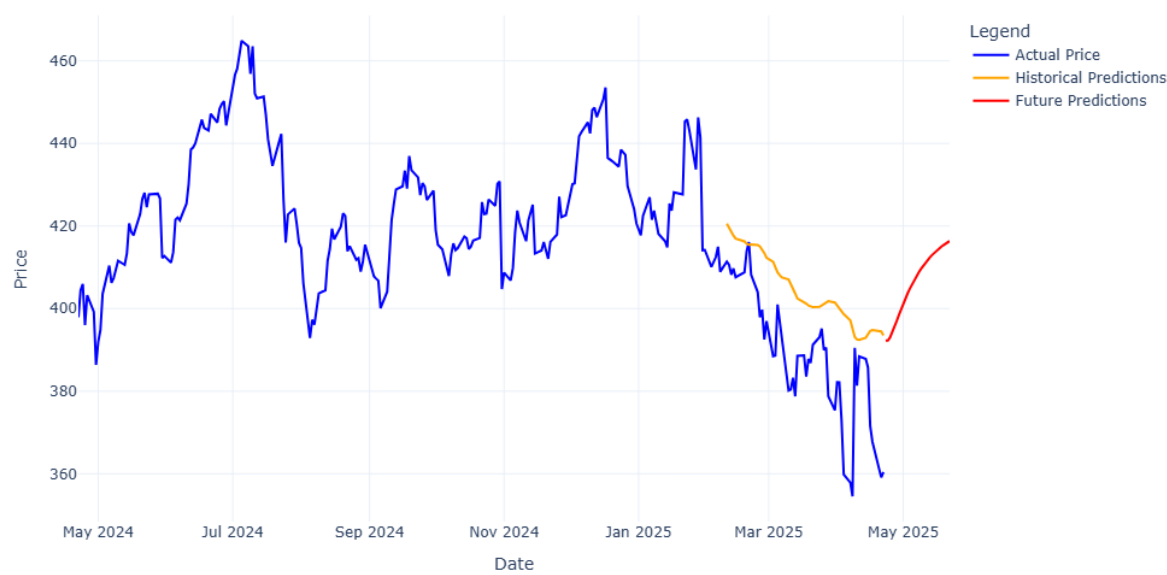
MSFT Analysis

Company Name	Microsoft Corporation	Industry	Software - Infrastructure
Current Price	\$360.45	Market Cap	\$2744.73B
52-Week High	\$468.35	52-Week Low	\$344.79



Price Predictions

MSFT Price Predictions (RMSE: 19.10)



AMZN Analysis

Company Name	Amazon.com, Inc.	Industry	Internet Retail
Current Price	\$170.11	Market Cap	\$1867.49B
52-Week High	\$242.52	52-Week Low	\$151.61

### AMZN Technical Analysis



## Price Predictions

AMZN Price Predictions (RMSE: 13.76)



## GOOGL Analysis

<b>Company Name</b>	Alphabet Inc.	<b>Industry</b>	Internet Content & Information
<b>Current Price</b>	\$149.05	<b>Market Cap</b>	\$1872.70B
<b>52-Week High</b>	\$207.05	<b>52-Week Low</b>	\$140.53



**Price Predictions**

GOOGL Price Predictions (RMSE: 6.43)



META Analysis

Company Name	Meta Platforms, Inc.	Industry	Internet Content & Information
Current Price	\$490.07	Market Cap	\$1281.65B
52-Week High	\$740.91	52-Week Low	\$414.5

### META Technical Analysis



## Price Predictions

META Price Predictions (RMSE: 42.04)

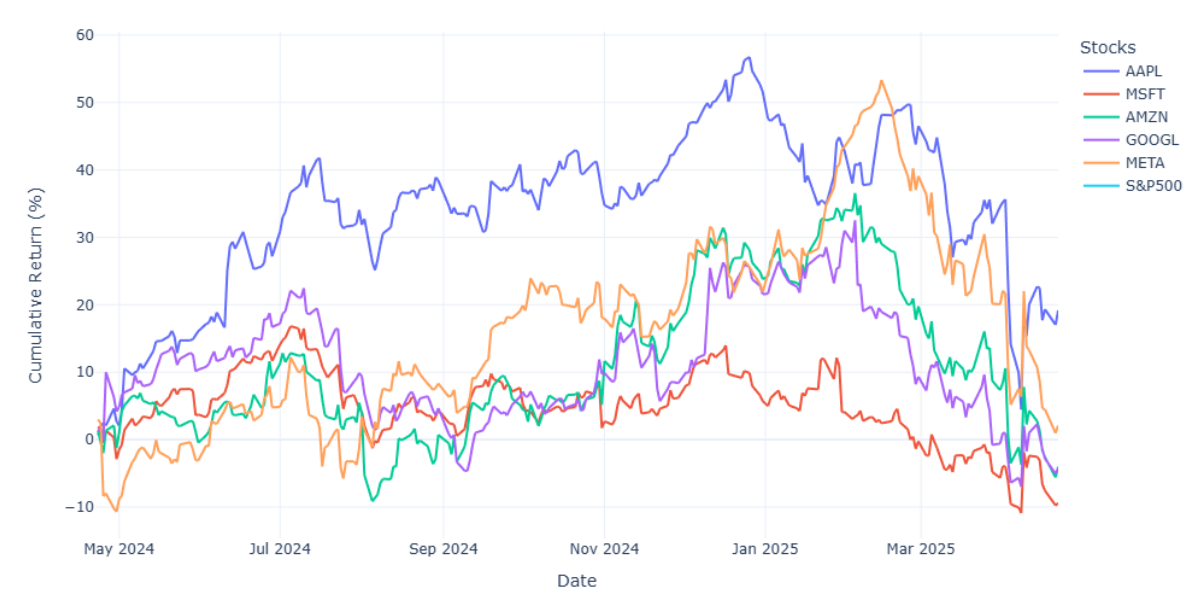


## 3. Portfolio Analysis



	YTD Return (%)	1-Month Return (%)	Daily Volatility (%)	Annualized Volatility (%)
AAPL	NaN	-1087.47	2.05	32.53
MSFT	NaN	-830.11	1.55	24.62
AMZN	NaN	-1630.91	2.10	33.35
GOOGL	NaN	-1111.04	1.99	31.62
META	NaN	-2080.96	2.34	37.14
S&P500	NaN	NaN	1.21	19.21

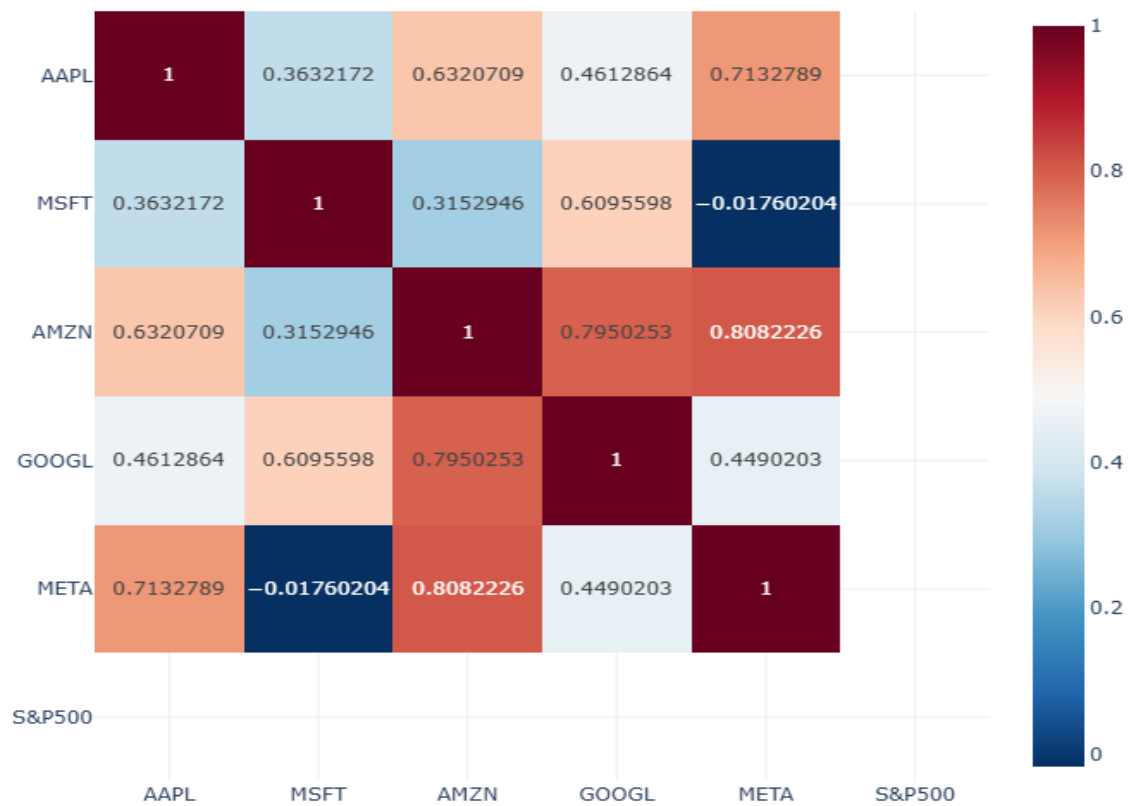
Cumulative Returns Comparison



YTD Performance



Correlation Matrix



## 4. Conclusion and Recommendations

Based on the analysis conducted:

- **AAPL:** Consider buying. The model predicts a potential 12.04% increase in the next 30 days.
- **MSFT:** Consider buying. The model predicts a potential 15.51% increase in the next 30 days.
- **AMZN:** Consider buying. The model predicts a potential 9.36% increase in the next 30 days.
- **GOOGL:** Consider buying. The model predicts a potential 9.64% increase in the next 30 days.
- **META:** Consider buying. The model predicts a potential 8.09% increase in the next 30 days.

*Disclaimer: This analysis is for informational purposes only and should not be considered financial advice. Always conduct your own research before making investment decisions.*