

# AIR QUALITY REPORT

67.45

Average of PM2.5

2.25

Average of CO

17.57

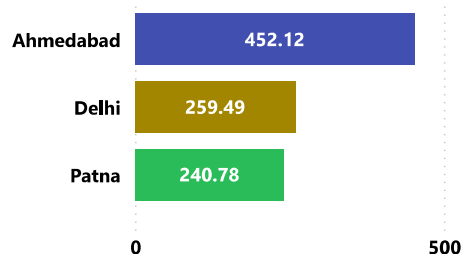
Average of NO

14.53

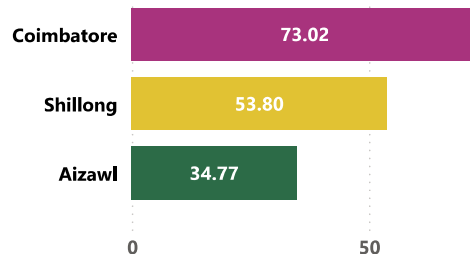
Average of SO2

City

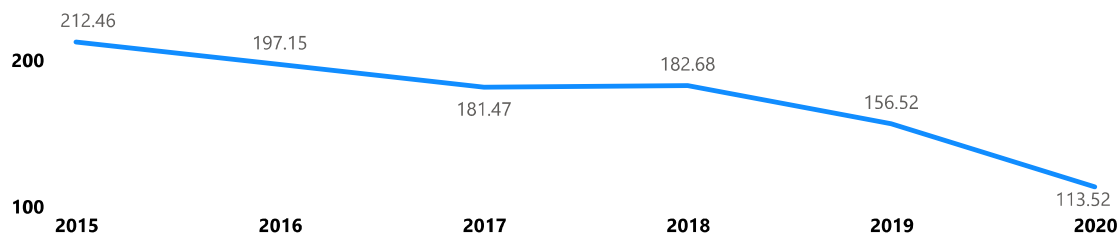
## TOP 3 POLLUTED CITY



## LEAST POLLUTED



## AQI TREND OVERVIEW



## Area wise AQI Overview

City

