

464

Total Employee

63

Attrition count

13.58%

Attrition rate

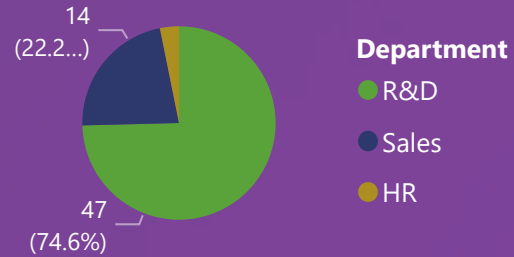
401

Active employees

37

Average of Age

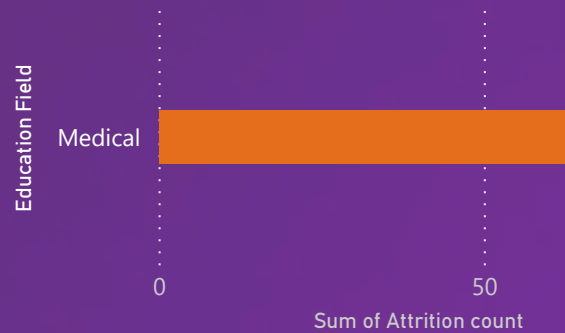
Attrition by Department



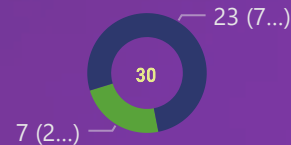
job satisfaction

Job Role	1	2	3	4	Total
Sales Representative	1	3	8	6	18
Sales Executive	12	9	18	26	65
Research Scientist	15	21	34	33	103
Research Director	6	4	17	8	35
Manufacturing Director	14	8	20	11	53
Manager	8	5	10	9	32
Laboratory Technician	23	23	28	25	99
Human Resources	2	6	1	2	11
Healthcare Representative	14	8	12	14	48

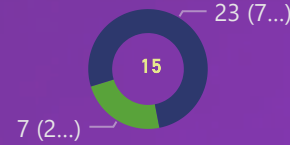
Sum of Attrition count by Education Field



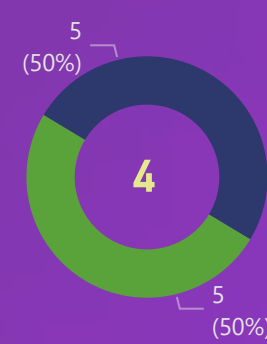
25-34



35-44



above 55



under 25

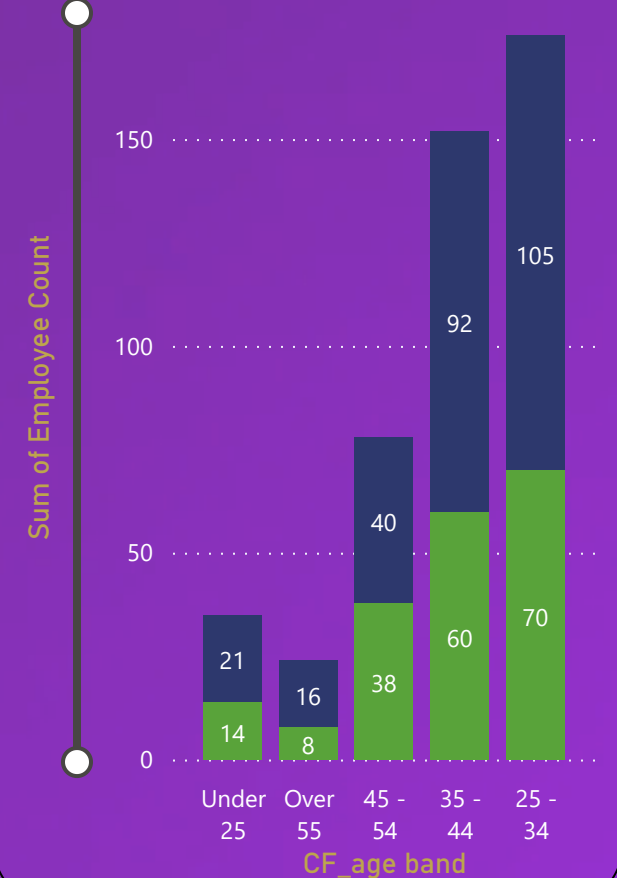


45-54

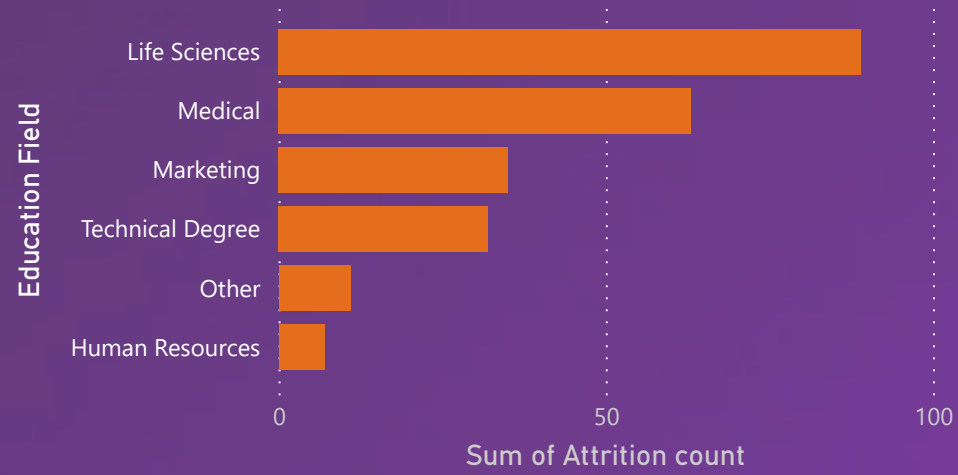


Number of Employee age group

Gender Female Male



Sum of Attrition count by Education Field



Select or drag fields to populate this visual



Sum of Attrition count by Education Field

