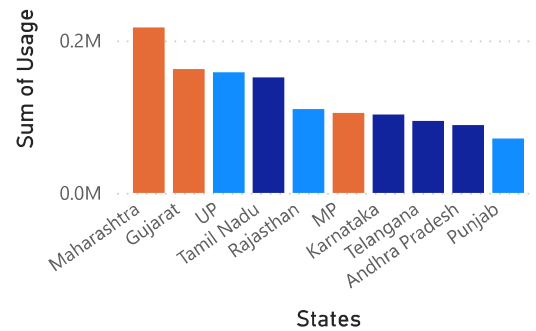


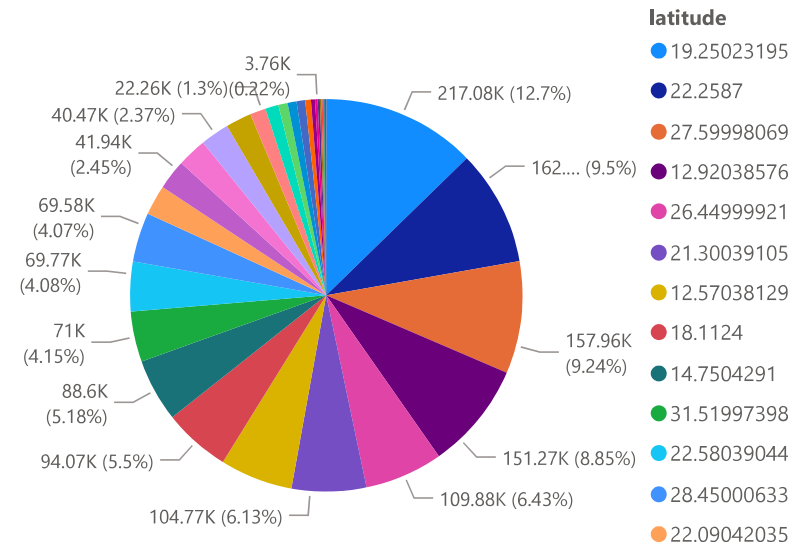
Analysis of commercial electricity consumption in India states

Sum of Usage by States and Regions

Regions ● NR ● SR ● WR



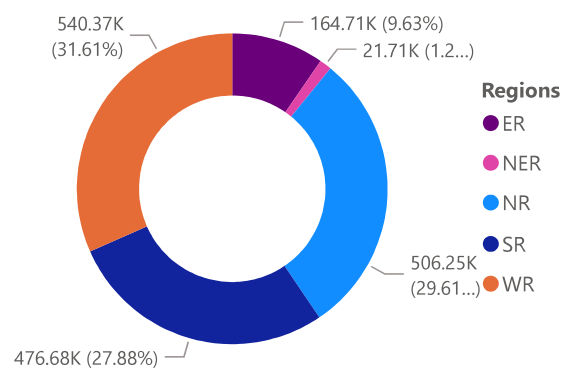
Sum of Usage by latitude and longitude



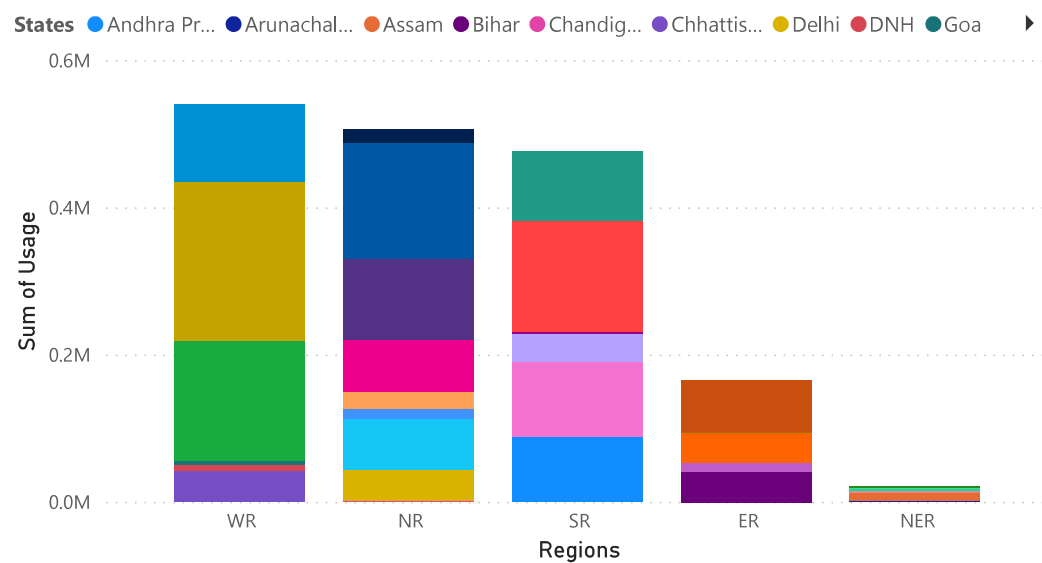
 Auto recovery contains some recovered files that haven't been opened.

[View recovered files](#) 

Sum of Usage by Regions



Sum of Usage by Regions and States



 Auto recovery contains some recovered files that haven't been opened.

[View recovered files](#)



Regions

All

States

- ☒ Select all
- ☒ Andhra Pradesh
- ☒ Arunachal Pradesh
- ☒ Assam
- ☒ Bihar
- ☒ Chandigarh
- ☒ Chhattisgarh
- ☒ Delhi
- ☒ DNH
- ☒ Goa
- ☒ Gujarat
- ☒ Haryana
- ☒ HP
- ☒ J&K
- ☒ Jharkhand
- ☒ Karnataka
- ☒ Kerala
- ☒ Maharashtra
- ☒ Manipur
- ☒ Meghalaya
- ☒ Mizoram

Dates

02-01-2019



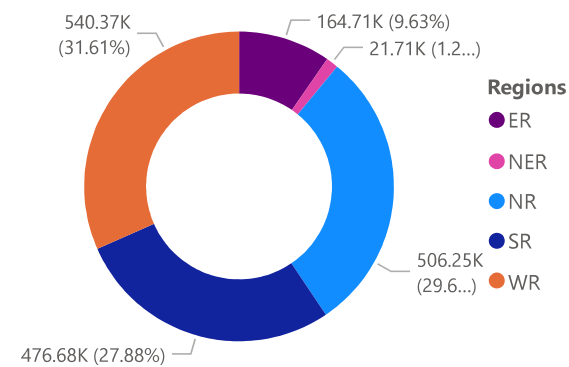
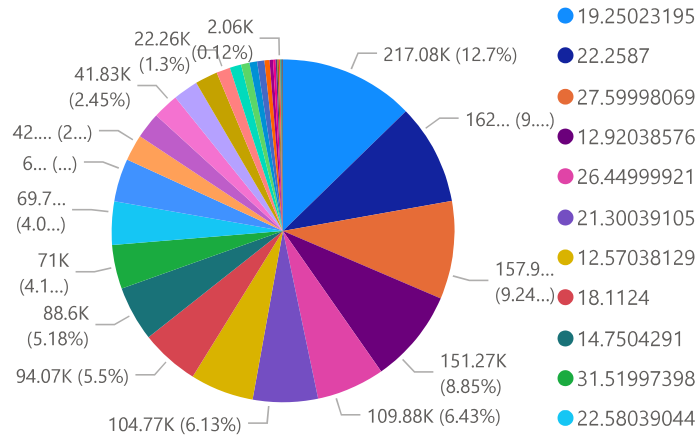
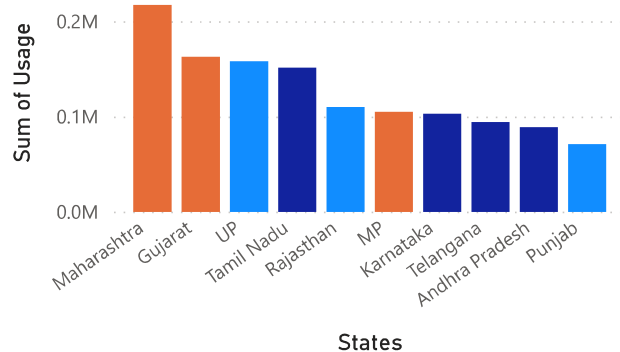
05-12-2020



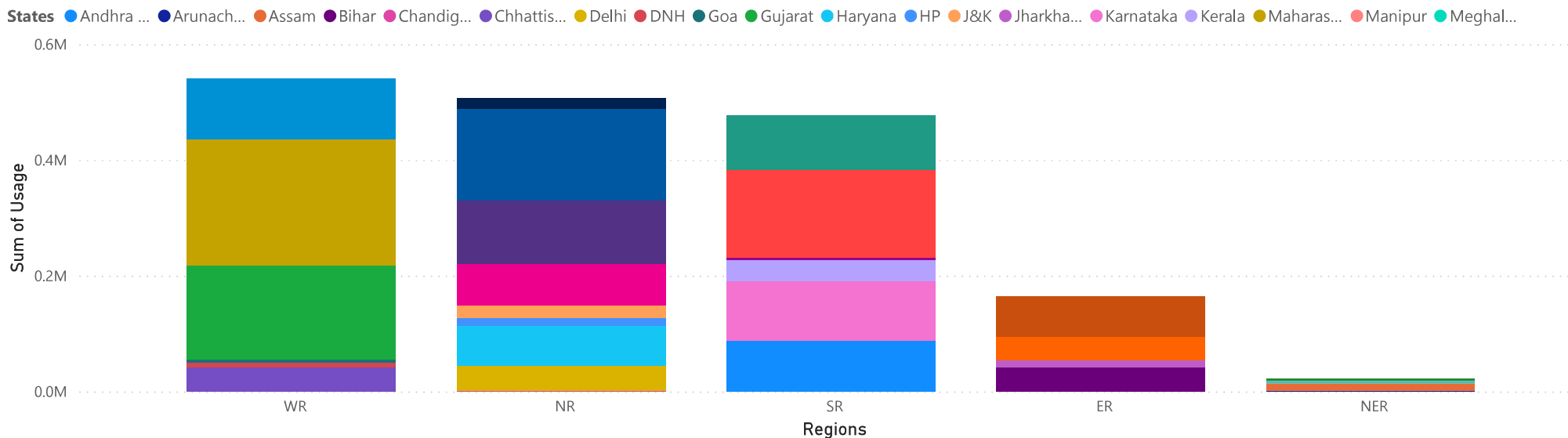
Auto recovery contains some recovered files that haven't been opened.

View recovered files

Regions NR SR WR



Sum of Usage by Regions and States



 Auto recovery contains some recovered files that haven't been opened.

[View recovered files](#)



Regions



All




States




- ☒ Select all
- ☒ Andhra Pradesh
- ☒ Arunachal Pradesh
- ☒ Assam
- ☒ Bihar
- ☒ Chandigarh
- ☒ Chhattisgarh
- ☒ Delhi
- ☒ DNH
- ☒ Goa
- ☒ Gujarat
- ☒ Haryana
- ☒ HP
- ☒ J&K
- ☒ Jharkhand
- ☒ Karnataka
- ☒ Kerala
- ☒ Maharashtra
- ☒ Manipur
- ☒ Meghalaya
- ☒ Mizoram


Dates



02-01-2019 

05-12-2020 



 Auto recovery contains some recovered files that haven't been opened.

[View recovered files](#)



Build visuals with your data

Select or drag fields from the **Data** pane onto the report canvas.

