

- Home
- Provider
- Claim
- Provider: Detail
- Reference Code

Report from CMS : Medicare Parts A & B Premiums & Deductibles

https://www.cms.gov/newsroom/fact-sheets/2020-medicare-parts-b-premiums-and-deductibles

The standard monthly premium for Medicare Part B

\$144.60

The annual deductible for all Medicare Part B

\$198

| Beneficiaries who file individual tax returns with income: | Beneficiaries who file joint tax returns with income: | Total monthly premium amount |
|--|--|------------------------------|
| Greater than \$109,000 and less than or equal to \$136,000 | Greater than \$218,000 and less than or equal to \$272,000 | 289.20 |
| Greater than \$163,000 and less than \$500,000 | Greater than \$326,000 and less than \$750,000 | 462.70 |
| Greater than \$87,000 and less than or equal to \$109,000 | Greater than \$174,000 and less than or equal to \$218,000 | 202.40 |
| Greater than or equal to \$500,000 | Greater than or equal to \$750,000 | 491.60 |
| Greater than \$136,000 and less than or equal to \$163,000 | Greater than \$272,000 and less than or equal to \$326,000 | 376.00 |
| Less than or equal to \$87,000 | Less than or equal to \$174,000 | 144.60 |

| Beneficiaries who are married and lived with their spouses at any time during the year, but who file separate tax returns from their spouses: | Total monthly premium amount |
|---|------------------------------|
| Less than or equal to \$87,000 | 144.60 |
| Greater than \$87,000 and less than \$413,000 | 462.70 |
| Greater than or equal to \$413,000 | 491.60 |

"The increase in the Part B premiums and deductible is largely due to rising spending on physician-administered drugs."

Providers with most claims

1063497451

8846885

1366479099

6482285

1538144910

14709487

1891731626

8082900

1932145778

5779578

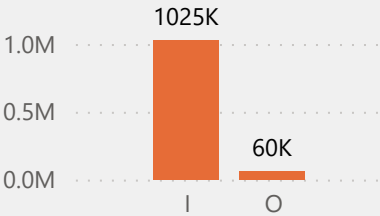
Provider

Insight 2020

Number of Providers

1085K

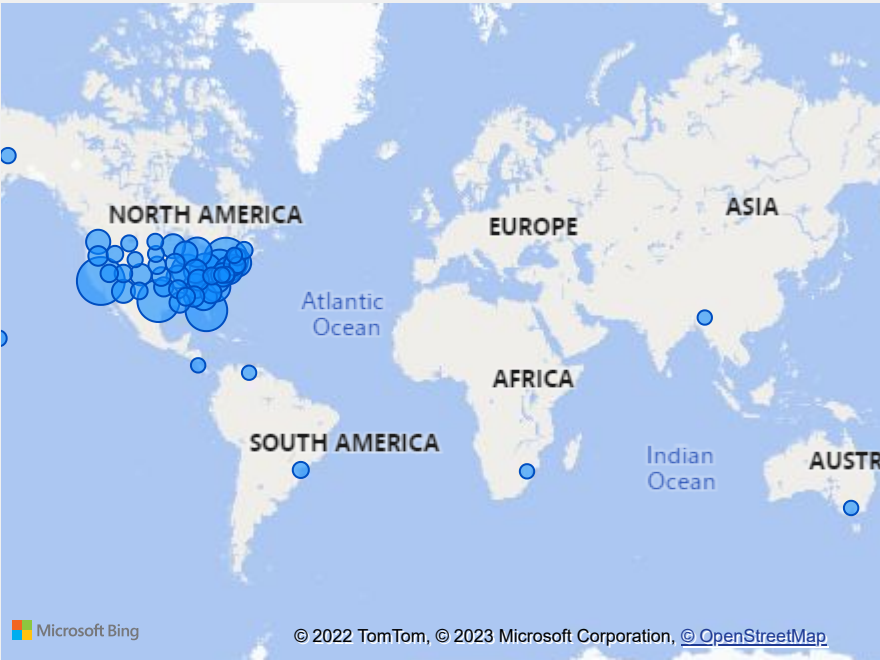
Entity Type



Total Beneficiary day Service

1bn

Number of Providers



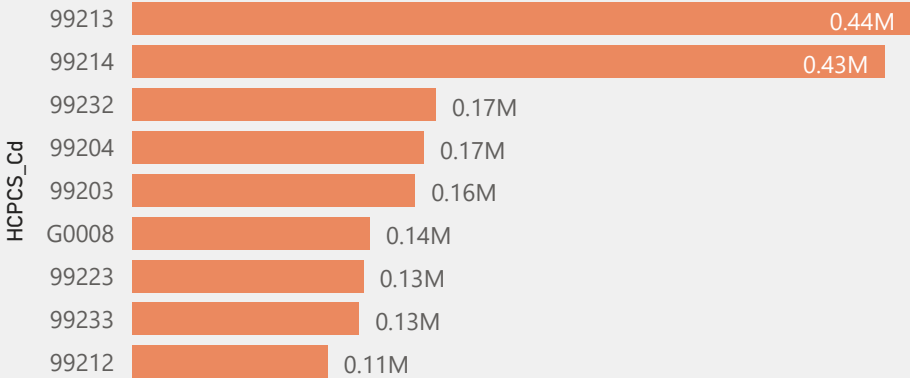
Rndrng_Privr_Type

Total Providers

| | |
|--|------|
| Addiction Medicine | 201 |
| Adult Congenital Heart Disease | 1 |
| Advanced Heart Failure and Transplant Cardiology | 643 |
| All Other Suppliers | 65 |
| Allergy/ Immunology | 3181 |
| Ambulance Service Provider | 9472 |
| Ambulatory Surgical Center | 5063 |

Total 1085313

Total Providers by HCPCS_Cd



Total Providers

Home

Provider

Claim

Provider: Detail

Reference Code

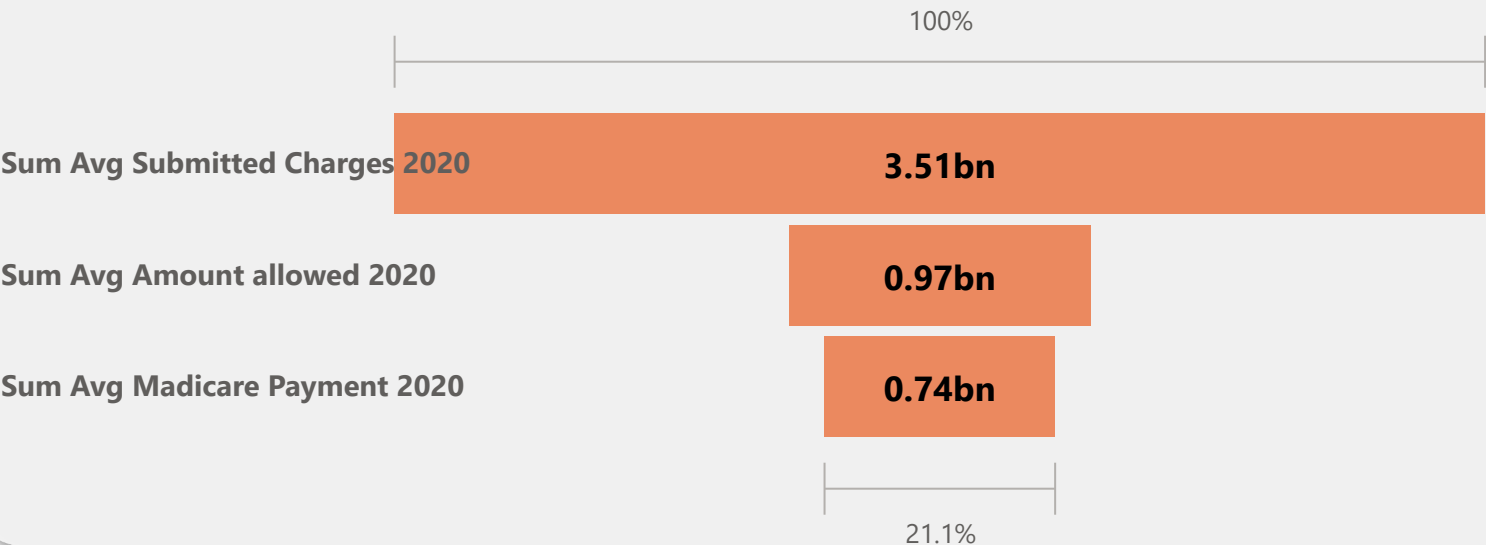
Medicare Claim

Insights 2020

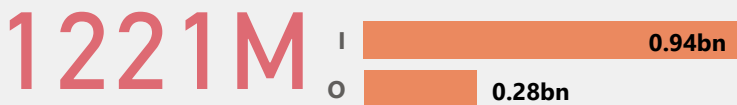
Medicare Claim Payment

21.15%

Break down of Claim Amount



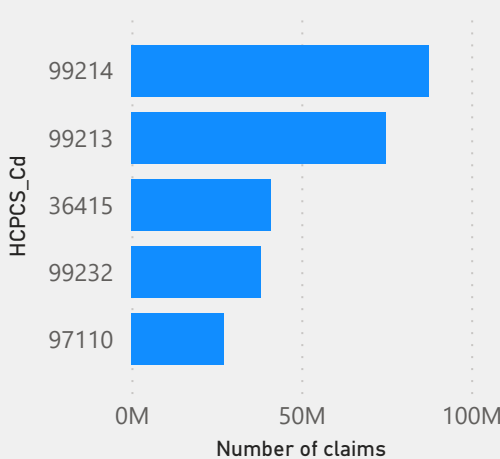
Number of Claims Entity Type



Number of Claims by States



Number of claims by HCPCS_Cd



Number of Beneficiaries registered

1,046,400

[Home](#)

[Provider](#)

[Claim](#)

[Provider: Detail](#)

[Reference Code](#)

Provider

Details

Select Rndrng_NPI

1003000134

Thomas

Rndrng_Privr_First_Name

L

Rndrng_Privr_MI

Cibull

Rndrng_Privr_Last_Org_Name

M.D.

Rndrng_Privr_Crdntls

Number of Claims

4085

Place of Service

F

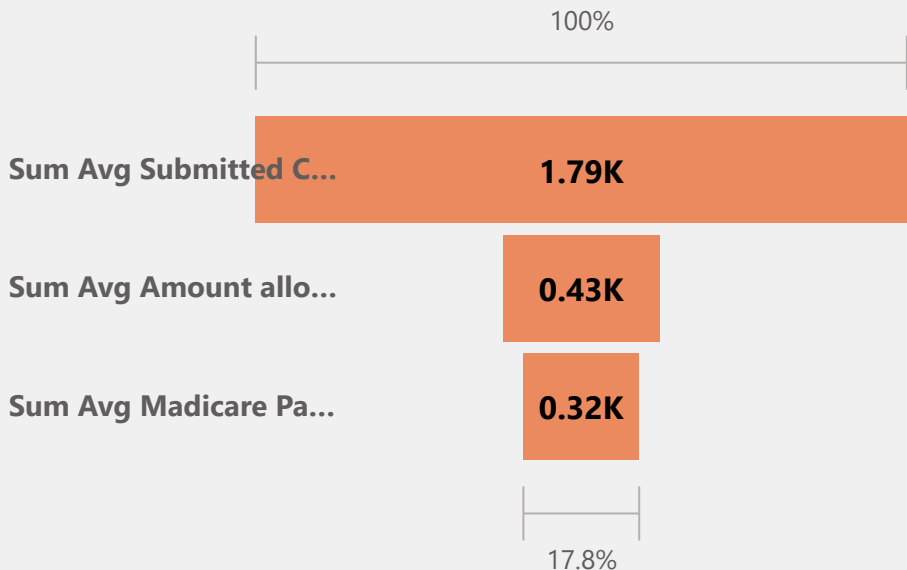
Provider Type

Pathology

Entity Code

I

Break down of Claim Amount



Location

IL

RUCA Code

1

| HCPCS_Cd | Number of claims | HCPCS_Desc |
|----------|------------------|--|
| 88305 | 3133 | Pathology examination of tis intermediate complexity |
| 88344 | 278 | Special stained specimen slic |
| 88312 | 219 | Special stained specimen slic including interpretation and |
| 88304 | 115 | Pathology examination of tis moderately low complexity |
| 88346 | 76 | Antibody evaluation |

Home

Provider

Claim

Provider: Detail

Reference Code

Select the HCPCS Code Here

HCPCS_Cd

0003M

HCPCS_Desc



Liver dis 10 assays w/nash

Home

Provider

Claim

Provider: Detail

Reference Code