

Select all

2016

2017

2018

Categories

State

All

All

16.01M

Total Reveny

99.44K

Total Customers

98.67K

Total Orders

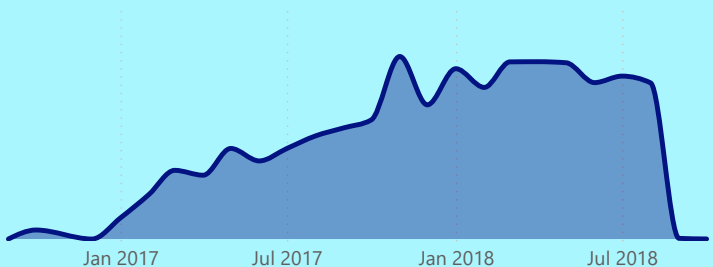
2.25M

Total Freight

3095

Total Sellers

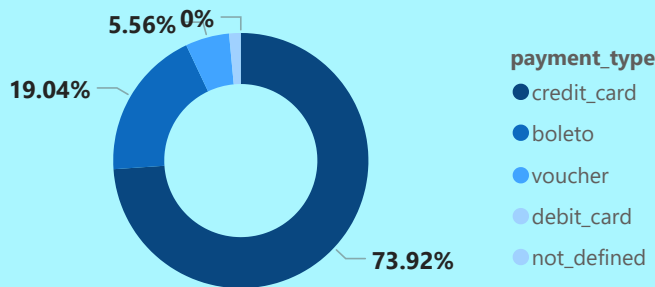
Revenue Per Month



Top 5 Categories

bed_bath_table	11.12K
health_beauty	9.67K
sports_leisure	8.64K
furniture_decor	8.33K
computers_accessories	7.83K

Payment Type



State	Orders	Customers	Revenue
SP	41375	41746	5,998,226.96
RJ	12762	12852	2,144,379.69
MG	11544	11635	1,872,257.26
RS	5432	5466	890,898.54
PR	4998	5045	811,156.38
SC	3612	3637	623,086.43
BA	3358	3380	616,645.82
DF	2125	2140	355,141.08
GO	2007	2020	350,092.31
ES	2025	2022	325,967.55

Olist

6535

Late Delivered

93K

On Time Delivered



Sales

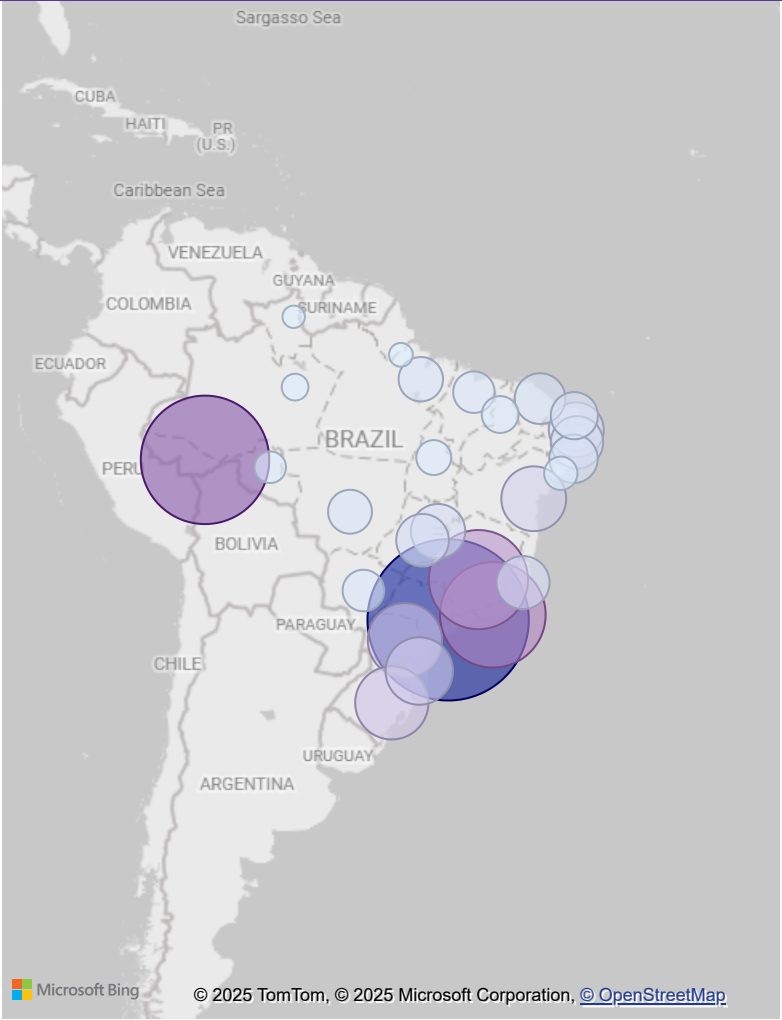


Logistics



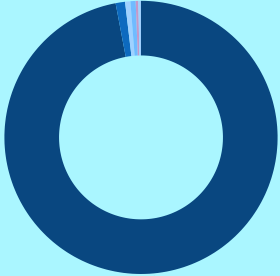
Quality

Revenue per state



Order Status

1.11%



97.02%

order_status

delivered

shipped

canceled

unavailable

invoiced

Top 5 Cities With Customers

sao paulo 15.5K

rio de janeiro 6.9K

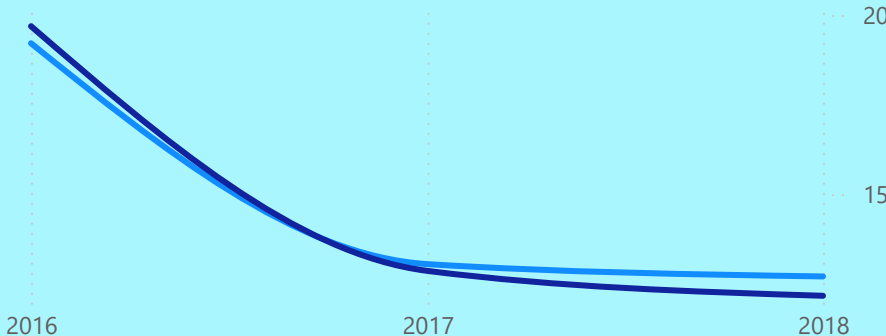
belo horizonte 2.8K

brasilia 2.1K

curitiba 1.5K

Delivery Performance

Promised Delivered Actual Delivered



Olist

Sales

Logistics

Quality

Average Score

4.09

35.01K

Comments

99.22K

Total Reviews

57.33K

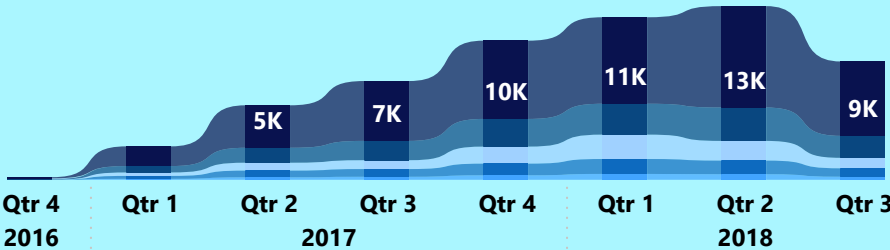
5 Stars Score

11.42K

1 Star Score

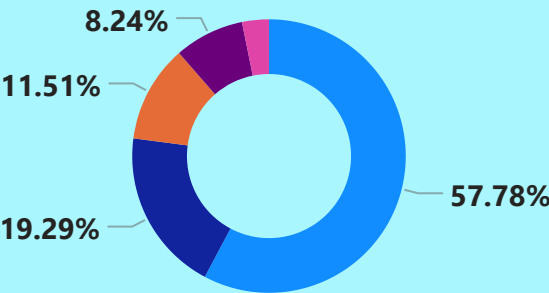
Order Review

review_score 1 2 3 4 5



Total Order Review

review_score 5 4 1 3 2



Order State

order_status approved canceled created delivered invoiced

