

How to hide a text message inside an image?

Step 1

Load the image to the program by clicking on load Image button

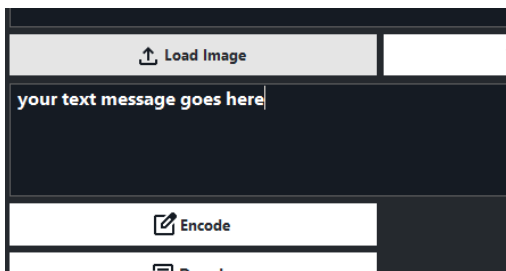


Step 2

Choose the image you want Hide the text inside.

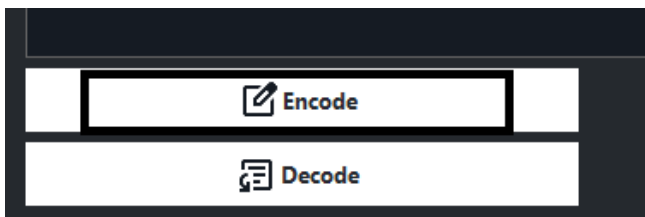
Step 3

Write your text message in the message text box



Step 4

Click the encode button



Step 5

Save the new image on your computer

How to decode the image to see the hidden message?

Step1

Load the encoded image to the program by clicking on load image button

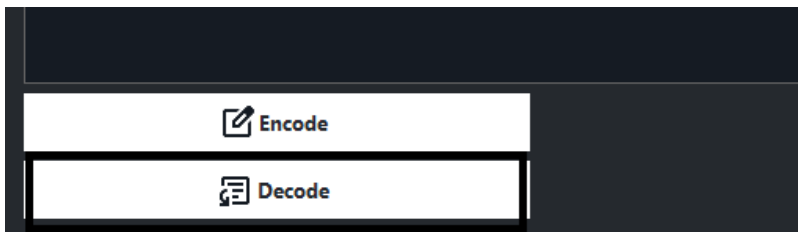


Step 2

Choose the encoded image from your computer

Step 3

Click on the decode button and your message will appear in the message text box



Step 4

Read your hidden text message

