

A Project Report
On
University Management System



Daffodil International University

Submitted To

Sheikh Abujar Anik
Senior Lecturer

Department of Computer Science & Engineering

Daffodil International University

Submitted By

Md. Mahmudul Hasan Asif

(181-15-10649)

Reaz Mahmud Jitu

(162-15-8147)

Mashrur Arifin Mehedi

(172-15-10215)

Mitu Mony

(181-15-10566)

APPROVAL

The Project titled ‘**University Management System**’ has been submitted to the following respected members of the department of Computer Science and Engineering in partial fulfillment of the requirements for the degree of Bachelor of Computer Science and Engineering on December, 2019 by Md. Mahmudul Hasan Asif, Mitu Mony, Reaz Mahmud Jitu, Mashrur Arifin Mehedi and has been accepted as satisfactory.

Supervisor
Sheikh Abujar Anik
Senior Lecturer
Department of Computer Science & Engineering
Daffodil International University

DECLARATION

I hereby declare that I am the sole author of this thesis. I authorize the **Daffodil International University** to lend this project to other institutions or individual for the purpose of scholarly research. I further authorize **Daffodil International University** to reproduce this thesis by photocopying or by other means, in total or in part, at the request of other institutions or individuals for the purpose of scholarly research.

.....

Signature & Date

ACKNOWLEDGMENTS

First of all want to convey my profound gratitude to almighty Allah for allowing me to bring this effort fruition.

I would like to express my gratitude to my supervisor **Sheikh Abujar Anik**, Senior Lecturer, Department of CSE, **Daffodil International University** for his constant guidance, support, encouragement, valuable inputs and suggestions on this amazing October of Project. Him guidance throughout my project work, helped me in exploring new ideas, learning new things and writing this Thesis.

Finally, I would to pay my deepest homage to my parents, whom I believe to be cardinal source of inspiration for all my achievements.

ABSTRACT

The purpose of this study was to develop a payroll management system to assist in the management of payroll which each the process of doing this job than earlier pen and paper based management. So we developed a web based application – ‘Payroll Management System’ for any Organization’ using PHP & MYSQL serving this purpose.

This project is carried out as a partial fulfillment of the degree of BSc. Nowadays this kind of application is very essential for any small or medium sized organization. An Student, regardless of the number of workers they Result, must maintain all student facility digitally.

This application will help to calculate the Students’ result and other relevant calculations automatically. This helps to administer of the financial record of Student' Registration, Teacher Registrations, course Details, Create Course choice.

The main exiting feature of our application is that it will calculate the monthly Student Registration automatically.

Finally, this system will help the management to watch the current Student & Teacher at any time. It will show individual and collection of facilities report of all Students. Using this application management can print the total slip one by one or print all of the slips with only one click of mouse.

Table of Contents

| Title | Page No. |
|-----------------|----------|
| Approval | ii |
| Declaration | iii |
| Acknowledgement | iv |
| Abstract | v |

| Title | Page No. |
|--|-----------|
| Chapter 1: Introduction | 1 |
| 1.1 Introduction | 1 |
| 1.2 System requirements & Specification | 1 |
| 1.2.1 Minimum Hardware Configuration | 1 |
| Chapter 2: Use case diagram | 2 |
| 2.1 Use case diagram | 2 |
| 2.2 Sequence diagram | 3 |
| Chapter 3: Design | 4 |
| 3.1 Design | 4 |
| 3.1.1 Physical | 4 |
| 3.1.2 Logical Design | 4 |
| Chapter 4: Implementation | 6 |
| 4.1 Implementation | 6 |
| 4.2 Login Details | 7 |
| 4.3 Activity Diagram | 7 |
| 4.4 Result from Testing | 8 |
| 4.5 Home page | 8 |
| 4.6 Students Information | 9 |
| 4.7 Assign Course | 10 |
| 4.9 Recovery Password | 12 |
| Chapter 5: Conclusion & Future Work | 13 |
| References | 14 |

Figure of Contents

| Title | Page No. |
|------------------------------|----------|
| Figure 2.1: Use case diagram | 2 |
| Figure 2.2: Sequence diagram | 3 |
| Figure 2.3: UML Diagram | 3 |

| | |
|---|----|
| Figure 3.1.2 Logical Design | 4 |
| Figure 3.1.1 Physical | 4 |
| Figure 4.3 Activity Diagram | 7 |
| Figure 4.4 Result from Testing | 8 |
| Figure 4.5 Home page | 8 |
| Figure 4.6 Students Information | 9 |
| Figure 4.7 Assign Course | 10 |
| Figure 4.8 Department wise Result views | 11 |
| Figure 4.9 Recovery Password | 12 |
| Figure 4.10 Teacher Salary | 12 |

Chapter1: Introduction

1.1 Introduction

The name of the system is “university management system”. As per the name it includes all the standard requirements for an academic purpose management system. This system handle all the information of the both students and teachers .It stores the students information with picture , the result of every student, the information of teachers, salary of teachers, the courses teacher wants to teach, all courses of different department can be stored into the system. It also allows its users to add, delete and update data from its database and also can search those data’s on the database. For storing the data’s into the database this system used the XAMPP MySQL database.

1.2 System requirements & Specification:

1.2.1 Minimum Hardware Configuration

- **Microsoft Windows XP Professional SP3/Vista SP1/Windows 7 Professional:**

- **Processor:**800MHz Intel Pentium III or equivalent

- **Memory:** 512 MB

- **Disk space:** 750 MB of free disk space ☐ **Ubuntu 9.10:**

- **Processor:**800MHz Intel Pentium III or equivalent

- **Memory:** 512 MB

- **Disk space:** 650 MB of free disk space

1.3 Recommended Hardware Configurations:

- **Microsoft Windows XP Professional SP3/Vista SP1/Windows 7 Professional:**

- **Processor:** Intel Core i5 or equivalent

- **Memory:** 2 GB (32-bit), 4 GB (64-bit) ☐ **Disk space:** 1.5 GB of free disk space ☐

- **Ubuntu 12.04:**

- **Processor:**Intel Core i5 or equivalent

- **Memory:** 2 GB (32-bit), 4 GB (64-bit)

- **Disk space:** 1.5 GB of free disk space

1.4 Software Requirements:

- XAMPP 32 bit should be installed.

- Netbeans with jdk 8

- Chrome browser to access the database.

Chapter 2: Use case Diagram

2.1 Use case diagram

Use case diagrams are a unit thought of for top level demand analysis of a system. thus once the wants of a system are unit analyzed the functionalities are unit captured in use cases. Thus { we can |we will| we are unit able to} say that uses cases are nothing however the system functionalities written in AN organized manner.

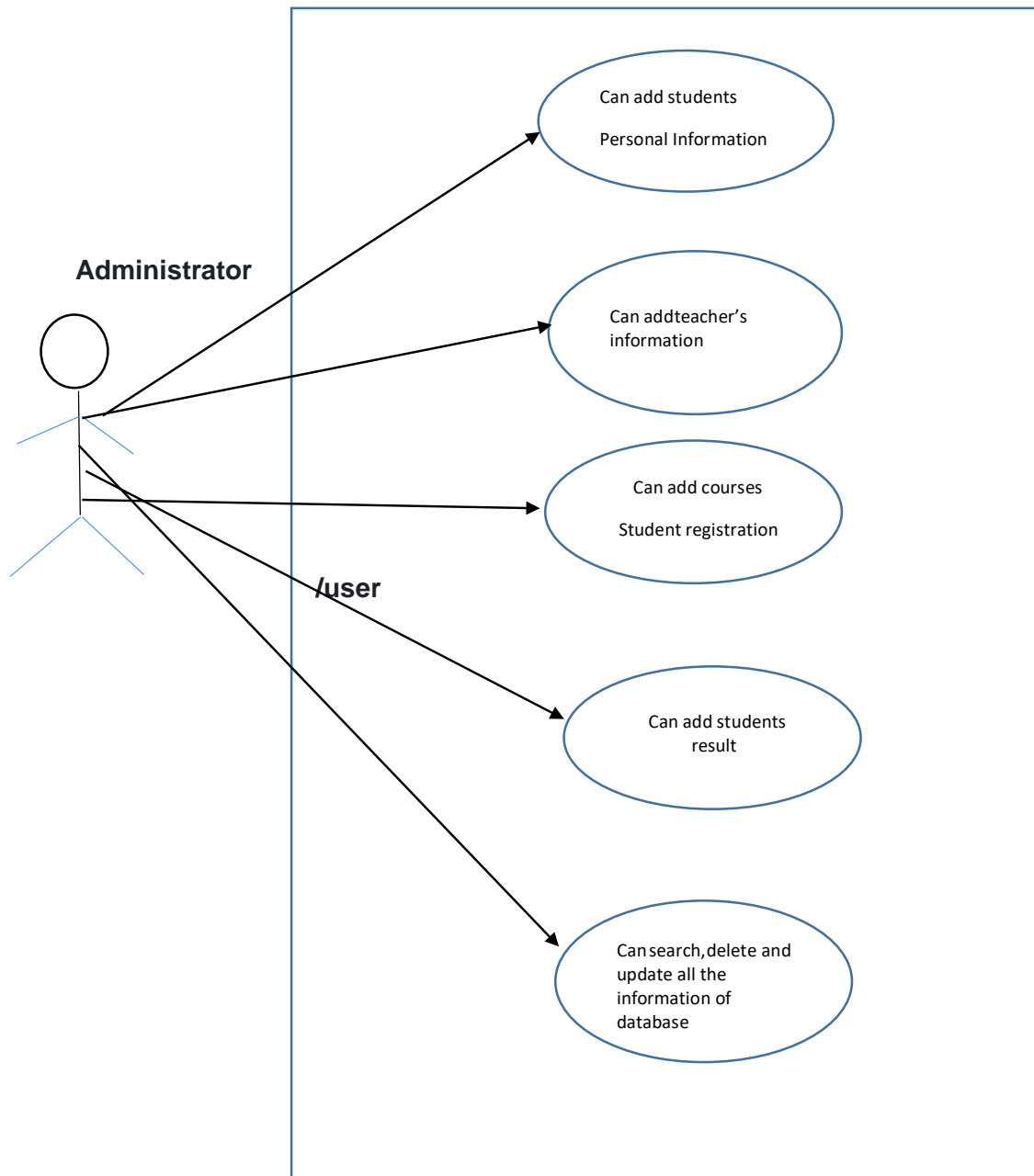


Figure 2.1 : Use case Diagram

2.2 Sequence Diagram:

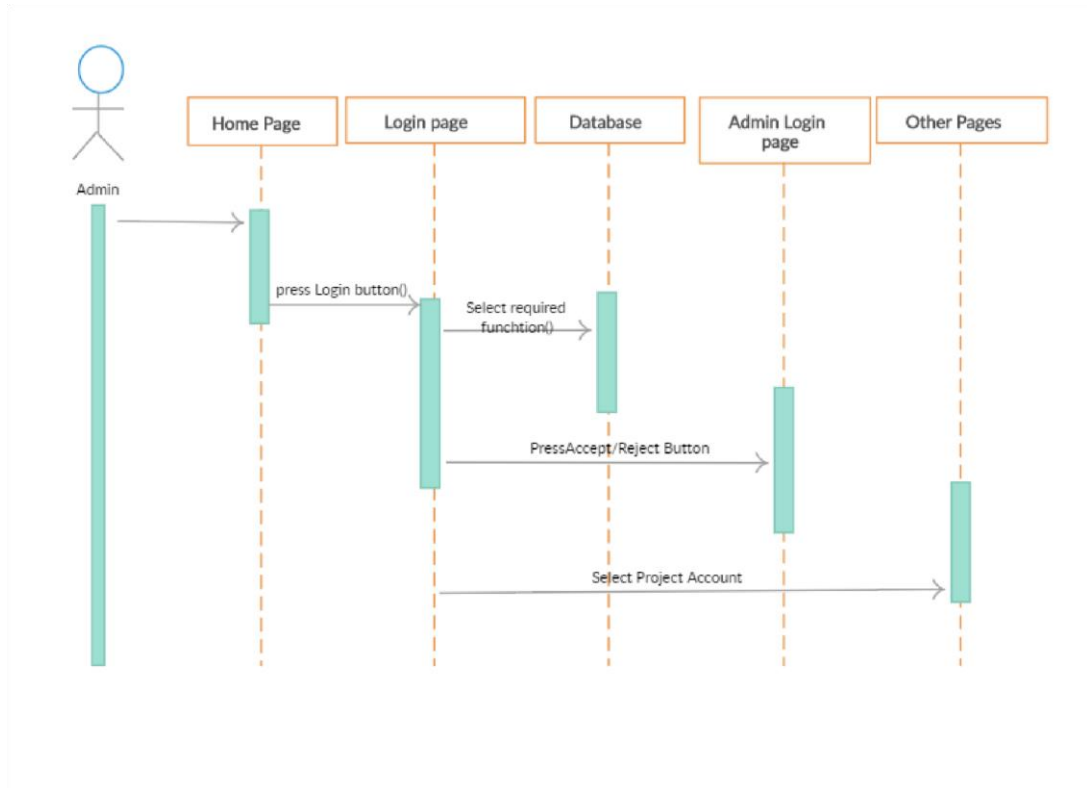


Figure 2.2 : Sequence Diagram

2.3 UML Diagram:

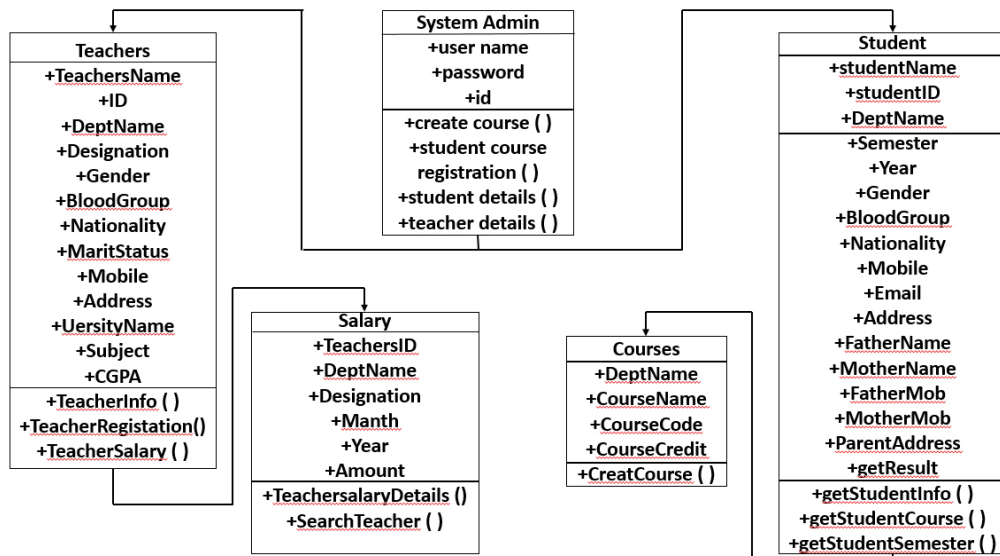


Figure 2.3 : UML Diagram

Chapter 3 : Design

3.1 Design

This project worked “University Management System” submitted by Being general-purpose means system can be used for all type of documents planning and creating your app using the Model View Control design.

3.1.1 Physical Design

3.1.2 Logical Design

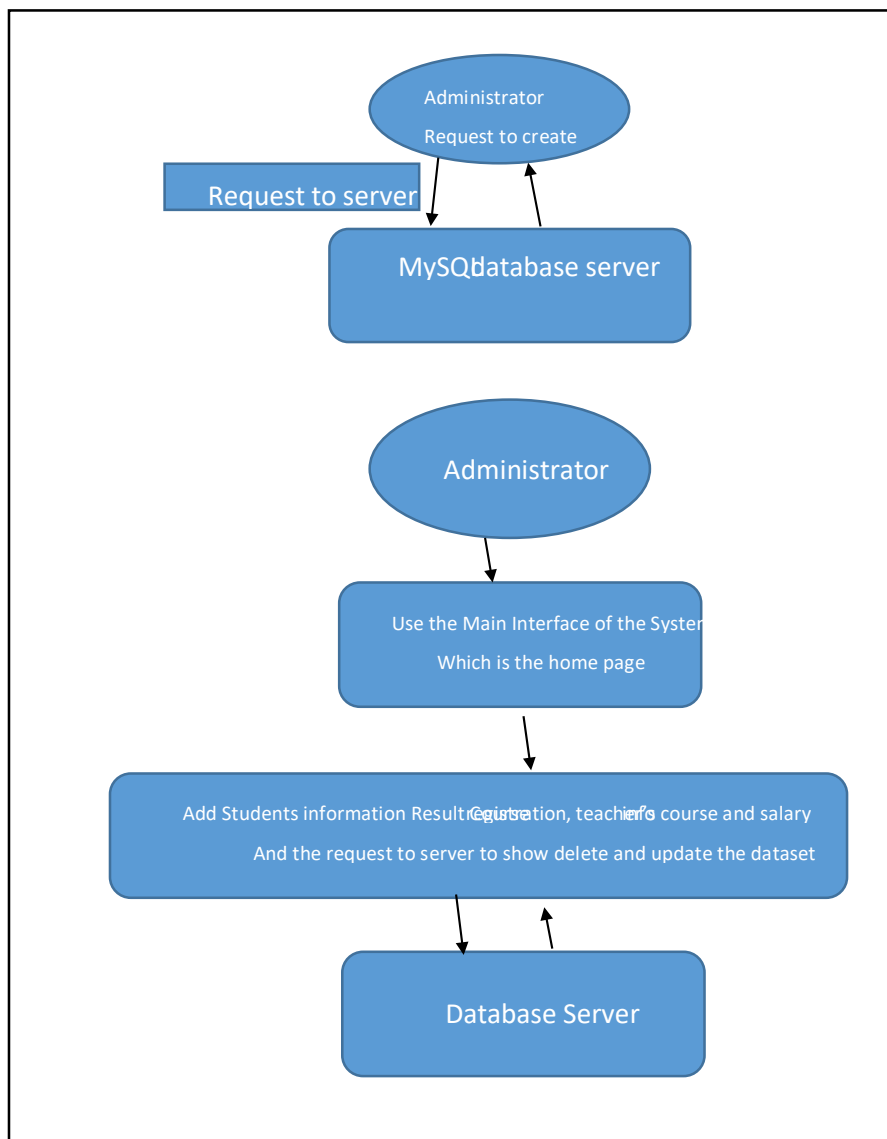


Figure 3.1.2 : Logical Design

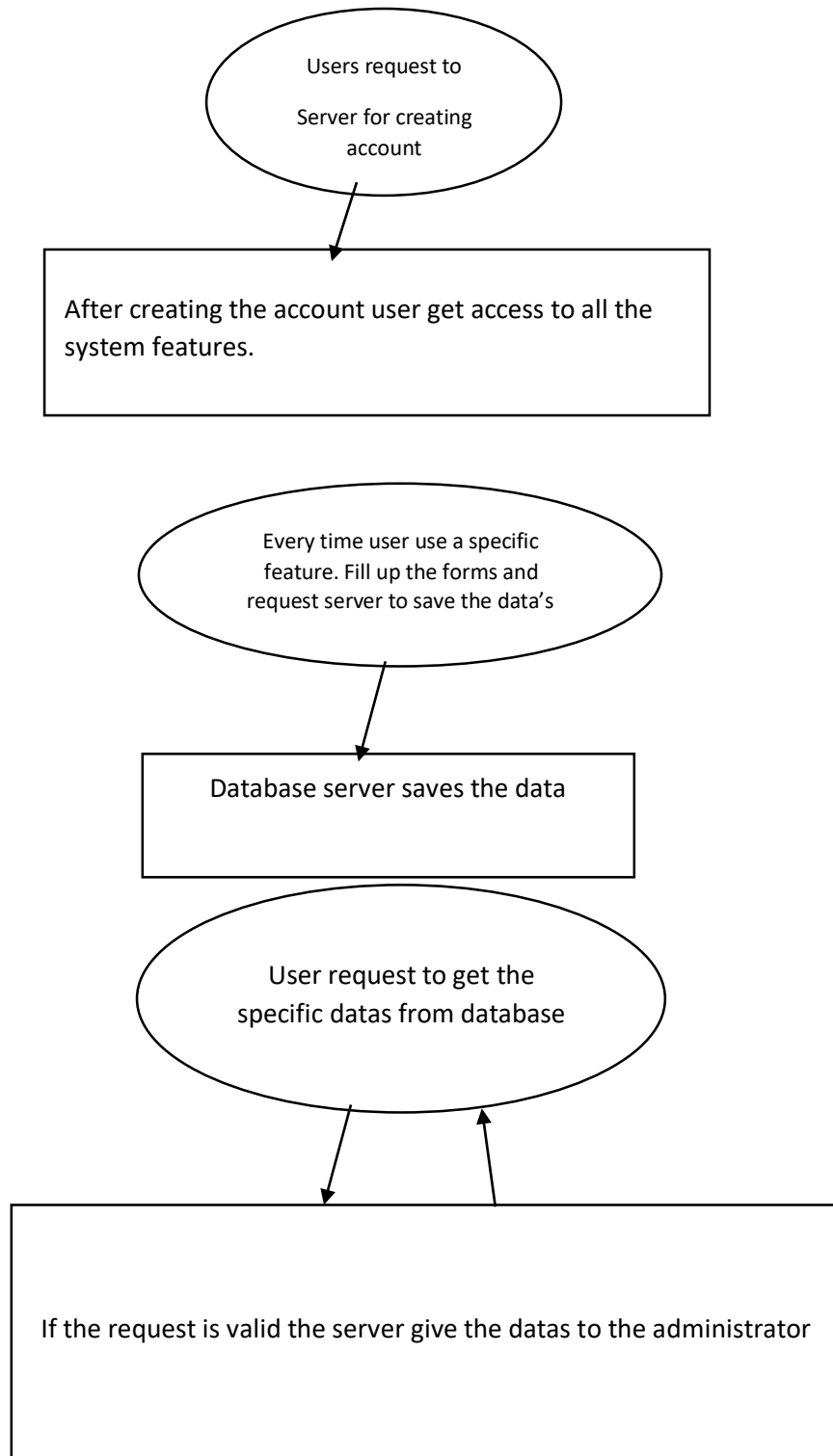


Figure 3.1.1: Logical Design

Chapter 4: Implementation

4.1 Implementation

The first task we did is to create the all the diagrams to create the system and then we started the design in netbeans using GUI drag and drop features. We used netbeans templates to design our system. And we started the coding part for each Graphical interface and elements.

- Tools We used in our system to design :
- Panel
- Button
- Check Box
- Text Area
- Table
- Radio Button
- Combo Box
- Text Field
- Password Field
- Label
- Menu bar
- Menu
- Menu Item
- Separator

And the we started connect our user input to the Database server. Created the database first and the all the tables and columns required for our system.

4.2 Login Details:

| | |
|----------|-------------|
| Username | Password |
| whitehat | whitehat404 |

4.3. Activity Diagram:

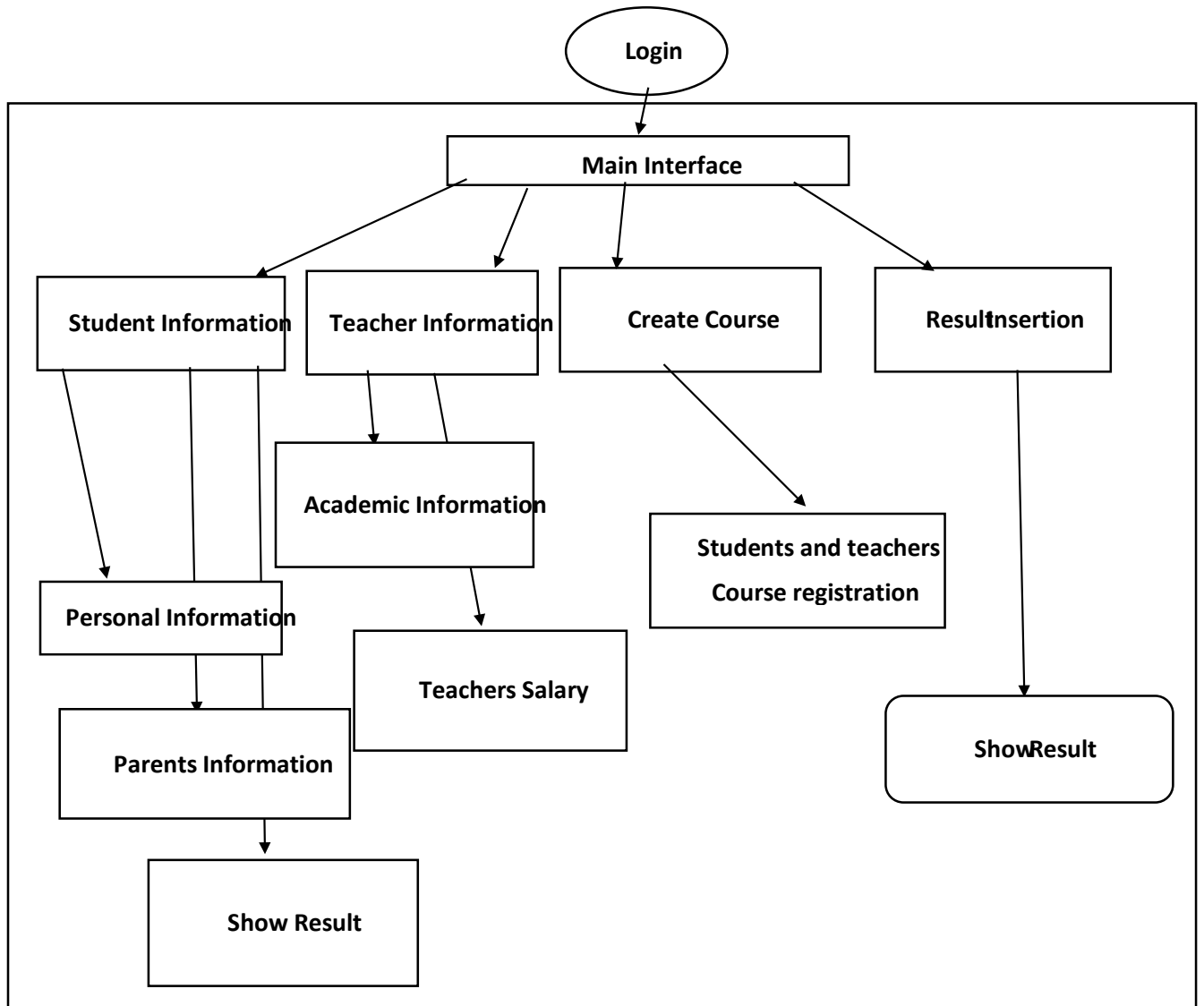
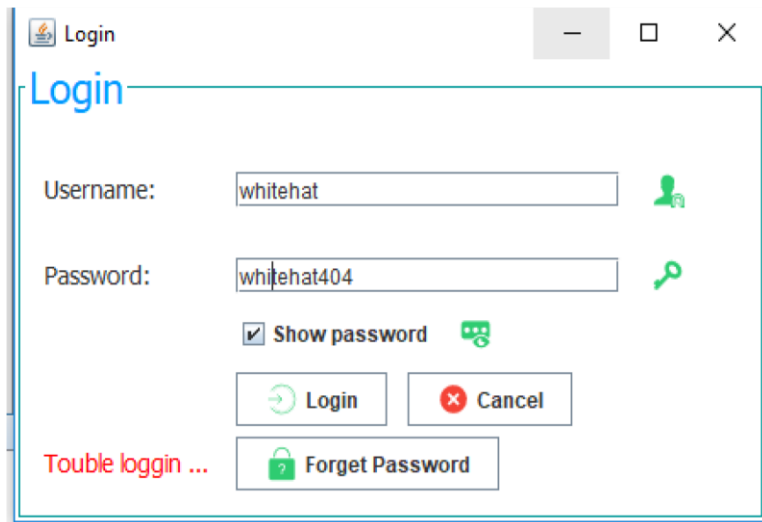


Figure 4.3 : Activity Diagram

4.4. Results from Testing:



Username: whitehat

Password: whitehat404

☒ Show password

Login Cancel

Touble login ... Forget Password

Figure 4.4 : Results from Testing

4.5 Home Page:

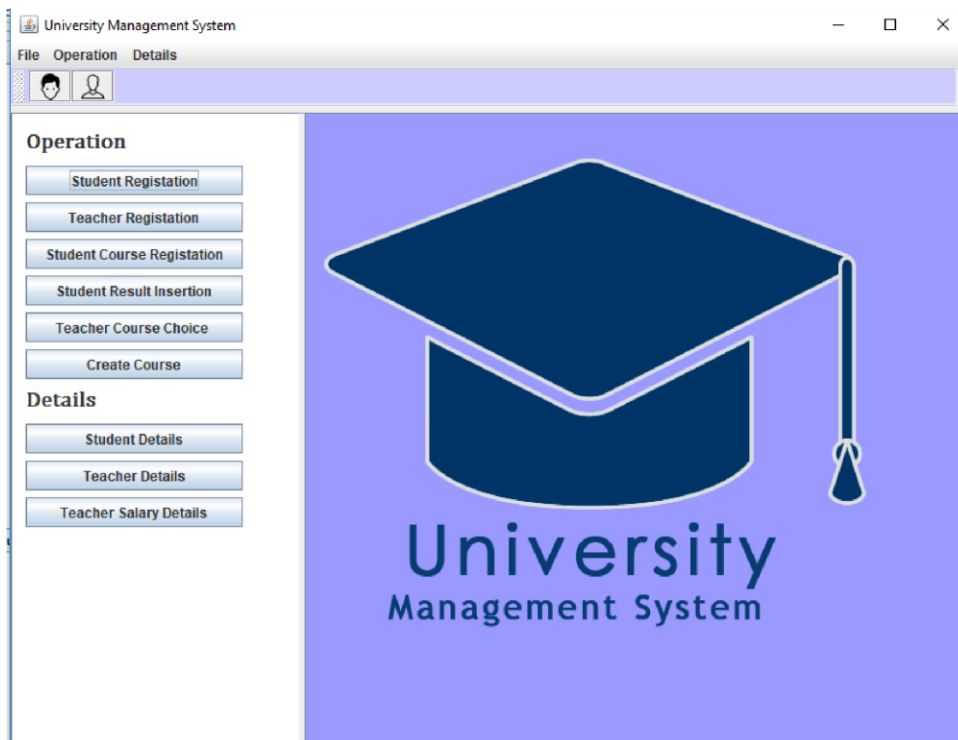


Figure 4.5 : Home Page

4.6 Student Information:

The screenshot displays the 'University Management System' interface. It features a form for entering student information, a table of student records, and a 'Result' button. A 'Message' dialog box indicates 'Save Successfully'.

University Management System

Select Student ID: 152-15-4521
Department: Computer Science and Engineering
Semester: FALL 2017
Student Name: Mehedi Ratul
Select Course Code: CSE312
Course Name: System Analysis & Design
Course Credit: 3

Save Delete Cancel

| STD_NAME | STD_ID | COURSE_ID | COURSE_NAME | DEPT_NAME | SEMESTER | YEAR |
|--------------|-------------|-----------|--------------------|-------------------|----------|------|
| Mehedi Ratul | 152-15-4521 | CSE312 | System Analysis... | Computer Scien... | FALL | 2017 |
| Samiul | 163-15-8467 | CSE312 | System Analysis... | Computer Scien... | FALL | 2017 |

Message: Save Successfully OK

Print

University Management System

Select Student id: 152-15-4521
Student Name: Mehedi Ratul
Department Name: Computer Science and Engineering
Semester: FALL 2017
Course Code: CSE312
Course Name: System Analysis & Design
Course Credit: 3
Enter Course CGPA: 3.5

Save Delete Clear Cancel

Result

Message: Save Successfully OK

| Std_id | Course_id | dept_name | semester | year | cgpa | credit |
|-------------|-----------|--------------------------|----------|------|------|--------|
| 163-15-8467 | CSE312 | Computer Science and ... | FALL | 2017 | 3.0 | 3 |
| 152-15-4521 | CSE312 | Computer Science and ... | FALL | 2017 | 3.5 | 3 |

Print

Figure 4.6 : Student Information

4.7 Assign Course:

University Management System

Select Student Id: 163-15-8467

Student Name: Samiul

Department Name: Computer Science and Engineering

Semester: FALL 2017

Course Code: CSE321

Course Name: Computer Architecture

Course Credit: 3

Enter Course CGPA:

Result

Message
Delete Successfully
OK

Save

Delete

Clear

Cancel

| Std_id | Course_id | dept_name | semester | year | cgpa | credit |
|-------------|-----------|--------------------------|----------|------|------|--------|
| 163-15-8467 | CSE312 | Computer Science and ... | FALL | 2017 | 3.0 | 3 |
| 152-15-4521 | CSE312 | Computer Science and ... | FALL | 2017 | 3.5 | 3 |

Print

University Management System

Enter Teacher ID: 5454

Department: Computer Science and Engineering

Semester: FALL 2017

Course Code: CSE321

Course Name: Computer Architecture

Save

Delete

Cancel


| COURSE_ID | COURSE_NAME | TEA_ID | TEA_NAME | semester | year | DEPT_NAME |
|-----------|---------------------|--------|----------|----------|------|--------------------|
| CSE321 | Computer Archite... | 5454 | dsfsfd | FALL | 2017 | Computer Scienc... |

Print


Figure 4.7 : Assign Course

10

4.8 Department wise Result views:

X

University Management System

Enter Student Id: 

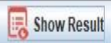

Personal Information

Gardian Information

Academic Information

Course Details

Academic Result

Select Semester:  

Student Id:

Student Name:


Semester:

Department:

Total Credit:

CGPA:

| Std_id | Course_id | dept_na... | semester | year | cgpa | credit |
|-------------|-----------|------------|----------|------|------|--------|
| 152-15-4... | CSE312 | Compute... | FALL | 2017 | 3.5 | 3 |



UGC Uniform Grading System

| Marks | Grade | Grade Point | Remarks |
|---------|-------|-------------|---------------|
| 80-100% | A + | 4.00 | Outstanding |
| 75-79% | A | 3.75 | Excellent |
| 70-74% | A- | 3.50 | Very Good |
| 65-69% | B+ | 3.25 | Good |
| 60-64% | B | 3.00 | Satisfactory |
| 55-59% | B- | 2.75 | Above Average |
| 50-54% | C+ | 2.50 | Average |
| 45-49% | C | 2.25 | Below Average |
| 40-44% | D | 2.00 | Pass |
| 00-39% | F | 0.00 | Fail |

Figure 4.8 : Department wise Result views

4.9 Recovery Password:

Forgot password

Username:

Name:

Your Security Question:

Answer:

Your Password:

Figure 4.9: Recovery Password

4.10 Teacher salary:

University Management System

Search Teacher | Enter Teacher Salary

Select Teacher Id: 5454
Teacher Name: dsfsfd
Department name: Computer Science and Engineering
Designation: Lecturer

| month | year | salary |
|-------|------|--------|
|-------|------|--------|

Figure 4.10: Teacher salary

Chapter 5: Conclusion and Future Work

5.1 Conclusion:

This was our first try to make this university management system therefore there are few lacings and there are much more features to add. So we will definitely try our best to improve this System to make more user friendly.

Things we will implement next

- Staffs and Employees
- Student and teachers attendance
- Costs of University
- And more

5.2 Future Work

I also want to modify my application for the Future Work .I hope this work will help me in my future work.

- The aim of this project is to manage each and every section. Such as every Student, Teacher and Staff.
- There will be a system for downloading Admission form For New Applicant.
- It will show every updated notice given by the university authorities.

REFERENCE

References

1. <https://msdn.microsoft.com/enus/library/f3st0d45.aspx>http://searchcrm.techtarget.com/sDefinition/0,,sid11_gci33312800.html accessed on (17/03/09)
2. <http://docs.asp.net/en/latest/dnx/projects.html>
3. Bergner, Terry; Steiny, Julia and Armstrong, Jane. (2007). Benefits of and Lessons Learned from Linking Teacher and Student Data. National Center for Educational Accountability, Data Quality Campaign. www.DataQualityCampaign.org
4. Berry, Barnett. (2007). Connecting Teacher and Student Data: Benefits, Challenges and Lessons Learned. Center for Teaching Quality. www.teachingquality.org
5. Borden, Victor M.H. (1995). Harnessing New Technologies for Student Tracking. In P.T. Ewell (Ed), Student Tracking: New Techniques, New Demands (New Directions in Institutional Research #87, pp.55-67. San Francisco: Jossey-Bass.
6. Cunningham, A. F., and Milam, J. (2005). Feasibility of a Student Unit Record System within the Integrated Postsecondary Education Data System (NCES 2005-160). U.S. Department of Education, National Center for Education Statistics, Washington, DC: U.S. Government Printing Office.
7. [https://msdn.microsoft.com/library/ez524kew\(v=vs.110\).aspx](https://msdn.microsoft.com/library/ez524kew(v=vs.110).aspx)
8. <http://www.tutorialspoint.com/asp.net/>
9. Pressman, Roger S., Software Engineering: A Practitioner's Approach. McGraw Hill, 2001.
10. <http://www.troyhunt.com/2013/10/10-ways-to-make-your-net-projects-play.html>
11. <http://docs.telerik.com/kendo-ui/aspnet-mvc/asp-net-mvc-4>
12. <https://msdn.microsoft.com/en-us/data/gg685467.aspx>
13. <http://www.codeproject.com/Articles/826571/Code-First-Approach-with-ASP-NETMVCFramework>
14. <http://www.codeproject.com/Tips/869986/CRUD-operation-with-Entity-Framework-Code-First>
15. [http://www.c-sharpcorner.com/UploadFile/abhikumarvatsa/code-first-approach in-entityframework/](http://www.c-sharpcorner.com/UploadFile/abhikumarvatsa/code-first-approach-in-entityframework/)
16. [https://en.wikipedia.org/wiki/C_Sharp_\(programming_language\)](https://en.wikipedia.org/wiki/C_Sharp_(programming_language))